Escape tendency and the mobility behavior of four alpine rodents do not change with altitude

Ilaria Melcore¹, Noemi Gargano¹, Zbyszek Boratyński², Jacopo Cerri³, Sandro Bertolino¹

- 1. Department of Life Sciences and Systems Biology, University of Turin, Via Accademia Albertina 13, 10123 Torino, Italy.
- 2. BIOPOLIS, CIBIO-InBIO Associate Laboratory, Research Center in Biodiversity and Genetic Resources, University of Porto, Porto, Portugal
- 3. Dipartimento di Scienze Della Vita e Dell'Ambiente, Università Degli Studi Di Cagliari, 09126 Cagliari, Italy.
- 4. Dipartimento di Medicina Veterinaria, Università degli Studi di Sassari, Via Vienna 2, 07100, Sassari, Italy. jcerri@uniss.it

Abstract Behavioural responses are particularly important to quantify species-specific habitat influences on natural selection. Mountains, with their wide range of habitats, can be regarded as a valuable context where the environmental conditions influence animal behaviour. We studied the inter-specific variation in the escape tendency and the mobility behaviour in four alpine rodents' species, a bank vole (Clethrionomys glareolus) and three Apodemus mice, to evaluate the level of boldness and its variation with elevation. Analyses with generalized linear models revealed that the two groups of rodents (Clethrionomys vs. Apodemus) differed in both these traits. During arena tests, the latency time to first jump, an index of escape behaviour, was approximately 42% lower in Apodemus than in C. glareolus, in which 46.2% of individuals did not jump during the whole experiment. Also, the mobility, measured as the distance travelled, was 55% lower in C. glareolus compared to Apodemus. However, the leave-one-out cross validation did not detect any effect of elevation, neither on the distance travelled, nor on the latency time to the first jump. The apparent absence of elevation influence on the behaviors here considered, could indicate the presence of a genetic basis that regulates their expression in such species. These results can be interpreted in the context of differential habitat use and microhabitat segregation due to interspecific competition. In fact, the differentiation of niches (spatial, trophic and temporal) between the two taxa may have led to differences in behavioural traits.

Warning

This is a *preprint*, not a peer-reviewed study. If you do not know what a preprint is, we encourage you to read more about this type of documents (https://en.wikipedia.org/wiki/Preprint), before evaluating and citing the study.

Introduction

Mammals exhibit behavioural responses to limiting factors, such as anthropogenic activities ^[1], or food resources ^[2], which may be important for understanding species adaptation, particularly in the context of environmental changes ^{[3][4][5]}. The first response by animals to a changing environment is predominantly through modification of their behaviour ^[6]. Foraging behaviour, predator avoidance, dispersal, migration, and reproduction are all factors directly affected by the environment ^[7], which in turn influences population dynamics, species interactions and community structure ^{[4][8]}.

Mountains, characterized by pronounced habitat variability over small geographic distances, represent a valuable context in which environmental conditions may influence animal behaviour. As altitude increases primary productivity usually decreases, as well as temperature, duration of vegetative period and biomass, and plant phenology is delayed ^[9]. Consequently, at high elevations energetic resources are reduced and spatially and temporally scattered, and the structure and diversity of vegetation decrease ^{[10][11][12]}. Such habitat conditions can enforce behavioural responses on animals ^[13], by imposing levels of foraging and exposure to predators during animals' daily activities ^[14].

The so-called "bold-shy" continuum, which represent the degree of risk-prone behaviour ^{[15][16][17]}, has been found to have an adaptive value in face of rapidly changing environmental conditions (e.g., rodents)^[18]. Bold behaviors are associated with animals having a high level of general mobility, being more exploratory and risk-taking ^[19], and exhibiting greater aggression ^[20]. In contrast, shy behaviors are associated with animals with a high level of neophobia (avoidance of new object and experiences), with comparatively lower levels of activity and general mobility, and with low risk-taking ^{[21][22][23]}.

Rodents, with their early reproductive age ^[24], high reproductive rates ^[25] and usually fast life histories ^[26], are suitable models for studying environmental effects on behaviors. These characteristics make rodents particularly responsive to selective pressures on fitness-related behavioural traits ^[18], at fine spatial ^[27] or across short temporal scales ^[28].

To evaluate whether the altitudinal distribution of the species determines their behavioural characteristics, here we analyzed two behaviors, escape tendency and mobility, in four sympatric rodents co-occurring in the Western Italian Alps across the elevation gradient (400 to 1,800 m a.s.l.): the bank vole *Clethrionomys glareolus*^[29] and three *Apodemus* mice (the yellow-necked mouse *A. flavicollis* Melchior, 1834, the wood mouse *A. sylvaticus* Linnaeus, 1758, and the alpine field mouse *A. alpicola* Heinrich, 1952; Fig.1). We predicted that elevation would have a non-neutral effect on the frequency of boldness-related traits in different species. In fact, we expected (H₁) that at high altitudes, where food resources can often become rarer and patchier, we would observe an increase in mobility which could be advantaged in such conditions ^[12]. We also predicted that (H₂) species distributed in different habitat type, such as *C. glareolus*, which are adapted to diverse and variable environmental conditions ^{[30][31][32]}, would have shown high inter-specific variability in the level of boldness. In fact, these adaptations would allow them to respond more quickly to variable and changing environments ^[33]. Finally, we predicted a sex-dependent effect on boldness, as previously found for *A. flavicollis* ^[34], where males are more exploratory than females given their greater reproductive potential (H₃).

Materials and methods

Study area and animal manipulation

The study area was located in the Piedmont region (North-western Italy), within the territory of the Gran Paradiso National Park and its surroundings. Twelve trapping sites were identified and distributed along an elevation gradient, from 400 to 1822 m a.s.l (Table A1). At each trapping site, a line of 30 live traps (Sherman traps, 229 x 89 x 76 mm in size), located every 10 m, was placed, and the elevation was registered (using a GPS Garmin Etrex 32x). Traps were set up in the field for one week and checked at dawn and dusk, being baited with apple, sunflower seeds, and peanut butter, and provided with cotton as bedding

Animals were captured between the 15th of April and the 15th of September 2020, during the breeding season of the target species. Trapping days were randomly alternated at high and low altitude sites to avoid the effect of delay in seasonality along the altitudinal gradient. Trapped animals were marked with fur-clipping, sexed and weighted. Adult individuals (excluding evidently pregnant or lactating females) of the trapped species (e.g., based on fur characteristics and body dimensions ^[35]) with a minimum body weight of 15 g for *Apodemus* spp. and 13 g for *C. glareolus*, were selected for the behavioural experiments to reduce potential effects of body growth and ontogeny on the expression of behavioural traits ^{[36][37]}. Captured animals were transported to the closest of the three available laboratories (located at 497 m, 972 m, and 1065 m a.s.l.; Table A1). Tissue ear samples were collected and used in genetic bar coding of the three *Apodemus* species discrimination.

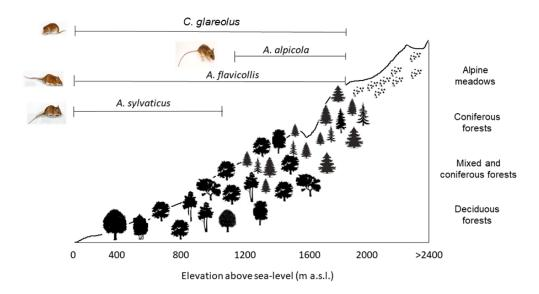


Figure 1: Distribution of deciduous, mixed and coniferous forests and study species (*Apodemus flavicollis, A. sylvaticus, A. alpicola* and *Clethrionomys glareolus*) across elevational gradient (400 to 1,822 m. a.s.l.) in Alps. Bars represent the altitudinal distribution where species were captured.

Animals were kept in captivity in individual cages with food and water at libitum for no more than 24 h and then released at their capture location. All experimental procedures were approved by the national bioethical committee (Ministry for health, protocol n. 618/2020-PR), ISPRA - Institute for environmental protection and research, (protocol n. 13486 del 23/3/2020) and trapping and handling of animals were authorized by the Gran Paradiso National Park (protocol n. 0003037/2020 del 18/08/2020).

Behavioural trials

To estimate the level of boldness in different species we measured the escape behaviour and the mobility of animals in arena test [^{38]}. The novel environment presented by the arena test provides a standardized procedure for comparing similar behaviour among species and populations [^{39]}. Experiments were conducted during the active phase of the species daily activity cycles (around 10:30 pm). First, an animal was transferred from its cage into a bottom-less cylinder placed in the center of the arena, to accommodate it to for 1 min before the experiment started. The arena was made up with a wood box ($100 \times 100 \times 100$ cm), surrounded by four red light lamps to illuminate the arena without affecting the animal's behaviour (see Appendix A1 for description of the arena). After gently removing the cylinder, the animal was recorded for 600 seconds using a camera (Panasonic Lumix DMC-FT30EG-A) fixed above the arena. After the trial, the animal was recovered, placed into its cage and the arena cleaned with 75% alcohol ^[40]. Mobility and escape behaviour were assessed from animals tracks of recorded videos, using the software EthoVision XT 14.0 ^[41], measuring the total travelled distance in centimeters ^[42], and the latency to first jump in seconds, as an attempt to leave the arena by jumping over the edge of the walls ^[43]. Animals that travelled longer distances and showed a shorter latency time were considered bolder ^[44].

Statistical analyses

To evaluate the effect of elevation on behaviour, in two separate analyses for the escape behaviour and distance travelled, we used Bayesian generalized linear modelling. For the escape behaviour (latency time) as some animals had not moved during trials, we used a zero-altered Gamma distribution. Zero-altered (Hurdle) models, differently from zero-inflated models, quantify separately the probability that the response is zero or other non-zero value ^[45]. For the mobility (distance travelled) based on a preliminary analysis, we used a Gamma distribution with a log link function. Both analyses included elevation as continuous predictor, and sex and species as fixed factors. To test differential responses to elevation among species we tested the effect of elevation by species interactions. Model selection procedure was based on a stepwise backward approach and leave-one-out cross validation ^[46]. To improve model regularization, we adopted moderately informative prior distributions for regression slopes, with a normal distribution and mean of 0 and variance of 2 ^[47]. Parameter estimation was

based on Markov Chains Monte Carlo methods with 4 chains, 5,000 iterations and a burn-in of 2,000 iterations. We used the Gelman-Rubin statistics and graphical inspection of posterior distributions of model parameters to check for convergence. Finally, we explored model residuals to detect the non-linearity of covariates and used posterior predictive checks to test for the goodness of fit of our data to the model. To measure the inter-specific variability in the latency time and the distance travelled we calculated the coefficients of variation (CV) for each species using the "var ()" function in R (package "cmvnorm")^[48]. Statistical analyses were conducted in R ^[49] and STAN

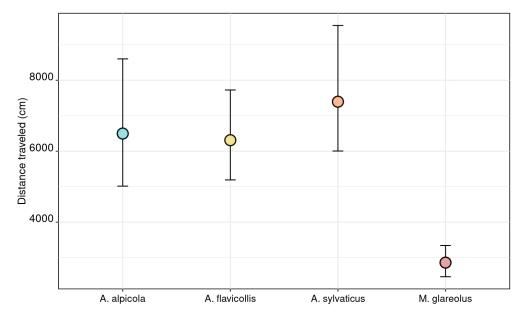


Figure 2: Conditional effect, showing interspecific differences in the distance travelled by individuals during the arena test.

Results

Behavioural experiments were conducted on 242 individuals (124 females and 118 males): 136 *Apode mus* spp. and 106 to *C. glareolus* (57 females and 49 males). After genotyping *Apodemus* spp. were determined as: 60 *A. flavicollis* (36 females and 24 males), 43 *A. sylvaticus* (10 females and 33 males) and 33 *A. alpicola* (21 females and 12 males). We found a negative correlation between latency time (before zero-transformation) and mobility (r = -0.53).

Leave-one-out cross validation did not detect any effect of elevation, neither on the distance travelled, nor on the latency time to the first jump. Moreover, it did not detect any difference in these two quantities, between the two sexes (Table 1). As for species-specific differences, *C. glareolus* travelled smaller distances (mean \pm SE= 2854.6 \pm 267.7 cm) than species from the genus *Apodemus*: *A. flavicollis* = 6258.3 \pm 390.9; *A. sylvaticus* = 6321 \pm 411.7; *A. alpicola* = 6441.9 \pm 423.6 cm (Fig. 2). Moreover, although individuals of *C. glareolus* did not have longer latency times than individuals from the genus *Apodemus*, model selection indicated that the zero-inflation parameter varied between species (Table 1). This was in line with the fact that 46.2% of *C. glareolus* did not jump during the experiment, while only about 11% of *Apodemus* did so (Fig. 3).

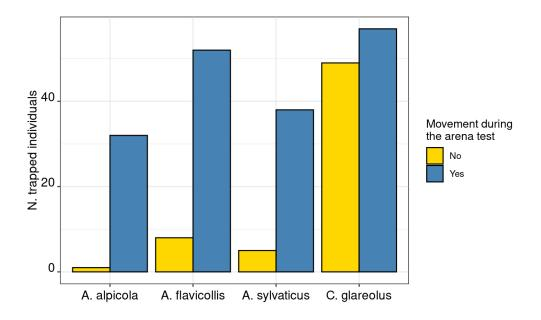
Finally, we found a significant difference between the species in the variance of the latency time, higher in *M. glareolus* (var \pm SD = 60811.92 \pm 246.6) and lower and almost similar for *A. flavicollis* (38371.82 \pm 195.9), *A. sylvaticus* (33843.48 \pm 183.9) and *A. alpicola* (20524.22 \pm 143.2; Fig. 4). For the distance travelled we did not find any significant difference between the species in the variance of the data (p = 0.35).

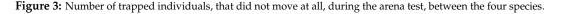
Discussion

In this study, through a full controlled experiment, we explored the link between the altitudinal distribution of four sympatric wild rodent species and their behavioural characteristics, to highlight the role of the Alpine environment and its peculiar elevational gradient in shaping rodents' communities.

We measured two target behaviors in bank voles and *Apodemus* mice and found significant differences between these two groups. Our assumption that animals travelling longer distances and showing shorter latency time were bolder ^{[44][52][53]}, was confirmed by the result where the latency to the first jump and the distance travelled were negatively correlated. We found evidence that different species can exhibit a specific behavioural type. For example, C. glareolus turned out to be a shy species, as it was more likely that animals did not jump at all when placed in a novel arena. In support of this finding, a study by Galsworthy et al. ^[54] highlighted the freezing behaviour of *C. glareolus* during manipulation and arena tests. The distance travelled by this species was much shorter than in *Apodemus* spp., confirming the limited mobility attitude and, therefore, perhaps shyness trait of *C. glareolus*. On the contrary, high level of boldness were previously described in *A. sylvaticus* [18], and in this study we confirmed that high mobility and rapid reaction to new environment, two manifestations of boldness, are also present in other *Apodemus* mice, such as *A. flavicollis* and *A. alpicola*.

Contrary to hypothesis H₃, no significant differences in the level of boldness were found between males and females, as instead reported in other studies ^{[34][55]}. In fact, in mammals risk-taking behaviors are often more beneficial for males than females. Males have relatively lower level of parental investment and must compete between each other for mating, thus potentially they can produce numerous offspring ^{[56][57]}. Females, on the other hand, face less intense competition for mating but are more limited in the number of potential offspring ^{[12][58]}. However, sex differences in risky behaviour appear highly species- and context- specific ^{[59][60][61]}. In rodents, behavioural tests on sex-related differences in risk taking and exploration brought mixed results ^{[57][62][63][64][65]}. This variation precludes broad empirical generalizations about the link between sex and risk taking. Clearly, a new predictive framework is needed for to explain and organize these differences.





We found a high variance of the escape behaviour (measured as latency time) in C. glareolus, confirming our hypothesis (H₂) that generalists species adapted to different microhabitat and to use different type of food resources, have a greater plasticity to adjust their behaviors, compared to other species, such as A. flavicollis, which are more specialists on diet (granivorous) and tend to perform well in a few habitat types, associated mostly with mature deciduous forests [19][66][67]. C. glareolus can be found in a wide range of habitats, such as deciduous, mixed and coniferous forests, and especially in summer season due to lack of resources, occasionally it can also be found in open or rocky areas, as long as there is shrub cover, actively avoiding food competition with the more aggressive Apodemus mice ^{[32][68]}. On the contrary, *Apodemus* spp. are more habitat selective. Although occasionally found in coniferous forests, A. flavicollis is a species related mostly to mature broad-leaved and mixed forests. It is mainly associated with forest edges $^{[32]}$, where it lives in sympathy with A. sylvaticus $^{[69]}$ sharing the same ecological niches. At high altitude, A. alpicola prefers green alder Alnus viridis shrubs and open environments characterized by herbaceous patches, rocky debris and low woody vegetation. In all these habitat Apodemus spp. lives in sympatry with C. glareolus, leading to a differential use of the microhabitats by these rodents ^[32]. This segregation is predicted to reduce interspecific competition, especially in favor of *C. glareolus* to avoid the more aggressive and bigger *Apodemus* spp. ^[70]. This

differentiation of the spatial, trophic and temporal niche between the two taxa may have led to differences in behavioural traits ^[71].

Contrary to our prior expectation, elevation did not affect the latency time, nor the distance travelled by the four species (H₁). Species-specific behaviors are almost always influenced by social interactions and environmental conditions. The apparent absence of any influence of elevation on the behaviors here considered, could indicate a possible presence of a genetic up-regulation of behaviour expression in such species ^{[72][73][74]}. In fact, evidence suggests that about 50% of the variance in behavioural traits are explained by environmental factors ^[75] while phenotypic structure of behaviors closely resembles the underlying genetic architecture. The genetic basis of behavioural trait is complex: some genes influence a single trait while others influence multiple phenotypically distinct but covarying traits ^[76].

We are aware that considering only two behaviors to describe the degree of boldness in the analyses is a limitation of the study. Integrate the analysis of behaviors associated with the boldness continuum, such as latency to emerge from the trap ^[77] and response to manipulation ^[78], together with other behavioural traits, such as individuals' activity in a non-risky and a non-novel environment ^[16], could give greater support to the hypotheses presented here. Moreover, the recent advent of micro-sized GPS loggers ^[79], could allow to collect movement data, and to integrate differences in movement patterns with outcomes of behavioural experiments, obtaining more complex metrics of animal behaviour.

A comprehension of the behavioural adaptation could become even more critical considering climate change scenarios where the increasing temperatures, especially at high altitudes, are expected to cause species range shift and new species interactions ^[80]. Integrative studies on the genetic and physiological mechanisms underlying species behaviour, their selective benefits and microhabitat use will help to clarify how rodents have adapted to their environments. This will shed light on the adaptation of mountain species to this peculiar and extreme habitat.

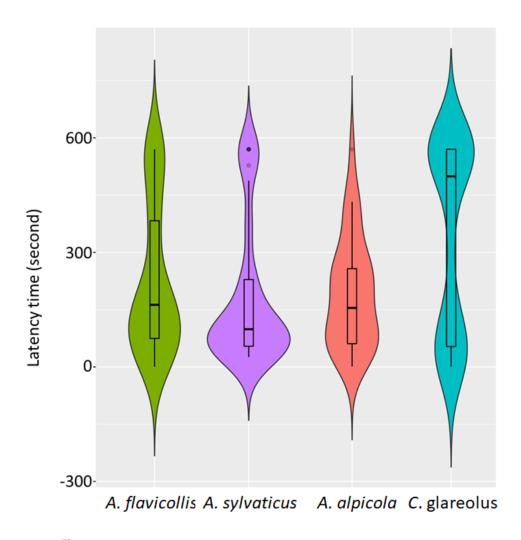


Figure 4: Violin boxplot of the variance coefficient of the latency time in the four species.

Table1. Overview of model selection, for the distance travelled and latency times, through Bayesian leave-one-out cross validation. The table represents model formula and the expected log-pointwise predictive density (ELPD, the closer to zero the better). For latency times, zero values correspond to odds ratio of the Hurdle gamma, representing the probability that values were zero. As the four species were treated as a factor variable with sum-to-zero contrasts, differences in the hu parameter are not directly interpretable from a table. But the model where zero-inflation varied by species was retained by cross validation. For a graphical interpretation, we encourage you to read Fig. 3, where the number of animals that did not jump was reported for each species. A null model is added for comparison for both measures.

Distance travelled	
Formula	ELPD \pm S.E.
Distance elevation + species + sex + (elevation X species)	2265.0 ± 13.6
Distance elevation + species + (elevation X species)	-2264.3 ± 13.7
Distance elevation + species	-2263.5 ± 12.9
Distance species	-2262.6 ± 12.6
Distance 1	-2287.7 ± 9.7
Latency times	
Formula	ELPD \pm S.E.
Non-zero valueselevation + species + sex + (elevation X species)Zero valueselevation + species	-1209.7 ± 38.6
Non-zero values elevation + species + sex + (elevation X species) I Zero values species	-1209.0 ± 38.7
Non-zero values elevation + species + sex + (elevation X species) Zero values 1	-1226.8 ± 37.0
Non-zero values elevation + species + (elevation X species) Zero values species	-1207.8 ± 38.6
Non-zero values elevation + species Zero values species	-1206.6 ± 38.5
Non-zero values species Zero values species	-1205.9 ± 38.5

Acknowledgements

We thank the Gran Paradiso National Park for logistic support, Annalisa Demitri for helping during fieldwork, Xabi Salgado Irazabal for providing technical support for EthoVision Software, and Alfredo Santovito for providing material and support for the genetic analysis. Financial support was provided by the local research fund 2020 and 2021 to Sandro Bertolino.

Data availability statement

The reproducible dataset and software code is available at: https://osf.io/ndmve/

Conflict of Interest

The authors declared no conflict of interest.

References

- Wong BBM, Candolin U (2015). Behavioural responses to changing environments. *Behavioral Ecology* 26, 665-73. https://doi.org/10.1093/beheco/aru183
- 2. Bayliss P, Choquenot D (2002). The numerical response: rate of increase and food limitation in herbivores and predators. *Philosophical Transactions of the Royal Society of London. Series B: Biological Sciences* 357, 1233-48. https://doi.org/10.1098/rstb.2002.1124
- Hager SB (2010). The Diversity of Behavior. Nature Education Knowledge 4, 66. https://www.nature.com/ scitable/knowledge/library/the-diversity-of-behavior-15129167/
- Candolin U, Wong BB (2012). Behavioural responses to a changing world: mechanisms and consequences, 1st edn. Oxford University Press, Oxford. https://doi.org/10.1093/acprof:osobl/9780199602568.001. 0001
- Sih A (2013). Understanding variation in behavioural responses to human-induced rapid environmental change: a conceptual overview. *Animal Behaviour* 85, 1077-88. https://doi.org/10.1016/j.anbehav.2013. 02.017
- Tuomainen U, Candolin U (2011). Behavioural responses to human-induced environmental change. *Biological Reviews* 86, 640-57. https://doi.org/10.1111/j.1469-185X.2010.00164.x
- 7. Tylianakis JM, *et al.* (2008). Global change and species interactions in terrestrial ecosystems. Ecology letters 11, 1351-63. https://doi.org/10.1111/j.1461-0248.2008.01250.x
- Gilman SE, et al. (2010). A framework for community interactions under climate change. Trends in Ecology & Evolution 25, 325-31. https://doi.org/10.1016/j.tree.2010.03.002
- Hille SM, Cooper CB (2015). Elevational trends in life histories: revising the pace-of-life framework. Biological Reviews 90, 204-13. https://doi.org/10.1111/brv.12106
- 10. Laiolo P, et al. (2004). Can forest management have season-dependent effects on bird diversity? Biodiversity & Conservation 13, 1925-41. https://doi.org/10.1023/B:BIOC.0000035874.22210.8d
- 11. Nagy L, Grabherr G (2009). The Biology of Alpine Habitats, 1st edn. Oxford University Press, New York. https://global.oup.com/academic/product/the-biology-of-alpine-habitats-9780198567042? cc=de&lang=en&
- 12. Hürlimann ML, Martin JGA, Bize P (2019). Evidence of phenotypic correlation between exploration activity and resting metabolic rate among populations across an elevation gradient in a small rodent species. *Behavioral Ecology and Sociobiology* 73, 1-10. https://doi.org/10.1007/s00265-019-2740-6
- 13. Abramsky Z, *et al.* (1992). Predator-prey relationships: rodent-snail interactions in the Central Negev Desert of Israel. *Oikos* 65, 128-33 https://doi.org/10.2307/3544895
- 14. Delarue EMP, *et al.* (2005). Habitat complexity, environmental change and personality: A tropical perspective. *Behavioural Processes* 120, 101-10. https://doi.org/10.1016/j.beproc.2015.09.006
- 15. Ioannou CC, *et al.* (2008). Ecological consequences of the bold-shy continuum: the effect of predator boldness on prey risk. *Oecologia* 157, 177-82. https://doi.org/10.1007/s00442-008-1058-2
- Réale D, et al. (2007). Integrating animal temperament within ecology and evolution. *Biological reviews* 82, 291-318. https://doi.org/10.1111/j.1469-185X.2007.00010.x
- 17. Zidar J, *et al.* (2017). A comparison of animal personality and coping styles in the red junglefowl. *Animal Behaviour* 130, 209-20. https://doi.org/10.1016/j.anbehav.2017.06.024
- 18. Dammhahn M, *et al.* (2020). Of city and village mice: behavioural adjustments of striped field mice to urban environments. *Scientific reports* 10, 13056. https://doi.org/10.1038/s41598-020-69998-6
- Sneddon LU (2003). The bold and the shy: individual differences in rainbow trout. *Journal of Fish Biology* 62, 971-5. https://doi.org/10.1046/j.1095-8649.2003.00084.x
- 20. Sih A, *et al.* (2004). Behavioral syndromes: an ecological and evolutionary overview. *Trends in Ecology & Evolution* 19, 372-8. https://doi.org/10.1016/j.tree.2004.04.009
- Wilson DS, et al. (1993). Shy-bold continuum in pumpkinseed sunfish (Lepomis gibbosus): An ecological study of a psychological trait. Journal of comparative psychology 107, 250-60. https://psycnet.apa.org/doi/ 10.1037/0735-7036.107.3.250
- 22. Koolhaas JM, *et al.* (1999). Coping styles in animals: Current status in behavior and stress-physiology. *Neuroscience & Biobehavioral Reviews* 23, 925-35.https://doi.org/10.1016/S0149-7634(99)00026-3
- Carere C, et al. (2005). Personalities in great tits, Parus major: stability and consistency. Animal Behaviour 70, 795-805.https://doi.org/10.1016/j.anbehav.2005.01.003
- 24. Wootton JT (1987). The effects of body mass, phylogeny, habitat, and trophic level on mammalian age at first reproduction. *Evolution* 41, 732-49.https://doi.org/10.1111/j.1558-5646.1987.tb05849.x
- 25. Butet A, Leroux AB (1993). Effect of prey on predator's breeding success. A 7- year study on common vole (*Microtus arvalis*) and Montagu's harrier (*Circus pygargus*) in a West France marsh. *Acta Oecologica* (Montrouge) 14, 857-65.http://pascal-francis.inist.fr/vibad/index.php?action=getRecordDetail&idt=4144861
- Dobson FS, Oli MK (2008). The life histories of orders of mammals: fast and slow breeding. *Current Science* 95, 862-5.https://www.jstor.org/stable/24103180
- 27. Smolka J, *et al.* (2012). Dung beetles use their dung ball as a mobile thermal refuge. *Current Biology* 22, 863-4. https://doi.org/10.1016/j.cub.2012.08.057

- Harris SE, Munshi-South J (2017). Signatures of positive selection and local adaptation to urbanization in white-footed mice (*Peromyscus leucopus*). *Molecular Ecology* 26, 6336-50. https://doi.org/10.1111/mec. 14369
- 29. Kryštufek B, *et al.* (2020). Back to the future: the proper name for red-backed voles is *Clethrionomys* Tilesius and not *Myodes* Pallas. *Mammalia* 84, 214-7. https://doi.org/10.1515/mammalia-2019-0067
- 30. Stenseth NC (1985). Geographic distribution of *Clethrionomys* species. *Annales Zoologici Fennici* 22, 215-9. https://www.jstor.org/stable/23734212
- Haapakoski M, Ylönen H (2010). Effects of fragmented breeding habitat and resource distribution on behavior and survival of the bank vole (*Myodes glareolus*). Population ecology 52, 427-35. https://doi.org/ 10.1007/s10144-010-0193-x
- 32. Hille SM, Mortelliti A (2010). Microhabitat partitioning of *Apodemus flavicollis* and *Myodes glareolus* in the sub-montane alps: a preliminary assessment. *Hystrix, the Italian Journal of Mammalogy* 21, 157-63. https://doi.org/10.4404/hystrix-21.2-4458
- 33. Ruperto EF, *et al.* (2023). Behavioral responses of two small-sized rodents, *Phyllotis vaccarum* and *Abrothrix andina*, to energy challenges of high-altitude habitats in the Andes Mountains. *Ethology* 129, 117-32.https://doi.org/10.1111/eth.13350
- Bednarz PA, Zwolak R (2022). Body mass and sex, but not breeding condition and season, influence open-field exploration in the yellow-necked mouse. *Ecology and Evolution* 12, e8771. https://doi.org/10. 1002/ece3.8771
- 35. Gurnell J, Flowerdew JR (2019). The Live trapping Small Mammals, 5th edn. The Mammal Society, London. https://www.nbbs.com/live-trapping-of-small-mammals-book
- Balčiauskienė L, et al. (2009a). Growth of the bank vole Myodes glareolus in the non-vegetative period in NE Lithuania. Estonian Journal of Ecology 58, 86-93.https://doi.org/10.3176/eco.2009.2.02
- 37. Balčiauskienė L, et al. (2009b). Demographic and morphometric parameters of the yellow-necked mouse (Apodemus flavicollis) in late autumn-early spring in Lithuania. Acta Biologica Universitatis Daugavpiliensis 9, 25-34.https://www.researchgate.net/publication/236331179_Demographic_and_morphometric_parameters_ of_the_yellow-necked_mouse_Apodemus_flavicollis_in_late_autumn-early_spring_in_Lithuania
- Šíchová K, *et al.* (2014). On personality, energy metabolism and mtDNA introgression in bank voles. Animal Behaviour 92, 229-37. https://doi.org/10.1016/j.anbehav.2014.04.011
- Réale D, Dingemanse, NJ (2012). Animal personality. In: John Wiley & Sons, Ltd. eLS, Chichester, UK, pp. 1–8. https://doi.org/10.1002/9780470015902.a0023570
- 40. Mazzamuto MV, *et al.* (2018). Rodents in the arena: a critical evaluation of methods measuring personality traits. *Ethology Ecology & Evolution* 31, 38-58. https://doi.org/10.1080/03949370.2018.1488768
- Noldus LP, et al. (2001). EthoVision: a versatile video tracking system for automation of behavioral experiments. Behavior Research Methods, Instruments, & Computers 33 398-414. https://doi.org/10.3758/ BF03195394
- 42. Henry BL, *et al.* (2010). Cross-species assessments of motor and exploratory behavior related to bipolar disorder. *Neuroscience & Biobehavioral Reviews* 34, 1296-1306.https://doi.org/10.3758/BF03195394
- 43. Marics I, *et al.* (2014). Acute heat-evoked temperature sensation is impaired but not abolished in mice lacking TRPV1 and TRPV3 channels. *PLoS One* 9, e99828.https://doi.org/10.1371/journal.pone.0099828
- Eccard JA, Herde A (2013). Seasonal variation in the behaviour of a short-lived rodent. BMC Ecology 13, 1-9.https://doi.org/10.1186/1472-6785-13-43
- 45. Zuur AF, et al. (2017). Beginner's guide to spatial, temporal, and spatial-temporal ecological data analysis with R-INLA, 1st edn. Highland Statistics Ltd, Newburgh, UK. https://www.highstat.com/Books/BGS/ SpatialTemp/Zuuretal2017_TOCOnline.pdf
- Vehtari A, et al. (2017). Practical Bayesian model evaluation using leave-one-out cross-validation and WAIC. Statistics and computing 27, 1413-32. https://doi.org/10.1007/s11222-016-9696-4
- 47. Lemoine NP (2019). Moving beyond noninformative priors: why and how to choose weakly informative priors in Bayesian analyses. *Oikos* 128, 912-8. https://doi.org/10.1111/oik.05985
- 48. Hankin RKS (2022). cmvnorm: The Complex Multivariate Gaussian Distribution. R package version 1.0-7. https://CRAN.R-project.org/package=cmvnorm
- 49. R Core Team. R (2023). R: A language and environment for statistical computing. https://www.r-project.org/
- 50. Carpenter B, et al. (2017). Stan: A probabilistic programming language. Journal of statistical software 76. https://doi.org/10.18637%2Fjss.v076.i01
- 51. Bürkner PC (2017). brms: An R package for Bayesian multilevel models using Stan. *Journal of statistical software* 80, 1-28. https://doi.org/10.18637%2Fjss.v076.i01
- Peignier M, et al. (2022). Exploring links between personality traits and their social and non-social environments in wild poison frogs. *Behavioral ecology and sociobiology* 76, 93. https://doi.org/10.1007/s00265-022-03202-9
- 53. Huntingford FA, *et al.* (2012). Why do some fish fight more than others? *Physiological and Biochemical Zoology* 85, 585-93. https://doi.org/10.1086/668204
- 54. Galsworthy MJ, *et al.* (2005). A comparison of wild-caught wood mice and bank voles in the Intellicage: assessing exploration, daily activity patterns and place learning paradigms. *Behavioural Brain Research* 157, 211-7. https://doi.org/10.1016/j.bbr.2004.06.021

- Chen CS, et al. (2021). Sex differences in learning from exploration. Elife 10, e69748. https://doi.org/10. 7554/eLife.69748
- 56. Davies NB, et al. (2012). An introduction to behavioural ecology, 4th edn. John Wiley & Sons, Hoboken, NJ. https://www.wiley.com/en-ie/An+Introduction+to+Behavioural+Ecology%2C+4th+Edition-p-9781405114165
- 57. Palanza P (2001). Animal models of anxiety and depression: How are females different? *Neuroscience & Biobehavioral Reviews* 25, 219-33. https://doi.org/10.1016/S0149-7634(01)00010-0
- 58. Lodewijckx E (1984). The influence of sex, sexual condition and age on the exploratory behaviour of wild wood mice (*Apodemus sylvaticus* L.). *Behavioural Processes* 9, 431-44. https://doi.org/10.1016/0376-6357(84)90028-7
- Blaszczyk MB (2017). Boldness towards novel objects predicts predator inspection in wild vervet monkeys. *Animal Behaviour* 123, 91-100. https://doi.org/10.1016/j.anbehav.2016.10.017
- Habig B, et al. (2017). Male risk-taking is related to number of mates in a polygynous bird. Behavioral Ecology 28, 541-8. https://doi.org/10.1093/beheco/arw187
- Krenhardt K, et al. (2021). Sex-dependent risk-taking behaviour towards different predatory stimuli in the collared flycatcher. *Behavioural Processes* 186, 104360. https://doi.org/10.1016/j.beproc.2021.104360
- 62. Gore-Langton JK, *et al.* (2021). The effects of age, sex, and handling on behavioral parameters in the multivariate concentric square field TM test. *Physiology & Behavior* 229, 113243. https://doi.org/10.1016/j.physbeh.2020.113243
- 63. Montiglio PO, *et al.* (2010). Individual variation in temporal activity patterns in open-field tests. *Animal Behaviour* 80, 905-12. https://doi.org/10.1016/j.anbehav.2010.08.014
- Orsini CA, et al. (2016). Sex differences in a rat model of risky decision making. Behavioral Neuroscience 130, 50-61. https://psycnet.apa.org/doi/10.1037/bne0000111
- 65. Vošlajerová Bímová B, *et al.* (2016). Female house mice do not differ in their exploratory behaviour from males. *Ethology* 122, 298-307. https://doi.org/10.1111/eth.12462
- 66. Boon AK, et al. (2008). Personality, habitat use, and their consequences for survival in North American red squirrels *Tamiasciurus hudsonicus*. Oikos 117, 1321-8. https://doi.org/10.1111/j.0030-1299.2008.16567.x
- 67. Gray SJ, *et al.* (2000). Structural complexity of territories: preference, use of space and defence in commensal house mice, *Mus domesticus*. *Animal Behaviour* 60, 765-72. https://doi.org/10.1006/anbe.2000.1527
- 68. Niethammer J, Krapp F (1978). Handbuch der Säugetiere Europas. Band 1. Rodentia I (Sciuridae, Castoridae, Gliridae, Muridae), 1st edn. Akademische Verlagsgesellschaft, Wiesbaden. https://www.zobodat.at/publikation_series.php?id=21310
- 69. Spagnesi M, De Marinis AM (2002). Mammiferi d'Italia. Quaderni di Conservazione della Natura 14, 312. https://www.mase.gov.it/sites/default/files/archivio/biblioteca/qcn_14.pdf
- Andrzejewski R, Olszewski J (1963). Social behaviour and interspecific relations in *Apodemus flavicollis* (Melchior, 1834) and Clethrionomys glareolus (Schreber, 1780). *Acta Theriologica* 7, 155-68. https://rcin. org.pl/ibs/dlibra/publication/24265?tab=1&language=en
- Probst R, Probst R (2023). High frequency of *Apodemus* mice boosts inverse activity pattern of bank voles, *Clethrionomys glareolus*, through non-aggressive intraguild competition. *Animals* 13, 981. https://doi.org/10.3390/ani13060981
- 72. Coppens CM, et al. (2010). Coping styles and behavioural flexibility: towards underlying mechanisms. Philosophical transactions of the Royal Society of London. Series B, Biological sciences 365, 4021-8. https://doi.org/10.1098/rstb.2010.0217
- Koolhaas JM, et al. (2010). Neuroendocrinology of coping styles: towards understanding the biology of individual variation. Frontiers in neuroendocrinology 31, 307-21. https://doi.org/10.1016/j.yfrne.2010. 04.001
- 74. Stamps J, Groothuis TGG (2010). The development of animal personality: relevance, concepts and perspectives. *Biological Reviews* 85, 301-25. https://doi.org/10.1111/j.1469-185X.2009.00103.x
- 75. Plomin R, *et al.* (1990). Behavior genetics and personality. In: Pervin LA, ed. Handbook of personality theory and research. Guilford Press, New York, pp. 225-43. https://www.routledge.com/Handbook-of-Personality-Fourth-Edition-Theory-and-Research/John-Robins/p/book/9781462550487
- 76. Livesley WJ, et al. (2003). Genetic basis of personality structure. In: Millon T, Lerner MJ, ed. Handbook of psychology. John Wiley & Sons, Hoboken, NJ, pp. 59-83. http://www.communicationcache.com/uploads/ 1/0/8/8/10887248/handbook_of_psychology_volume_5_personality_and_social_psychology_2003.pdf
- 77. Brehm AM, et al. (2019). Land-use change and the ecological consequences of personality in small mammals. Ecology Letters 22, 1387-95. https://doi.org/10.1111/ele.13324
- Brehm AM, Mortelliti A (2022). Small mammal personalities generate context dependence in the seed dispersal mutualism. *Proceedings of the National Academy of Sciences* 119, e2113870119. https://doi.org/10. 1073/pnas.2113870119
- 79. Wild TA, et al. (2022). Micro-sized open-source and low-cost GPS loggers below 1 g minimise the impact on animals while collecting thousands of fixes. PLoS ONE 17, e0267730. https://doi.org/10.1371/journal. pone.0267730
- 80. Walther GR, et al. (2002). Ecological responses to recent climate change. Nature 416, 389-95. https://doi.org/10.1038/416389a