- 1 Anticoagulant rodenticides are climbing the food chain to the top: a first proof of widespread
- 2 positivity in grey wolves (Canis lupus)

- 4 Carmela Musto^{1,†}, Jacopo Cerri ^{2,†}, Dario Capizzi³, Maria Cristina Fontana⁴, Silva Rubini⁴, Giuseppe
- 5 Merialdi⁴, Duccio Berzi⁵, Francesca Ciuti⁵, Annalisa Santi⁴, Arianna Rossi⁴, Filippo Barsi⁴, Luca
- 6 Gelmini⁴, Laura Fiorentini⁴, Giovanni Pupillo⁴, Camilla Torreggiani⁴, Alessandro Bianchi⁴,
- 7 Alessandra Gazzola⁴, Paola Prati⁴, Giovanni Sala⁴, Marco Apollonio², Mauro Delogu¹, Alberto
- 8 Biancardi⁴, Laura Uboldi⁴, Alessandro Moretti⁴, Chiara Garbarino⁴

9

- ¹Department of Veterinary Medical Sciences, University of Bologna, 40064 Bologna, Italy
- ²Department of Veterinary Medicine, University of Sassari, Via Vienna 2, 07100, Sassari, Italy
- ³Directorate for Environment, Latium Region, Via di Campo Romano 65, 00173 Rome, Italy
- ⁴Istituto Zooprofilattico della Lombardia e dell'Emilia-Romagna "B. Ubertini", 25124 Brescia, Italy
- 14 ⁵Centro per lo Studio e la Documentazione sul Lupo, 50033 Firenze, Italy

15

16 Corresponding authors: † C. Musto and J. Cerri contributed equally to this work.

17

- 18 Contacts:
- 19 Jacopo Cerri, PhD, Department of Veterinary Medicine, University of Sassari, Via Vienna 2,
- 20 07100, Sassari, Italy. Email: jcerri@uniss.it
- 21 Carmela Musto, PhD, Department of Veterinary Medical Sciences, University of Bologna, 40064
- 22 Bologna, Italy. Email: carmela.musto2@unibo.it

- Warning: This is a preprint, not a peer-reviewed study. If you do not know what a preprint is, we
- encourage you to read more about this type of documents (https://en.wikipedia.org/wiki/Preprint),
- 27 before evaluating and citing the study.

28 Abstract

- 29 Second-generation Anticoagulant Rodenticides (ARs) can be particularly critical for large
- 30 carnivores, due to their widespread use and time-delayed impacts on their populations. While many
- 31 studies explored the impacts of ARs on small and mesocarnivores, no study explored the extent to
- 32 which they could contaminate large carnivores in anthropized landscapes of Europe.
- We filled this gap by exploring spatiotemporal trends in grey wolf (*Canis lupus*) exposure to ARs in
- 34 central and northern Italy, by relying on a dataset of dead wolves (n = 186) tested with standardized
- 35 laboratory protocols. The determination of anticoagulants was carried out by means of a
- 36 semiquantitative LC-MS/MS method.
- Most wolves (n = 115/186, 61.8%) tested positive for ARs (1 compound, n = 36; 2 compounds, n = 36; 2 compou
- 38 47; 3 compounds, n = 16; 4 or more compounds, n = 16). Bromadiolone, Brodifacoum and
- 39 Difenacoum, were the most common compounds, with Brodifacoum/Bromadiolone the
- 40 combination of ARs that co-occurred the most (n = 61).
- 41 Both the probability to test positive for multiple ARs and the presence of Brodifacoum, and
- 42 Bromadiolone in the liver, systematically increased in wolves that were found at more anthropized
- 43 sites. Moreover, wolves became more likely to test positive for ARs through time, particularly after
- 44 2020.
- 45 Our results underline that rodent control, based on ARs baiting, increases the risks of unintentional
- 46 poisoning non-target wildlife. However, this risk does not only involve small and mesocarnivores,
- 47 but also large carnivores at the top of the food chain, such as wolves. Therefore, rodent control is
- 48 adding one further conservation threat for endangered large carnivores in anthropized landscapes of
- 49 Europe, whose severity could increase through time and be far higher than previously thought.
- Widespread monitoring schemes for ARs in European large carnivores should be devised as soon as
- 51 possible.

52

53 **Keywords**:

Anticoagulant rodenticides; food chain; Italian wolf; rodenticide baits; rodents; top predator

1.Introduction

55

56 The long-term conservation of large mammals in anthropized landscapes is often said to depend 57 upon a combination of legal protection, sustainable exploitation, the availability of suitable habitat 58 and trophic resources, human tolerance, and infrastructure development (Apollonio et al., 2017; Di 59 Marco et al., 2014; Di Minin et al., 2016; Kauffman et al., 2021; Wolf and Ripple, 2016). 60 Moreover, many studies highlighted the risk posed by infectious or parasitic diseases, often from a 61 One Health perspective (Cunningham et al., 2017). 62 However, exposure of large mammals to anthropogenic chemicals received proper attention only 63 over the last few years (https://www.ewg.org/interactive-maps/pfas in wildlife/map/). This despite 64 persistent, bioaccumulative and toxic (PBT) chemicals can enter the trophic chain and alter the 65 physiology, behaviour, health, and reproduction of mammals (Torquetti et al., 2021; Saaristo et al., 66 2018; Zala and Penn, 2014; Köhler and Triebskorn, 2013), sometimes with temporally delayed 67 dynamics which are detected only when it is too late to counteract their demographic impacts 68 (Desforges et al., 2018). The impact of PBTs can be particularly critical for large carnivores 69 (Rodríguez-Estival and Mateo, 2019), whose populations in many parts of the Global North, 70 although recovering (Ingeman et al., 2022), are still relatively limited and potentially susceptible to 71 strong shrinking. 72 Anticoagulant rodenticides (hereinafter ARs) are among the most problematic PBTs for predators, 73 due to the possibility of secondary exposure through direct predation of rodents or the consumption of dead ones (Wright et al., 2022; Fernanez-de-Simon et al., 2018, 2022; Elmeros et al., 2019; 74 75 López-Perea et al. 2018; Gedhun et al., 2015) given their long-term impact on the immune system 76 of mammals (Serieys et al., 2018). This is especially true for second-generation ARs which are 77 more effective against rodents than first-generation compounds and more persistent in the 78 environment. Although the European Union over the years has adopted regulations that have 79 progressively restricted the range and patterns of use of rodenticides, these normative changes failed 80 so far to reduce exposure in non-target mammal predators (Elmeros et al., 2018), also due to 81 different national laws and free trade between member states (Eisemann et al., 2018). 82 The grey wolf (Canis lupus) steadily expanded its distribution in Europe, over the last three 83 decades, due to environmental change and increased legal protection (Cimatti et al., 2021), with 84 previously disconnected populations becoming genetically connected for the first time after 85 centuries (Fabbri et al., 2014). Despite exposure to ARs might be occurring among wolves in 86 Europe, since *i*) rodents are part of the wolf diet (Newsome et al., 2016; Zlatanova et al., 2014) and 87 ii) wolves are expanding into areas where rodent control is a routine activity, no study explored

neither the occurrence and extent of this phenomenon, nor its spatio-temporal dynamics. This gap is

- 90 surprising because ARs have been recently found in meso and large carnivores living near to human
- 91 settlements, indicating that secondary exposure to these substances is not anymore restricted to
- 92 small and mesopredators specializing on rodents (Serieys et al., 2018, 2019; McMillin et al., 2018;
- 93 Rudd et al., 2018; Lestrade et al., 2021).
- 94 Here we want to fill this gap by exploring spatiotemporal trends in wolf exposure to ARs in central
- and northern Italy, by relying on a dataset of animals found dead between 2018 and 2022 and tested
- 96 with standardized laboratory protocols.

2.Methods

- 99 *2.1.Study area*
- 100 The study area encompasses the Emilia-Romagna and Lombardy regions, as well as the
- 101 northernmost portion of the Tuscany region (Fig. 1). This area is characterized by different
- ecosystems, from Mediterranean maguis on the coasts of Tuscany, to broad-leaved forests and sub-
- alpine grasslands in the Apennines, to alpine grasslands and glaciers in the Alps, to urbanized areas
- in the lowlands. The human population is estimated around 10.5 million people, across 46.039 km²,
- with a density of 269.4 \pm 167.6 inhabitants/km² (mean \pm standard deviation).
- 106 In the Tuscany region, approximately 107 110 packs of wolves were estimated between 2014 and
- 107 2016 (Apollonio et al., 2016), while in the Emilia-Romagna region, approximately 42 packs
- 108 occurred between 2000 and 2009 (Caniglia et al., 2014). These originated from two distinct sub-
- populations, that had subsequently merged, around 2013, as the species expanded its distribution
- 110 (Apollonio et al., 2013). In the Lombardy region, wolf expansion occurred mostly from the Western
- Alps (Marucco et al., 2022) and in the Po Plain, along the Ticino River (Dondina et al., 2020).
- 112 As wolves are territorial, and many individuals are forced to disperse and settle down into
- 113 unoccupied habitats, the species progressively colonized the whole study area, starting from the
- more undisturbed habitat patches to the more disturbed agricultural and peri-urban environments in
- 115 lowlands (Bassi et al., 2015; Zanni et al., 2023).
- 116 Moreover, the Emilia-Romagna and Tuscany regions host among the highest densities of wild
- ungulates in Europe (Apollonio et al., 2010). Available evidence indicates that in the study area,
- wolves rely mostly on wild ungulates, such as the roe deer (*Capreolus capreolus*) and the wild boar
- 119 (Sus scrofa) (Bassi et al., 2017, 2020; Ferretti et al., 2019; Mori et al., 2017; Milanesi et al., 2012;
- 120 Mattioli et al., 2011; Capitani et al., 2004), although they can also regularly include other preys,
- such as an invasive alien coypu (*Myocastor coypus*, Ferretti et al., 2019).
- 122 As elsewhere, in the study area rodent control is authorized according to provisions from the
- 123 Regulation n. 1062/2014 from the European Commission

124 (https://eur-lex.europa.eu/legal-content/EN/TXT/?uri=CELEX%3A32014R1062), which have been 125 translated into provisioning from the Ministry of Health (Cabella et al., 2015). In Italy, both first-126 (Chlorophacinone, Coumatetralyl) and second-generation ARs (Brodifacoum, generation 127 Bromadiolone, Difenacoum, Difethialone, Flocoumafen) have been authorized. In Table 1, the number of anticoagulant rodenticide formulations available on the market in Italy, based on active 128 129 ingredient is given. Rodent control primarily - and almost exclusively - target synanthropic species, 130 i.e., the house mouse (Mus musculus), the brown rat (Rattus norvegicus) and the black rat (Rattus 131 rattus), while more sporadic interventions are also made against voles in agriculture, although these 132 are now much less frequent than in the past (Capizzi & Santini, 2007). By being a non-selective 133 method, rodenticides are not allowed for the control of coypus. Rodent management is performed 134 mostly by pest control operators (hereinafter: PCO), which often include cleaning companies 135 contracted to also carry out rodent control. According to Regulation n. 1062/2014 from the European Commission, PCOs can purchase any active ingredient, with concentrations up to 50 ppm 136 137 of the active principle (Sinergitech, 2020). Noteworthy, the use of rodenticides is also allowed for 138 amateurs, but these can only purchase small packages with concentrations of the active principle 139 below 30 (https://www.izs.it/IZS/Engine/RAServeFile.php/f/pdf_normativa/Biocidippm 140 Rodenticidi/Biocidi_IZSTeramo.pdf). Rodent control interventions are carried out both at relatively 141 large spatial scales (e.g., house blocks, inhabited areas, large private factories) as well as in form of 142 localized interventions, such as those carried out in private houses or shops. However, rodent control interventions through rodenticides mainly target outdoor areas, since in several industrial 143 and commercial settings rodents are controlled mostly indoors through trapping. Unlike other 144 145 European countries (e.g., the United Kingdom), in Italy there are no restrictions to the use of the 146 most powerful active principles in rodent control operations carried out outdoors.

- 148 2.2.Data collection and laboratory analysis
- Our final sample of wolves included 186 individuals (Fig. 1), which had been collected between
- 2018 and 2022 by local authorities/people encharged and subjected to necropsy investigation by the
- 151 University of Bologna and the Experimental Zooprophylactic Institute of Lombardy and Emilia-
- Romagna. They were subjected to toxicological examinations and had the coordinates of their site
- 153 reported by local authorities. The age of the animal was estimated on the basis of dental
- development, body size and weight (Morner et al., 2005). Individuals had a quite balanced sex ratio
- 155 (53.6 % were males), and our sample included either young or adult wolves (1st year of age =
- 156 27.9%; 2^{nd} year of age = 34.6%, 3^{rd} year of age or higher = 37.7%).

157 The determination of anticoagulants (Coumafuryl, Warfarin, Coumatetralyl, Coumachlor, 158 Bromadiolone, Difenacoum, Brodifacoum, Flocoumafen, Difethialone) was carried out by means of 159 a LC-MS/MS method (Vandenbrouke et al., 2008; Fourel et al., 2017, Bertero et al., 2020). In detail 160 the sample (typically 40 g) was extracted by vigorous stirring with acetone (100 mL); after filtration 161 on paper, an aliquot (2 mL) was dried under gentle nitrogen flow at 40°C. The residue was 162 reconstituted with 2 mL of 2% ammonia solution in acetonitrile. Three defatting steps with nhexane (2 mL) followed. Finally, an aliquot (1 mL) was stripped to dryness and reconstituted with 163 0.4 mL of acetonitrile. A 1 ML volume was injected into an LC-MS/MS system (Agilent QQQ 164 6460, equipped with an Agilent 1290 Infinity II UPLC). Chromatographic column was Zorbax 165 Eclipse Plus C18 (2,1x50 mm, 1,8 mm). Column temperature was set at 40° C. Chromatographic 166 separation was performed through a linear gradient using as aqueous phase a 0,1% formic acid 167 168 solution and as organic phase 0,1% formic acid solution in acetonitrile. Flow rate was set at 0,4 169 mL/min. Run time was 11 min, with a post-time reconditioning of 2 min. Quantification was carried 170 out by the external standard method in MRM mode (ESI negative) acquiring two proper and typical 171 transitions, quantifier, and qualifier, for each analyte (Tab. S1). MS/MS parameters were set as follows: capillary 4000 V, gas temperature 300°C, gas flow 10 L min–1, nebulizer 35 psi, sheath 172 173 gas temperature 300°C, sheath gas flow 12 L/min. The limit of quantification (LOQ) was 1 $\mathring{\mathbb{N}}$ g /Kg for all analytes. A concentration found $\geq 1 \mathring{\mathbb{N}}$ g /Kg 174 did indicate a positive sample, while a concentration < 1 Mg /Kg denoted a negative sample. 175 Therefore, this method gives a result positive or negative for the presence of anticoagulants; in a 176 177 healthy animal, anticoagulants should not be present. Even if the concentration of anticoagulants 178 above the LOQ is evaluated by the method this data is not reported as a result because the meaning 179 of different levels of principles in wolves as for other non-targeted species for the baits is not clear 180 due to the lack of information. In particular, there is a lack of information about; species sensitivity, 181 consequences of sublethal effects, effects of different-level exposure to rodenticides, the relation 182 among residues of multiple ARs, their relative potency and combined effect at the level of the individual, quantitative estimates of mortality, identification of the occurrence of sublethal effects 183 184 and long-term ecological consequences and the effects of multiple low-level AR exposures (Rattner 185 et al., 2014), toxicokinetic aspects, absorption, distribution, excretion/elimination and especially all 186 factors affecting metabolism (such as; differences in breed, sex, age, physiological state or disease 187 states, nutritional states, individual genetic aspects, presence of enzyme inducers or inhibitors in the 188 diet and so on). 189 Regarding the evaluation of the analytical data, it is emphasized that the latter is only one part that

makes up the story of "each case" examined; the other components include not only lesions and the

- anatomopathological picture but also the anamnesis and recent symptoms. The latter data referring
- 192 to wild animal carcasses found in the territory are not available. Therefore, we are only able to
- 193 classify as poisoned animals those in which the toxicological examination was positive (presence of
- 194 anticoagulants) in association with an anatomopathological picture indicative of acquired
- 195 coagulation disorders.
- 196 In all other cases, only positivity on toxicological examination could be reported without the
- 197 characteristic alterations of coagulation caused by ARs, on subjects in good body condition. One
- 198 factor that can complicate the interpretation of the data is the state of preservation of the carcass,
- which when suboptimal, can alter the anatomopathological pictures and interfere with the finding of
- 200 the ARs.

- Taking into account all these considerations we put the data of quantitative level found in the livers
- in relation to the area of recovery of the carcasses with the purpose to see if there were higher levels
- of anticoagulants in different areas.
- 205 2.3.Statistical analyses
- We modelled how the effect of landscape characteristics, measured at the sites where wolves had
- 207 been found, affected i) their probability of testing positive to 1, 2, 3 or more ARs (among
- 208 Brodifacoum, Bromadiolone, Coumatetralyl, Difenacoum, Difethialone, Flocoumafen), ii) the
- 209 presence of Brodifacoum and Bromadiolone, the two most common ARs (see below), detected in
- 210 their livers.
- 211 Rodent control in the study area is associated with urban areas, farms, and animal husbandry. In
- 212 these environmental conditions, we expected wolves to be positive to a higher number of ARs, due
- 213 to the higher exposure to contaminated rodents, which would be scavenged or hunted. Moreover, as
- 214 exposure to ARs is expected to occur in these areas with a higher frequency than in natural habitats,
- 215 we expected wolves from anthropized areas to have a higher presence of ARs in their livers.
- 216 Environmental characteristics of the site where each wolf has been found were quantified by
- 217 aggregating important environmental attributes with Partitioning Around Medoids cluster analysis
- 218 (Kassambara, 2017). Rather than using only the presence of human infrastructures, we opted for
- 219 creating a composite index, reflecting both human presence and other important topographic and
- 220 land cover characteristics of the study area. These included *i*) the presence of human infrastructures,
- by using the Human Footprint Index (Venter et al., 2009) as a proxy, *ii*) the percentage of tree cover
- and iii) croplands at a 250 m scale, measured through the MODIS/Terra Vegetation Continuous
- Fields (https://lpdaac.usgs.gov/products/mod44bv006/), iv) the elevation, iv) the elevation of the elevation
- point and the vi) topographic position index, indicating if a certain point was on a mountain top or

- on the bottom of a valley (Wilson et al., 2007). Environmental variables were calculated as median
- values in a buffer with a radius of 6 km around the point. This size corresponded to an area of
- approx. 113 km², reflecting the most recent estimates for the home range of the species reported in
- 228 Italy (Mancinelli et al., 2018; Mattioli et al., 2018).
- 229 The silhouette method, the elbow method, and the gap statistic method supported the existence of
- 230 two different environmental conditions (**Fig. S1**). By overlaying them with a satellite imagery of the
- 231 study area, and by exploring the distribution of environmental characteristics in the two groups
- 232 (Fig. S2), we noticed that the first group corresponded to relatively undisturbed areas on hills and
- 233 mountains, with high levels of tree cover and terrain roughness, and low presence of human
- 234 infrastructures. On the other hand, the second group corresponded to lowland areas with a high
- presence of human infrastructures and croplands.
- We modelled the probability of testing positive to multiple ARs through a Bayesian ordered-logit
- 237 formulation (Bürkner and Vuorre, 2019). On the other hand, we used a zero-altered Gamma
- regression (Zuur et al., 2017) to model the presence of Brodifacoum and Bromadiolone detected in
- 239 the liver of tested wolves.
- 240 In our models, we also controlled for the sex and age class of each individual, two potentially
- 241 confounding variables that were measured as ordered variables with polynomial contrasts.
- Anthropization was deemed to be a potentially important predictor of positivity to ARs, as rodent
- 243 control in the study area is mostly concentrated around urban areas and in farms and animal
- 244 husbandry. Moreover, in anthropized landscapes, wolves could face a higher exposure to
- anticoagulants as their diet might rely more on rodents, due to the lack of their main prey such as
- 246 ungulates. Finally, young male wolves were assumed to be more at risk of exposure from ARs, as
- 247 this group is the most involved in dispersal (Ausband, 2022; Morales-González et al., 2021;
- 248 Caniglia et al., 2014), when individuals cannot rely on group hunting, thus shifting to smaller preys,
- 249 like rodents. We used bivariate thin-plates splines to measure the spatial correlation of observations
- and a cyclic cubic spline to measure cyclic variations, accounting for the temporal correlation of
- observations, in the temporal distribution of recoveries, between January 2018 and December 2022
- 252 (Wood, 2017). Exploratory analyses indicated that predictors did not have any association between
- 253 them, nor any spatial, or temporal pattern.
- 255 2.4.Comparison with other recovered wildlife
- 256 To have a more complete understanding of temporal trends in wildlife exposure, we compared our
- 257 findings about wolves, with positivity to ARs in other wildlife that has been recovered and tested
- 258 for these compounds in the Emilia-Romagna region. Contrary to wolves that have always been

259 tested for AR, in the case of these species, only those individuals that showed signs of acquired 260 coagulopathies on pathological examination were tested for AR. This dataset (n = 176), included 261 recoveries of multiple species, that could prey or consume dead individuals of rodents, which 262 occurred between 2018 and 2022, mostly red fox (*Vulpes vulpes*, n = 67), common buzzard (*Buteo* buteo, n = 23), Eurasian badger (Meles meles, n = 13), wild boar (Sus scrofa, n = 9), European 263 264 hedgehog (*Erinaceus europaeus*, n = 9), coypu (n = 7), house mouse and rats (n = 7), stone and pine marten (Martes sp., n = 4), and other diurnal (n = 15) and nocturnal (n = 8) raptors. Individuals 265 266 were subjected to the same laboratory analyses that were used for wolves, and we modelled the 267 temporal trends of positivity to Coumatetralyl, Brodifacoum, Bromadiolone, Difenacoum, 268 Difethialone and Flocoumafen. This dataset was used as a "control", to detect any temporal change 269 in the use of rodenticides, at least for part of the study area. A Bayesian Generalized Additive 270 model, with a cyclic cubic spline, and a Bernoulli distribution of the response, was used to model 271 temporal fluctuations in the probability that a recovered animal was positive to rodenticides.

Model selection for both wolves and recovered wildlife followed a stepwise approach, starting from a null model, and then evaluating the effect of each covariate on the predictive accuracy of candidate models, through leave-one-out cross-validation (Vehtari et al., 2017). Statistical analyses were carried out with the statistical software R (R Core Team, 2022) and with STAN (Carpenter et al., 2018), through the 'brms' package (Bürkner et al., 2017). A reproducible dataset and software code is available at the following link: https://osf.io/yqv4n/

278

279

3.Results

- Our findings indicate that most wolves (n = 115/186, 61.8%), analyzed between 2018 and 2022,
- tested positive for ARs (1 compound, n = 36; 2 compounds, n = 47; 3 compounds, n = 16; 4 or more
- compounds, n = 16). The most common compounds were Bromadiolone (n = 97), Brodifacoum (n = 97),
- = 93) and Difenacoum (n = 26, **Fig. S3**), which often occurred in the same individual (**Fig. S4**).
- Overall, Brodifacoum/Bromadiolone was the combination of ARs that co-occurred the most (n =
- 285 61), followed by a mix of Brodifacoum/Difenacoum (n = 20; **Tab. S2**).
- 286 Of the 115 wolves who tested positive for ARs, 19 presented an anatomopathological picture
- 287 attributable to acquired coagulopathies with evident coagulation alterations (i.e., macro, and
- 288 microscopic hemorrhages) while 96 died of other causes such as vehicle collision, gunshot,
- 289 intraspecific aggression, diseases, presenting laboratory positivity to AR, even if in the absence of
- 290 characteristic pathological lesions.
- 291 Leave-one-out cross-validation retained anthropization and the time when wolves were found as
- meaningful covariates. Wolves from more anthropized areas had a lower probability than wolves

- 293 from less anthropized areas of being negative to ARs or testing positive for a single compound, but
- they had a higher probability to test positive for 2, or more, ARs (Fig. 2). Moreover, wolves had a
- 295 higher chance of testing positive for ARs from late summer to late winter, and this probability
- became higher after 2020, particularly the probability of testing positive to 3, or more, ARs (**Fig. 3**).
- 297 Model selection indicated that wolves from more anthropized areas had also a higher concentration
- 298 of Brodifacoum in their liver (Fig. 4). However, the concentration of Bromadiolone was not
- 299 significantly higher.
- 300 As for other wildlife species, positivity to ARs was found to be particularly high for the red fox,
- 301 where 60 individuals out of 67 (89.6%) showed traces of rodenticides. Moreover, also 18 buzzards
- 302 out of 23 (78.3%) were positive. However, when considering the temporal distribution of positivity
- 303 to ARs, among all the various wildlife species, no clear trend emerged (Fig. S5).
- 304 The Bayesian ordered-logit GAM modelling the number of ARs, and zero altered Gamma GAM
- 305 modelling Brodifacoum and Bromadiolone presence in the liver of wolves and our Bernoulli GAM
- modelling presence/absence of ARs in recovered wildlife, converged, and showed a good fit to the
- data. No spatial correlation was detected, as the inclusion of coordinates with a thin-plate spline did
- 308 not improve model fitness. A complete overview of model selection is given in **Appendix S1**.

4.Discussion

309

310

- 311 The grey wolf is now widespread in Italy, with an estimated population of 2,945 3,608 individuals
- 312 (La Morgia et al., 2022), and a conservation status that changed from "Vulnerable" to "Near
- 313 Threatened" during the last decade (Rondinini et al., 2022). Nevertheless, our findings highlight a
- 314 concerning situation regarding the exposure of this species to both first and second-generation ARs.
- In our opinion our findings should raise a concern about *i*) our true understanding of wolf ecology
- in human-dominated landscapes, *ii*) the extent to which grey wolves in Italy, and more generally in
- 317 Europe, might be subjected to secondary exposure to ARs, altogether with the long-term
- 318 consequences of this phenomenon, *iii*) the lack of selectivity of rodent control through ARs and the
- 319 need to update regulations about their use.
- 321 *4.1.Understanding of wolf ecology in anthropized landscapes*
- 322 More than half wolves in our sample tested positive for one, or more, ARs, particularly after 2020.
- While we expected some individuals to show traces of rodenticides (Di Blasio et al., 2020), due to
- 324 the trophic flexibility of the species, a similar magnitude was largely unforeseen. Moreover, both
- 325 the number of ARs and the presence of Brodifacoum in the liver of wolves, increased in wolves that
- 326 had been found in anthropized environments.

327 In Europe wolves, although capable of exploiting many different preys, have traditionally been 328 regarded as relying on wild ungulates or livestock (Zlatanova et al., 2014). Our findings indicate 329 that rodents might be consumed regularly, and perhaps might also be an important food in certain seasons and environmental conditions, even where wild ungulates are abundant. Indeed, Ferretti et 330 al. (2019) reported invasive alien coypu as an important prey, whose importance can locally be 331 332 comparable to that of the roe deer. Although coypu cannot be controlled with ARs, it is a major pest in northern Italy (Cocchi and Bertolino, 2021), and it is likely subjected to illegal baiting with ARs. 333 334 Empirical evidence indicates that wolves in the Po Plain regularly feed on coypu (Myocastor 335 *coypu*), which may be somehow involved in the contamination with ARs. 336 Among wolves two categories of individuals could be more susceptible to contamination: the first is 337 lone nomadic individuals moving in unfamiliar landscapes ("floaters", sensu Fuller et al., 2003). 338 Floaters include different types of wolves, such as juveniles undergoing dispersal, adults that faced 339 pack disruption or old individuals that left their pack (Mancinelli et al., 2019). These have two 340 characteristics that could increase their exposure to ARs. First, by not being able to hunt large prey 341 in groups (MacNulty et al., 2012), floaters could have shifted to smaller prey, like coypus, or rats 342 (Rattus norvegicus, Rattus rattus). As floaters usually avoid contacts with resident packs, by 343 moving between territories, to minimize the risk of aggressions (Cassidy et al., 2017) this makes 344 them prone to move more around human settlements, or along anthropogenic landscape features 345 (Mancinelli et al., 2019). In our study area, where packs started their colonization from the most 346 undisturbed habitats (Bassi et al., 2015), floaters were forced to concentrate their movements in the 347 most anthropized areas, where they could have sustained themselves by scavenging or hunting 348 rodents. It is also plausible that this particular group of individuals could have further increased 349 their frequentation of anthropized areas during COVID-19 lockdowns, due to decreased human 350 disturbance. In turn, this would have increased their exposure to ARs and produced the marked 351 increase in positivity observed after 2020. The second categories of wolves potentially more prone 352 to contamination are those belonging to the packs that recently started to colonise plain areas with 353 high levels of human presence and limited access to natural prey: this process is growing in 354 importance in Italy where these last environments are more and more frequently hosting breeding 355 pairs that exploit the rich anthropogenic food sources (e.g., Tuscany see Zanni et al., 2023). In both 356 cases, wolves found themselves in environments where resource distribution was mainly 357 determined by human activities as consequence garbage, slaughter remains, limited barrier livestock 358 farms and small synanthropic mammals probably constitute the bulk of the food biomass available. 359 Thus, our study calls for a detailed assessment of wolf diet and movements in human-dominated 360 landscapes, and how individuals undergoing different life stages could change their diet. Since our data is based on the opportunistic collection of dead individuals, in the near future it would also be important to set up methods, such as scat analysis (Prat-Mairet et al., 2017), which would allow us to assess exposure to ARs homogeneously across a wolf population.

364

365

- 4.2. Selectivity of chemical control of rodents
- 366 By having detected for the first time a significant level of contamination from anticoagulants in 367 wolves, our study is a warning on on the penetration of anticoagulant rodenticides into the food 368 chain of terrestrial ecosystems in Europe. Indeed, finding high frequencies of contamination in a 369 species believed to prey mostly on ungulates raises serious concerns about the actual level of 370 bioaccumulation that rodent control can determine, even in those species which are not specialized 371 in rodents. The study reveals a relevant spatial spread, with significant temporal variations, in the 372 use of rodenticides across the study area, affecting even some of the most persistent active 373 ingredients.
- Worldwide, rodenticides are the most widely used technique for rodent control (Capizzi et al., 374 375 2014). Empirical evidence suggests that rodenticides are used without adequate awareness and as a 376 preventive measure, often resorting to so-called permanent baiting. Although permanent baiting is 377 explicitly banned in official EU documents, it still finds application in the daily practices of many 378 professionals and amateurs engaged in rodent control. There is a need to identify integrated 379 approaches to rodent control that can limit the use of rodenticides to only those situations where 380 they are truly needed, and which prioritize the use of trapping and environmental sanitation. 381 Moreover, even when rodenticides are needed, the use of compounds with lower persistence and 382 toxicity towards nontarget species should be preferred (e.g., cholecalciferol, Witmer, 2018).
- Finally, in regulating the use of these substances, environmental risk must be balanced with the social benefits of synanthropic rodent control (e.g., Van den Brink et al., 2018).

- 386 4.3. Exposure to ARs in expanding wolf populations and potential consequences for conservation
- 387 The potential widespread positivity to ARs calls for the rapid creation of a pan-European
- 388 surveillance network for toxic chemicals in recovering populations of large carnivores.
- 389 Our findings are not based on randomly sampled individuals, but rather on a convenience sample
- 390 that probably included more individuals from anthropized areas and/or undergoing nomadic
- 391 behaviour. Even if our level of exposure could hardly be taken as representative of the whole
- 392 population in the study area, it reasonably indicates that exposure to ARs can involve a considerable
- 393 number of individuals.

394 It is not easy to identify what causes and factors can explain these findings. The risk of ARs 395 accumulation in predators depends on both the frequency with which they are present in their prey, 396 as well as their concentration (Lopez Perea and Mateo, 2018). Confounding factors could include 397 the unauthorized use of rodenticides against coypu (Cocchi and Bertolino, 2021), or occasional 398 baiting against voles (Microtus sp.) in orchards, although the latter is not an activity that has seen a 399 recent increase in the territory. But the discrepancy is inevitable between exposure to ARs and the 400 finding of animals that died from other causes at a time subsequent to exposure even by many days, 401 leading to mismatched data, especially in the case of species that make very large movements 402 (Mancinelli et al., 2018; Mattioli et al., 2018) and very persistent active ingredients (Horak et al., 403 2018). 404 However, considering that both the number of ARs and the presence of Brodifacoum in the liver of 405 wolves increased with the level of anthropization at the sites where these had been found, the most 406 likely hypothesis is that an increased frequentation of peri-urban areas (Zanni et al., 2023) raised 407 wolf exposure to ARs through two different mechanisms. These included mostly the predation, or 408 scavenging, of contaminated rodents as well as perhaps the consumption of some poisonous baits, 409 made with ARs and targeting wolves (intentional poisoning). If wolf positivity to ARs had arisen 410 mostly from poisonous baits, we would have expected some spatial or temporal clustering, deriving 411 from the constraints that offenders would face to deploy baits (Faulkner et al., 2018). We did not 412 find any evidence for a similar clustering. On the other hand, both the red fox and diurnal raptors

Taken together, these two findings indicate that the high prevalence of ARs among recovered wolves derived mostly from the widespread use of these substances for pest management and the positivity found in the wolves object of this study, could be understood as accidental poisoning.

had widespread positivity to ARs across the Emilia-Romagna region, without any temporal trend.

Considered that rodent control is common in many other parts of Italy and Europe (Eisemann et al.,

419 carnivores (Wright et al., 2022; Fernanez-de-Simon et al., 2018, 2022; Elmeros et al., 2018, 2019;

2018), where it already affects raptors (Gomez et al., 2022; Nakayama et al., 2017), smaller

420 López-Perea et al. 2018; Gedhun et al., 2015) and domestic pets (Calzetta et al., 2018; Berny et al.,

421 2010) we believe that secondary exposure to ARs might be an overlooked phenomenon for

422 European wolf populations.

423 This could bear two consequences for wolves. The first one is toxicosis, which is suspected to be a

424 relevant source of mortality for urban coyotes (Canis latrans) in North America (Poessel et al.,

425 2015). This scenario might be realistic only for those wolves whose diet is largely based on rodents,

but it is hard to make predictions about its impacts, as we currently do not have threshold values for

427 ARs in the grey wolf.

413

418

428 On the other hand, there is evidence that ARs can amplify immune dysfunctions in carnivores, 429 increasing their impact on mortality. For example, Serieys et al. (2015) found that bobcats (*Lynx* 430 rufus), that had been exposed to ARs had a higher probability of having a severe level of mange. 431 Subsequent studies (Fraser et al., 2018; Serieys et al., 2018) showed that this was due to multiple 432 impacts of ARs on the immune system, including on gene expression, that compromised the 433 immune response of bobcats against mange. Moreover, ARs are suspected to affect pregnancies in 434 domestic dogs (Fitzgerald et al., 2017) and their impacts can also be exacerbated by simultaneous 435 exposure to multiple compounds (Serieys et al., 2015). 436 It should be noted that 83.8% of the positive wolves did not show an anatomopathological picture 437 indicative of coagulation disorders. This could lead one to think that many positive wolves had 438 sublethal concentrations which could have been a contributing cause of death. In facts, chronic 439 exposure to ARs would have compromised the hepatic metabolism, coagulation, and behavior of 440 wolves, undermining their capacity to react to dangerous situations (Fournier-Chambrillon et al., 441 2004). Moreover, poisoned individuals, due to behavioral alteration and the incapacity to effectively 442 hunt could approach anthropized landscapes more easily, remaining victims of car collisions or 443 direct persecution (Musto et al., 2021). This may be somewhat of a shortcoming in the sampling 444 strategy, but it is nonetheless something that is inevitably present in ecotoxicology studies based on 445 the analysis of animals found dead, not affecting the consistency of the findings (Schwartz et al., 446 2020). 447 Although we still need to understand the extent to which ARs can affect the immune response in the 448 grey wolf, their populations in Europe regularly experience infectious and parasitic diseases (Millán 449 et al., 2016; Kołodziej-Sobocińska et al., 2014) and sometimes have low genetic variability 450 (Hindrikson et al., 2016), two threats whose demographic impact could be magnified by sublethal 451 exposure to ARs. Although it is unlikely that ARs affected wolves living in undisturbed areas, 452 increased wolf mortality in anthropized landscapes could generate widespread and unpredictable 453 source-sink dynamics. These scenarios are particularly concerning, given the increasing pressure in 454 some areas of Europe for the lethal control of wolves, a practice whose long-term impact on wolf 455 populations is still uncertain (Lennox et al., 2018; Treves et al., 2016), and the difficulties in 456 monitoring wolf populations at a temporal and spatial resolution that would allow for adaptive

5. Conclusion

management (Merli et al 2023).

This study emphasizes the need for national and international coordination in the collection of carcasses of large carnivores in wild and anthropized ecosystems. This study also wants to

457

458

- 462 encourage researchers to integrate multiple sources of information about the presence and mortality
- 463 of wolves, and more generally large carnivores, in Italy and across Europe, (i) to answer relevant
- 464 questions about illegal killing and cryptic conflicts with human activities, which can seriously affect
- 465 the conservation status of their populations despite their increasing abundance; (ii) understand
- 466 environmental phenomena of bioaccumulation and disproportionate use of anticoagulants, with
- 467 repercussions on the entire food chain of terrestrial ecosystems.
- 468 Finally, our study underlines that animal and bait poisoning, a widespread practice in urban and
- 469 rural areas, is a public health concern (DiBlasio et al., 2020), in particular, because it is potentially
- 470 harmful to humans and the environment including non-targeted domestic and wild species. These
- 471 results underline that controlling rodents by anticoagulants baits includes risks of unintentional
- 472 poisoning of non-target animals both primary poisoning through ingestion of baits (intentional
- 473 poisoning) and secondary exposure consuming issues from animals which carry anticoagulants
- 474 (accidental poisoning) leading to a cumulative number of animals affected over time, in particular
- 475 those at the top of the food chain, as previously reported (Rattner et al., 2014; Fisher et al., 2019).
- 476 This work wants to give a contribution to the lack of formal estimates of a number of wolves
- 477 affected by anticoagulants including animals killed by these poisons and animals in which the
- 478 anticoagulants were present in the livers, but another primary cause of death was
- 479 seen/demonstrated.

481 CRediT authorship contribution statement

- 482 Carmela Musto, Jacopo Cerri, Dario Capizzi, Maria Cristina Fontana, Silva Rubini, Giuseppe
- 483 Merialdi, Duccio Berzi, Francesca Ciuti, Marco Apollonio, Mauro Delogu, Alberto Biancardi,
- 484 Chiara Garbarino: **Conceptualization**;
- 485 Carmela Musto, Jacopo Cerri, Maria Cristina Fontana, Silva Rubini, Annalisa Santi, Arianna Rossi,
- 486 Alessandro Bianchi, Alberto Biancardi, Chiara Garbarino: **Data curation**;
- 487 Carmela Musto, Maria Cristina Fontana, Giuseppe Merialdi, Filippo Barsi, Luca Gelmini, Laura
- 488 Fiorentini, Giovanni Pupillo, Camilla Torreggiani, Alessandro Bianchi, Alessandra Gazzola, Paola
- 489 Prati, Giovanni Sala, Mauro Delogu, Chiara Garbarino: **Investigation**;
- 490 Alberto Biancardi, Laura Uboldi, Alessandro Moretti: Laboratory Analysis;
- 491 Jacopo Cerri: Statistical analysis;
- 492 Carmela Musto, Jacopo Cerri, Dario Capizzi, Maria Cristina Fontana, Silva Rubini, Duccio Berzi,
- 493 Francesca Ciuti, Annalisa Santi, Arianna Rossi, Filippo Barsi, Luca Gelmini, Laura Fiorentini,
- 494 Giovanni Pupillo, Camilla Torreggiani, Alessandro Bianchi, Alessandra Gazzola, Paola Prati,
- 495 Giovanni Sala, Alberto Biancardi: **Writing review & editing**;

496	Giuseppe Merialdi, Marco Apollonio, Mauro Delogu, Chiara Garbarino: Supervision.
497	
498	Supplementary materials
499	Supplementary data associated with this article can be found in the online version at:
500	https://osf.io/yqv4n/
501	
502	Data availability
503	Data available via Open Science Framework Digital Repository: https://osf.io/yqv4n/
504	
505	Funding
506	The co-author Carmela Musto was partially supported by a research grant funded by the Vienna
507	Science and Technology Fund (WWTF) [10.47379/ESR20009].
508	
509	ACKNOWLEDGMENTS
510	We thank the Provincial Police, the Local Health Authority (ASL) and the Forest Police of each
511	province included in this study, the "Wild Animal Recovery Center" and the Canislupus Italia
512	Association for providing assistance in the recovery of wolf carcasses.
513	We also thank Ziad Mezher of the "Osservatorio Epidemiologico Veterinario - Regione Toscana"
514	for the collaboration in the first preliminary analyses.
515	
516	CONFLICT OF INTEREST
517	The authors declare that they have no competing interests.
518	
519	ETHICAL APPROVAL
520	Not applicable.
521	

- 523 References
- 524 Apollonio, M., Andersen, R., Putman, R. (Eds.), 2010. European ungulates and their management
- 525 in the 21st century. Cambridge University Press.
- 526 https://www.cambridge.org/gb/academic/subjects/life-sciences/natural-resource-management-
- 527 <u>agriculture-horticulture-and/european-ungulates-and-their-management-21st-century?</u>
- 528 format=HB&isbn=9780521760614
- 529
- 530 Apollonio, M., Bassi, E., Berzi, D., Bongi, P., Caniglia, R., Canu, A., Fabbri, E., Galaverni, M.,
- Luccarini, S., Mattioli, L., Merli, E., Morimando, F., Passilongo, D., Scandura, M., Viviani, V.,
- 532 2018. Esperienze di monitoraggio e conservazione del lupo in Toscana (2013 2016).
- 533 https://www.isprambiente.gov.it/files2018/eventi/verso-piano-monitoraggio-lupo/
- 534 APOLLONIOROMADICEMBRE2018DEFINITIVA.pdf
- 535
- 536 Apollonio, M., Belkin, V. V., Borkowski, J., Borodin, O. I., Borowik, T., Cagnacci, F., ..., Yanuta,
- 537 G., 2017. Challenges and science-based implications for modern management and conservation of
- 538 European ungulate populations. Mammal res. 62, 209-217. https://doi.org/10.1007/s13364-017-
- 539 <u>0321-5</u>
- 540
- 541 Ausband, D.E., 2022. Inherit the kingdom or storm the castle? Breeding strategies in a social
- 542 carnivore. Ethology 128(2), 152-158. https://doi.org/10.1111/eth.13250
- 543
- Bassi, E., Canu, A., Firmo, I., Mattioli, L., Scandura, M., Apollonio, M., 2017. Trophic overlap
- between wolves and free-ranging wolf×dog hybrids in the Apennine Mountains, Italy. Glob. Ecol.
- 546 Conserv. 9, 39-49. https://doi.org/10.1016/j.gecco.2016.11.002
- 547
- 548 Bassi, E., Gazzola, A., Bongi, P., Scandura, M., Apollonio, M., 2020. Relative impact of human
- 549 harvest and wolf predation on two ungulate species in Central Italy. Ecol. Res. 35(4), 662-674.
- 550 https://doi.org/10.1111/1440-1703.12130
- 551
- 552 Bassi, E., Pervan, I., Ugarković, D., Kavčić, K., Maksan, M. T., Krofel, M., Šprem, N., 2021.
- Attacks on hunting dogs: the case of wolf–dog interactions in Croatia. Eur. J. Wildl. Res. 67(1), 1-9.
- 554 https://doi.org/10.1007/s10344-020-01451-5
- 555

- 556 Bassi, E., Willis, S. G., Passilongo, D., Mattioli, L., Apollonio, M., 2015. Predicting the spatial
- 557 distribution of wolf (*Canis lupus*) breeding areas in a mountainous region of Central Italy. PloS one
- 558 10(6), e0124698. https://doi.org/10.1371/journal.pone.0124698

- 560 Berny, P., Caloni, F., Croubels, S., Sachana, M., Vandenbroucke, V., Davanzo, F., Guitart, R.,
- 561 2010. Animal poisoning in Europe. Part 2: companion animals. The Veterinary Journal 183(3), 255-
- 562 259. https://doi.org/10.1016/j.tvjl.2009.03.034

563

- Bertero, A., Chiari, M., Vitale, N., Zanoni, M., Faggionato, E., Biancardi, A., Caloni, F., 2020.
- 565 Types of pesticides involved in domestic and wild animal poisoning in Italy. Sci. Total Environ.
- 566 707, 136129. https://doi.org/10.1016/j.scitotenv.2019.136129

567

- Bürkner, P.C., 2017. brms: An R package for Bayesian multilevel models using Stan. J. Stat. Softw.
- 569 80, 1-28. https://doi.org/10.18637/jss.v080.i01

570

- Bürkner, P.C., Vuorre, M., 2019. Ordinal regression models in psychology: A tutorial. Adv. Meth.
- 572 Pract. Psychol. Sci. 2(1), 77-101. https://doi.org/10.18637/jss.v080.i01

573

- 574 Cabella, R., Bellomo, G., Rubbiani, M., 2015. Uso di rodenticidi anticoagulanti in Italia: misure di
- 575 mitigazione del rischio e norme di buona prassi. Roma: Istituto Superiore di Sanità, Rapporti
- 576 ISTISAN 15/40. http://disinfestazioneprofessionale/wp-content/
- 577 <u>uploads/2016/09/Rapporto-ISTISAN-15-40-Uso-dei-rodenticidi-anticoagulanti.pdf</u>

578

- 579 Calzetta, L., Roncada, P., Piras, C., Soggiu, A., Liccardi, G., Mattei, M., Pistocchini, E., 2018.
- 580 Geographical characteristics influencing the risk of poisoning in pet dogs: Results of a large
- 581 population-based epidemiological study in Italy. The Veterinary Journal 235, 63-69.
- 582 https://doi.org/10.1016/j.tvjl.2018.04.003

583

- 584 Caniglia, R., Fabbri, E., Galaverni, M., Milanesi, P., Randi, E., 2014. Non-invasive sampling and
- 585 genetic variability, pack structure, and dynamics in an expanding wolf population. J. Mammal.
- 586 95(1), 41-59. https://doi.org/10.1644/13-MAMM-A-039

- 588 Capizzi, D., Santini, L., 2007. I Roditori Italiani. Ecologia, impatto sulle attività umane e sugli
- 589 ecosistemi, gestione delle popolazioni. Antonio Delfino Ed. 556 pages.

- 590
- 591 Capizzi, D., Bertolino, S., Mortelliti, A., 2014. Rating the rat: global patterns and research priorities
- 592 in impacts and management of rodent pests. Mamm Rev. 44, 148-162.
- 593 <u>https://https://doi.org/10.1111/mam.12019</u>
- 594
- 595 Capitani, C., Bertelli, I., Varuzza, P., Scandura, M., Apollonio, M., 2004. A comparative analysis of
- 596 wolf (Canis lupus) diet in three different Italian ecosystems. Mamm. Biol. 69(1), 1-10.
- 597 https://doi.org/10.1078/1616-5047-112

- 599 Carpenter, B., Gelman, A., Hoffman, M. D., Lee, D., Goodrich, B., Betancourt, M., ..., Riddell, A.,
- 600 2017. Stan: A probabilistic programming language. J. Stat. Softw. 76(1).
- 601 https://doi.org/10.18637/jss.v076.i01

602

- 603 Cassidy, K.A., Mech, L.D., MacNulty, D.R., Stahler, D.R., Smith, D.W., 2017. Sexually dimorphic
- 604 aggression indicates male gray wolves specialize in pack defense against conspecific groups.
- Behav. Processes 136, 64-72. https://doi.org/10.1016/j.beproc.2017.01.011

606

- 607 Cimatti, M., Ranc, N., Benítez-López, A., Maiorano, L., Boitani, L., Cagnacci, F., ..., Santini, L.,
- 608 2021. Large carnivore expansion in Europe is associated with human population density and land
- 609 cover changes. Divers. Distrib. 27(4), 602-617. https://doi.org/10.1111/ddi.13219

610

- 611 Ciucci, P., Mancinelli, S., Boitani, L., Gallo, O., Grottoli, L., 2020. Anthropogenic food subsidies
- 612 hinder the ecological role of wolves: Insights for conservation of apex predators in human-modified
- 613 landscapes. Glob. Ecol. Conserv. 21, e00841. https://doi.org/10.1016/j.gecco.2019.e00841

614

- 615 Cocchi, R., Bertolino, S., 2021. Piano di gestione nazionale della nutria (*Myocastor coypus*). Istituto
- 616 Superiore per la Protezione e la Ricerca Ambientale.
- 617 https://terraevita.edagricole.it/wp-content/uploads/sites/11/2022/01/piano gestione nutria 10-
- 618 <u>2021.pdf</u>

619

- 620 Corradini, A., Randles, M., Pedrotti, L., van Loon, E., Passoni, G., Oberosler, V., ..., Cagnacci, F.,
- 621 2021. Effects of cumulated outdoor activity on wildlife habitat use. Biol. Conserv. 253, 108818.
- 622 https://doi.org/10.1016/j.biocon.2020.108818

- 624 Cunningham, A.A., Daszak, P., Wood, J.L., 2017. One Health, emerging infectious diseases and
- wildlife: two decades of progress?. Philos. Trans. R. Soc. Lond., B, Biol. Sci. 372(1725), 20160167.
- 626 https://doi.org/10.1098/rstb.2016.0167

- 628 Dennehy, E., Llaneza, L., López-Bao, J.V., 2021. Contrasting wolf responses to different paved
- 629 roads and traffic volume levels. Biodivers. Conserv. 30(11), 3133-3150.
- 630 https://doi.org/10.1007/s10531-021-02239-y

631

- 632 Desforges, J.P., Hall, A., McConnell, B., Rosing-Asvid, A., Barber, J.L., Brownlow, A., ..., Dietz,
- 633 R., 2018. Predicting global killer whale population collapse from PCB pollution. Science
- 634 361(6409), 1373-1376. https://doi.org/10.1126/science.aat1953

635

- 636 Di Blasio, A., Bertolini, S., Gili, M., Avolio, R., Leogrande, M., Ostorero, F., ..., Zoppi, S., 2020.
- 637 Local context and environment as risk factors for acute poisoning in animals in northwest Italy. Sci.
- 638 Total Environ. 709, 136016. https://doi.org/10.1016/j.scitotenv.2019.136016

639

- 640 Di Marco, M., Boitani, L., Mallon, D., Hoffmann, M., Iacucci, A., Meijaard, E., ..., Rondinini, C.,
- 641 2014. A retrospective evaluation of the global decline of carnivores and ungulates. Conserv. Biol.
- 642 28(4), 1109-1118. https://doi.org/10.1111/cobi.12249

643

- 644 Di Minin, E., Slotow, R., Hunter, L.T., Montesino Pouzols, F., Toivonen, T., Verburg, P.H., ...,
- Moilanen, A., 2016. Global priorities for national carnivore conservation under land use change.
- 646 Sci. Rep. 6(1), 1-9.https://doi.org/10.1038/srep23814

647

- Dondina, O., Orioli, V., Torretta, E., Merli, F., Bani, L., Meriggi, A., 2020. Combining ensemble
- models and connectivity analyses to predict wolf expected dispersal routes through a lowland
- 650 corridor. Plos One 15(2), e0229261. https://doi.org/10.1371/journal.pone.0229261

651

- 652 Dondina, O., Meriggi, A., Bani, L., Orioli, V., 2022. Decoupling residents and dispersers from
- detection data improve habitat selection modelling: the case study of the wolf in a natural corridor.
- 654 Ethol Ecol Evol. 1-19. https://doi.org/10.1080/03949370.2021.1988724

- 656 Eisemann, J.D., Fisher, P.M., Buckle, A., Humphrys, S., 2018. An international perspective on the
- 657 regulation of rodenticides. In Anticoagulant Rodenticides and Wildlife (pp. 287-318). Springer,
- 658 Cham. https://doi.org/10.1007/978-3-319-64377-9 11

- 660 Elmeros, M., Bossi, R., Christensen, T.K., Kjær, L.J., Lassen, P., Topping, C.J., 2019. Exposure of
- non-target small mammals to anticoagulant rodenticide during chemical rodent control operations.
- 662 Environ. Sci. Pollut. Res. 26(6), 6133-6140. https://doi.org/10.1007/s11356-018-04064-3

663

- 664 Elmeros, M., Lassen, P., Bossi, R., Topping, C.J., 2018. Exposure of stone marten (*Martes foina*)
- and polecat (Mustela putorius) to anticoagulant rodenticides: Effects of regulatory restrictions of
- odenticide use. Sci. Total Environ. 612, 1358-1364. https://doi.org/10.1016/j.scitotenv.2017.09.034

667

- 668 Eriksson, M., 2017. Political alienation, rurality and the symbolic role of Swedish wolf policy. Soc.
- 669 Nat. Resour 30(11), 1374-1388. https://doi.org/10.1080/08941920.2017.1347970

670

- 671 Fabbri, E., Caniglia, R., Kusak, J., Galov, A., Gomerčić, T., Arbanasić, H., ..., Randi, E., 2014.
- 672 Genetic structure of expanding wolf (Canis lupus) populations in Italy and Croatia, and the early
- 673 steps of the recolonization of the Eastern Alps. Mamm. Biol. 79(2), 138-148.
- 674 https://doi.org/10.1016/j.mambio.2013.10.002

675

- 676 Faulkner, S.C., Stevens, M.C., Romañach, S.S., Lindsey, P.A., Le Comber, S.C., 2018. A spatial
- 677 approach to combatting wildlife crime. Conserv. Biol. 32(3), 685-693.
- 678 https://doi.org/10.1111/cobi.13027

679

- 680 Fernandez-de-Simon, J., Coeurdassier, M., Couval, G., Fourel, I., Giraudoux, P., 2019. Do
- bromadiolone treatments to control grassland water voles (Arvicola scherman) affect small mustelid
- abundance? Pest Manag. Sci. 75(4), 900-907. https://doi.org/10.1002/ps.5194

683

- 684 Fernandez-de-Simon, J., Díaz-Ruiz, F., Jareño, D., Domínguez, J.C., Lima-Barbero, J.F., de Diego,
- N., ..., Viñuela, J., 2022. Weasel exposure to the anticoagulant rodenticide bromadiolone in agrarian
- 686 landscapes of southwestern Europe. Sci. Total Environ. 155914.
- 687 https://doi.org/10.1016/j.scitotenv.2022.155914

- 689 Ferretti, F., Lovari, S., Mancino, V., Burrini, L., Rossa, M., 2019. Food habits of wolves and
- 690 selection of wild ungulates in a prey-rich Mediterranean coastal area. Mamm. Biol. 99, 119-127.
- 691 https://doi.org/10.1016/j.mambio.2019.10.008

- 693 Fisher, P., Campbell, K. J., Howald, G. R., & Warburton, B. (2019). Anticoagulant rodenticides,
- 694 islands, and animal welfare accountancy. *Animals*, 9(11), 919. https://doi.org/10.3390/ani9110919

695

- 696 Fitzgerald, S.D., Martinez, J., Buchweitz, J.P., 2018. An apparent case of brodifacoum toxicosis in a
- 697 whelping dog. J Vet Diagn Invest 30(1), 169-171. https://doi.org/10.1177/1040638717741664

698

- 699 Fourel I., Damin-Pernik M., Benoit E., Lattard V., 2017. Core-shell LC-MS/MS method for
- 700 quantification of second-generation anticoagulant rodenticides diastereoisomers in rat liver in
- 701 relationship with exposure of wild rats. J. Chromatography B Biomed. Appl. 1041-1042, 120-132.
- 702 https://doi.org/10.1016/j.chroma.2019.460848

703

- 704 Fournier-Chambrillon, C., Berny, P.J., Coiffier, O., Barbedienne, P., Dasse, B., Delas, G., Galineau,
- 705 H., Mazet, A., Pouzenc, P., Rosoux, R., Fournier, P., 2004. Evidence of secondary poisoning of
- 706 free-ranging riparian mustelids by anticoagulant rodenticides in France: implications for
- 707 conservation of European mink (*Mustela lutreola*). J. Wildl. Dis. 40, 688–695.
- 708 https://doi.org/10.7589/0090-3558-40.4.688

709

- 710 Fraser, D., Mouton, A., Serieys, L. E., Cole, S., Carver, S., Vandewoude, S., ..., Wayne, R., 2018.
- 711 Genome-wide expression reveals multiple systemic effects associated with detection of
- 712 anticoagulant poisons in bobcats (*Lynx rufus*). Mol. Ecol. 27(5), 1170-1187.
- 713 https://doi.org/10.1111/mec.14531

714

- 715 Fuller, T.K., Mech, L.D., Cochrane, J.F., 2003. Wolf population dynamics. Wolves: behavior,
- ecology, and conservation. University of Chicago Press, Chicago, IL, USA. Pacific climatic effects
- on ungulate recruitment, 481, 161-191. https://www.wrrb.ca/sites/default/files/Fuller%202003.pdf

718

- 719 Geduhn, A., Jacob, J., Schenke, D., Keller, B., Kleinschmidt, S., Esther, A., 2015. Relation between
- 720 intensity of biocide practice and residues of anticoagulant rodenticides in red foxes (*Vulpes vulpes*).
- 721 PLoS One 10(9), e0139191. https://doi.org/10.1371/journal.pone.0139191

- 723 Gomez, E.A., Hindmarch, S., Smith, J.A., 2022. Conservation Letter: Raptors and anticoagulant
- 724 rodenticides. J. Raptor Res. 56(1), 147-153. https://doi.org/10.3356/JRR-20-122

- Hindrikson, M., Remm, J., Pilot, M., Godinho, R., Stronen, A.V., Baltrūnaité, L., ..., Saarma, U.,
- 727 2017. Wolf population genetics in Europe: a systematic review, meta-analysis and suggestions for
- 728 conservation and management. Biol. Rev. 92(3), 1601-1629. https://doi.org/10.1111/brv.12298

729

- 730 Ingeman, K.E., Zhao, L.Z., Wolf, C., Williams, D.R., Ritger, A.L., Ripple, W.J., ..., Stier, A.C.,
- 731 2022. Glimmers of hope in large carnivore recoveries. Sci. Rep. 12(1), 10005.
- 732 https://doi.org/10.1038/s41598-022-13671-7

733

- 734 Janeiro-Otero, A., Newsome, T.M., Van Eeden, L.M., Ripple, W.J., Dormann, C.F., 2020. Grey
- 735 wolf (Canis lupus) predation on livestock in relation to prey availability. Biol. Conserv. 243,
- 736 108433. https://doi.org/10.1016/j.biocon.2020.108433

737

- 738 Kassambara, A., 2017. Practical guide to cluster analysis in R: Unsupervised machine learning
- 739 (Vol. 1). Sthda. http://www.sthda.com/english/articles/25-clusteranalysis-in-r-practical-guide/

740

- 741 Kauffman, M.J., Aikens, E.O., Esmaeili, S., Kaczensky, P., Middleton, A., Monteith, K.L., ...,
- 742 Goheen, J.R., 2021. Causes, consequences, and conservation of ungulate migration. Annu Rev Ecol
- 743 Evol Syst 52, 453-478. https://doi.org/10.1146/annurev-ecolsys-012021-011516

744

- Köhler, H.R., Triebskorn, R., 2013. Wildlife ecotoxicology of pesticides: can we track effects to the
- 746 population level and beyond? Science 341(6147), 759-765. https://doi.org/10.1126/science.1237591

747

- 748 Kołodziej-Sobocińska, M., Zalewski, A., Kowalczyk, R., 2014. Sarcoptic mange vulnerability in
- 749 carnivores of the Białowieża Primeval Forest, Poland: underlying determinant factors. Ecol Res 29,
- 750 237–244. https://doi.org/10.1007/s11284-013-1118-x

751

- 752 Kuijper, D.P.J., Churski, M., Trouwborst, A., Heurich, M., Smit, C., Kerley, G.I.H., Cromsigt,
- 753 J.P.G.M., 2019. Keep the wolf from the door: How to conserve wolves in Europe's human-
- 754 dominated landscapes? Biol. Conserv. 235, 102-111. https://doi.org/10.1016/j.biocon.2019.04.004

- 756 La Morgia V., Marucco F., Aragno P., Salvatori V., Gervasi V., De Angelis D., Fabbri E., Caniglia
- 757 R., Velli E., Avanzinelli E., Boiani M.V., Genovesi P., 2022. Stima della distribuzione e
- 758 consistenza del lupo a scala nazionale 2020/2021. Relazione tecnica realizzata nell'ambito della
- 759 convenzione ISPRA-Ministero della Transizione Ecologica "Attività di monitoraggio nazionale
- 760 nell'ambito del Piano di Azione del lupo".
- 761 https://www.isprambiente.gov.it/it/attivita/biodiversita/monitoraggio-nazionale-del-lupo/file-
- 762 <u>monitoraggio/report-nazionale-lupo-20 21.pdf</u>

767

771

775

779

782

- Lennox, R.J., Gallagher, A.J., Ritchie, E.G., Cooke, S.J., 2018. Evaluating the efficacy of predator
- 765 removal in a conflict-prone world. Biol. Conserv. 224, 277-289.
- 766 <u>https://doi.org/10.1016/j.biocon.2018.05.003</u>
- Lestrade, M., Vergne, T., Guinat, C., Berny, P., Lafitte, J., Novella, C., Le Loc'h, G., 2021. Risk of
- anticoagulant rodenticide exposure for mammals and birds in Parc National des Pyrénées, France. J.
- 770 Wildl. Dis. 57, 637-642. https://doi.org/10.7589/JWD-D-20-00125
- The Lopez-Perea, J.J., Camarero, P.R., Sanchez-Barbudo, I.S., Mateo, R., 2019. Urbanization and cattle
- 773 density are determinants in the exposure to anticoagulant rodenticides of non-target wildlife.
- 774 Environ. Pollut. 244, 801-808. https://doi.org/10.1016/j.envpol.2018.10.101
- 776 MacNulty, D.R., Smith, D.W., Mech, L.D., Vucetich, J.A., Packer, C., 2012. Nonlinear effects of
- 777 group size on the success of wolves hunting elk. Behav. Ecol. 23(1), 75-82.
- 778 https://doi.org/10.1093/beheco/arr159
- Malandra, F., Vitali, A., Urbinati, C., Garbarino, M., 2018. 70 years of land use/land cover changes
- 781 in the Apennines (Italy): a meta-analysis. Forests 9(9), 551. https://doi.org/10.3390/f9090551
- 783 Mancinelli, S., Boitani, L., Ciucci, P., 2018. Determinants of home range size and space use
- 784 patterns in a protected wolf (*Canis lupus*) population in the central Apennines, Italy. Can. J. Zool.
- 785 96(8), 828-838. https://doi.org/10.1139/cjz-2017-0210
- 787 Mancinelli, S., Falco, M., Boitani, L., Ciucci, P., 2019. Social, behavioural and temporal
- 788 components of wolf (*Canis lupus*) responses to anthropogenic landscape features in the central
- 789 Apennines, Italy. J. Zool. 309(2), 114-124. https://doi.org/10.1111/jzo.12708

- 791 Marucco, F., Pilgrim, K.L., Avanzinelli, E., Schwartz, M.K., Rossi, L., 2022. Wolf Dispersal
- 792 Patterns in the Italian Alps and Implications for Wildlife Diseases Spreading. Animals 12(10),
- 793 1260. https://doi.org/10.3390/ani12101260

794

- 795 Mattioli, L., Canu, A., Passilongo, D., Scandura, M., Apollonio, M., 2018. Estimation of pack
- density in grey wolf (*Canis lupus*) by applying spatially explicit capture-recapture models to camera
- trap data supported by genetic monitoring. Front. Zool. 15(1), 1-15. https://doi.org/10.1186/s12983-
- 798 <u>018-0281-x</u>

799

- 800 Mattioli, L., Capitani, C., Gazzola, A., Scandura, M., Apollonio, M., 2011. Prey selection and
- dietary response by wolves in a high-density multi-species ungulate community. Eur. J. Wildl. Res.
- 802 57(4), 909-922. https://doi.org/10.1007/s10344-011-0503-4

803

- 804 McMillin, S.C., Poppenga, R.H., Chandler, S.C., Clifford, D.L., 2018. Anticoagulant Rodenticide
- Residues in Game Animals in California. https://digitalcommons.unl.edu/icwdm_usdanwrc/2537/

806

- 807 Mech, L.D., 2017. Where can wolves live and how can we live with them? Biol. Conserv. 210, 310-
- 808 317. https://doi.org/10.1016/j.biocon.2017.04.029

809

- 810 Merli, E., Mattioli, L., Bassi, E., Bongi, P., Berzi, D., Ciuti, F., Luccarini, S., Morimando, F.,
- 811 Viviani, V., Caniglia, R., et al. 2023. Estimating Wolf Population Size and Dynamics by Field
- 812 Monitoring and Demographic Models: Implications for Management and Conservation. Animals
- 813 13, 1735. https://doi.org/10.3390/ani13111735

814

- 815 Milanesi, P., Meriggi, A., Merli, E., 2012. Selection of wild ungulates by wolves Canis lupus (L.
- 816 1758) in an area of the Northern Apennines (North Italy). Ethol Ecol Evol 24(1), 81-96.
- 817 https://doi.org/10.1080/03949370.2011.592220

818

- 819 Millán, J., López-Bao, J.V., García, E.J., Oleaga, Á., Llaneza, L., Palacios, V., ..., Esperón, F.,
- 820 2016. Patterns of exposure of Iberian wolves (Canis lupus) to canine viruses in human-dominated
- 821 landscapes. Ecohealth 13(1), 123-134. https://doi.org/10.1007/s10393-015-1074-8

- 823 Morales-González, A., Fernández-Gil, A., Quevedo, M., Revilla, E., 2022. Patterns and
- 824 determinants of dispersal in grey wolves (Canis lupus). Biol Rev. 97(2), 466-480.
- 825 https://doi.org/10.1111/brv.12807

- Mori, E., Benatti, L., Lovari, S., Ferretti, F., 2017. What does the wild boar mean to the wolf? Eur.
- 828 J. Wildl. Res. 63(1), 1-5. https://doi.org/10.1007/s10344-016-1060-7

829

- 830 Mörner, T., Eriksson, H., Bröjer, C., Nilsson, K., Uhlhorn, H., Ågren, E., ... & Gavier-Widén, D.
- 831 (2005). Diseases and mortality in free-ranging brown bear (*Ursus arctos*), gray wolf (*Canis lupus*),
- 832 and wolverine (Gulo gulo) in Sweden. Journal of Wildlife Diseases, 41(2), 298-303.
- 833 https://doi.org/10.7589/0090-3558-41.2.298

834

- 835 Musto, C., Cerri, J., Galaverni, M., Caniglia, R., Fabbri, E., Mucci, N., Bonilauri, P., Maioli, G.,
- 836 Fontana, M.C., Gelmini, L., Prosperi, A., Rossi, A., Garbarino, C., Fiorentini, L., Ciuti, F., Berzi,
- 837 D., Merialdi, G., Delogu, M., 2021. Men and wolves: Anthropogenic causes are an important driver
- 838 of wolf mortality in human-dominated landscapes in Italy. Glob. Ecol. Cons. 32:e01892.
- 839 https://doi.org/10.1016/j.gecco.2021.e01892

840

- Nakayama, S.M., Morita, A., Ikenaka, Y., Mizukawa, H., Ishizuka, M., 2019. A review: poisoning
- by anticoagulant rodenticides in non-target animals globally. J. Vet. Med. Sci. 81(2), 298-313.
- 843 <u>https://doi.org/10.1292/jvms.17-0717</u>

844

- 845 Newsome, T.M., Boitani, L., Chapron, G., Ciucci, P., Dickman, C.R., Dellinger, J.A., ..., Ripple,
- 846 W.J., 2016. Food habits of the world's grey wolves. Mamm. Rev. 46(4), 255-269.
- 847 https://doi.org/10.1111/mam.12067

848

- Poessel, S.A., Breck, S.W., Fox, K.A., Gese, E.M., 2015. Anticoagulant rodenticide exposure and
- 850 toxicosis in coyotes (*Canis latrans*) in the Denver metropolitan area. J. Wildl. Dis. 51(1), 265-268.
- 851 https://doi.org/10.7589/2014-04-116

852

- 853 Prat-Mairet, Y., Fourel, I., Barrat, J., Sage, M., Giraudoux, P., Coeurdassier, M., 2017. Non-
- 854 invasive monitoring of red fox exposure to rodenticides from scats. Ecol. Indic. 72, 777-783.
- 855 https://doi.org/10.1016/j.ecolind.2016.08.058

- 857 Rattner, B. A., Lazarus, R. S., Elliott, J. E., Shore, R. F., & van den Brink, N. (2014). Adverse
- 858 outcome pathway and risks of anticoagulant rodenticides to predatory wildlife. *Environmental*
- 859 *Science & Technology*, 48(15), 8433-8445. https://doi.org/10.1021/es501740n

- 861 Rodríguez-Estival, J., Mateo, R., 2019. Exposure to anthropogenic chemicals in wild carnivores: a
- silent conservation threat demanding long-term surveillance. Curr Opin Environ Sci Health 11, 21-
- 863 25. https://doi.org/10.1016/j.coesh.2019.06.002

864

- 865 Rondinini, C., Battistoni, A., Teofili, C., 2022. Lista Rossa IUCN dei vertebrati italiani 2022
- 866 Comitato Italiano IUCN e Ministero dell'Ambiente e della Sicurezza Energetica, Roma.
- 867 http://www.iucn.it/pdf/Lista-Rossa-vertebratiitaliani-2022.pdf

868

- 869 Rudd, J.L., McMillin, S.C., Kenyon Jr, M.W., Clifford, D.L., Poppenga, R.H., 2018. Prevalence of
- 870 first and second-generation anticoagulant rodenticide exposure in California mountain lions (*Puma*
- 871 concolor). In Proceedings of the Vertebrate Pest Conference (Vol. 28, No. 28).
- 872 https://doi.org/10.5070/V42811046

873

- 874 Saaristo, M., Brodin, T., Balshine, S., Bertram, M.G., Brooks, B.W., Ehlman, S.M., ..., Arnold,
- 875 K.E., 2018. Direct and indirect effects of chemical contaminants on the behaviour, ecology and
- 876 evolution of wildlife. Proc. Royal Soc. B P ROY SOC B-BIOL SCI 285(1885), 20181297.
- 877 <u>https://doi.org/10.1098/rspb.2018.1297</u>

878

- 879 Sazatornil, V., Rodríguez, A., Klaczek, M., Ahmadi, M., Álvares, F., Arthur, S., ..., López-Bao,
- 380 J.V., 2016. The role of human-related risk in breeding site selection by wolves. Biol. Conserv. 201,
- 881 103-110. https://doi.org/10.1016/j.biocon.2016.06.022

882

- 883 Schwartz, A.L.W., Shilling, F.M. & Perkins, S.E., 2020. The value of monitoring wildlife roadkill.
- 884 Eur J Wildl Res 66, 18. https://doi.org/10.1007/s10344-019-1357-4

885

- 886 Serieys, L.E., Armenta, T.C., Moriarty, J.G., Boydston, E.E., Lyren, L.M., Poppenga, R.H., ...,
- 887 Riley, S.P., 2015. Anticoagulant rodenticides in urban bobcats: exposure, risk factors and potential
- 888 effects based on a 16-year study. Ecotoxicology 24(4), 844-862. https://doi.org/10.1007/s10646-
- 889 015-1429-5

- 891 Serieys, L.E., Lea, A.J., Epeldegui, M., Armenta, T.C., Moriarty, J., VandeWoude, S., ...,
- 892 Uittenbogaart, C.H., 2018. Urbanization and anticoagulant poisons promote immune dysfunction in
- 893 bobcats. Proc. Royal Soc. B P ROY SOC B-BIOL SCI 285(1871), 20172533.
- 894 https://doi.org/10.1098/rspb.2017.2533

- 896 Serieys, L.E., Bishop, J., Okes, N., Broadfield, J., Winterton, D.J., Poppenga, R.H., ..., O'Riain,
- 897 M.J., 2019. Widespread anticoagulant poison exposure in predators in a rapidly growing South
- 898 African city. Sci. Total Environ. 666, 581-590. https://doi.org/10.1016/j.scitotenv.2019.02.122

899

- 900 Sinergitech, 2020. Dossier roditori. Ricognizione sulla presenza nel mercato italiano delle
- 901 formulazioni di uso ratticida. Sinergitech ed., 63 pp. https://www.aidpi.it/news/disponibile-dossier-
- 902 rodenticidi/

903

- 904 Špinkytė-Bačkaitienė, R., Adeikis, P., 2021. The part of livestock and pets in wolf diet in Lithuania.
- 905 Biologija 67(4). https://doi.org/10.6001/biologija.v67i4.4652

906

- 907 Torquetti, C.G., Guimarães, A.T.B., Soto-Blanco, B., 2021. Exposure to pesticides in bats. Sci.
- 908 Total Environ. 755, 142509. https://doi.org/10.1016/j.scitotenv.2020.142509

909

- 910 Treves, A., Krofel, M., McManus, J., 2016. Predator control should not be a shot in the dark. Front
- 911 Ecol Environ 14(7), 380-388. https://doi.org/10.1002/fee.1312

912

- 913 Vehtari, A., Gelman, A., Gabry, J., 2017. Practical Bayesian model evaluation using leave-one-out
- 914 cross-validation and WAIC. Stat. Comput. 27(5), 1413-1432. https://doi.org/10.1007/s11222-016-
- 915 9696-4

916

- 917 Van den Brink, N.W., Elliott, J.E., Shore, R.F., Rattner, B.A., 2018. Anticoagulant rodenticides and
- 918 wildlife: introduction. In: Van den Brink, N.W., Elliott, J.E., Shore, R.F., Rattner, B.A. (Eds):
- 919 Anticoagulant rodenticides and wildlife, 1-9. https://doi.org/10.1007/978-3-319-64377-9 1

- 921 Vandenbroucke V., Desmet N., De Backer P., Croubels S., 2008. Multi-residue analysis of eight
- 922 anticoagulant rodenticides in animal plasma and liver using liquid chromatography combined with
- 923 heated electrospray ionization tandem mass spectrometry. J. Chromatography B. 869, 101-110.
- 924 https://doi.org/10.1016/j.jchromb.2008.05.011

- 925
- 926 Venter, O., Sanderson, E. W., Magrach, A., Allan, J.R., Beher, J., Jones, K. R., ..., Watson, J.E.,
- 927 2016. Global terrestrial Human Footprint maps for 1993 and 2009. Sci. Data. 3(1), 1-10.
- 928 https://doi.org/10.1038/ncomms12558
- 929
- 930 Viola, P., Adriani, S., Rossi, C. M., Franceschini, C., Primi, R., Apollonio, M., Amici, A., 2021.
- 931 Anthropogenic and Environmental Factors Determining Local Favourable Conditions for Wolves
- 932 during the Cold Season. Animals 11(7), 1895. https://doi.org/10.3390/ani11071895
- 933
- 934 Wilson, M.F., O'Connell, B., Brown, C., Guinan, J.C., Grehan, A.J., 2007. Multiscale terrain
- analysis of multibeam bathymetry data for habitat mapping on the continental slope. Mar. Geod.
- 936 30(1-2), 3-35. https://doi.org/10.1080/01490410701295962
- 937
- 938 Witmer, G.W., 2018. Perspectives on existing and potential new alternatives to anticoagulant
- 939 rodenticides and the implications for integrated pest management. In: Van den Brink, N.W., Elliott,
- 940 J.E., Shore, R.F., Rattner, B.A. (Eds): Anticoagulant rodenticides and wildlife, 357-378.
- 941 https://doi.org/10.1007/978-3-319-64377-9 13
- 942
- 943 Wood, S.N., 2006. Generalized additive models: an introduction with R. chapman and hall/CRC.
- 944 https://doi.org/10.1201/9781315370279
- 945
- 946 Wolf, C., Ripple, W.J., 2016. Prey depletion as a threat to the world's large carnivores. Royal Soc.
- 947 Open Sci. 3(8), 160252. https://doi.org/10.1098/rsos.160252
- 948
- 949 Wright, P.G., Croose, E., Macpherson, J.L., 2022. A global review of the conservation threats and
- 950 status of mustelids. Mamm. Rev. https://doi.org/10.1111/mam.12288
- 951
- 252 Zala, S.M., Penn, D.J., 2004. Abnormal behaviours induced by chemical pollution: a review of the
- 953 evidence and new challenges. Anim. Behav. 68(4), 649-664.
- 954 https://doi.org/10.1016/j.anbehav.2004.01.005
- 955
- 256 Zanni, M., Brogi, R., Merli, E., Apollonio, M., 2023. The wolf and the city: insights on wolves
- 957 conservation in the Anthropocene. Anim. Conserv. https://doi.org/10.1111/acv.12858
- 958

959	Zscheischler, J., Friedrich, J., 2022. The wolf (<i>Canis lupus</i>) as a symbol of an urban–rural divide?
960	Results from a media discourse analysis on the human–wolf conflict in Germany. Environ. Manag.
961	70(6), 1051-1065. https://doi.org/10.1007/s00267-022-01719-3
962	
963	Zuur, A.F., Ieno, E.N., Saveliev, A.A., 2017. Spatial, temporal and spatial-temporal ecological data
964	analysis with R-INLA. Highland Statistics Ltd, 1. https://www.highstat.com/index.php/books2?
965	view=article&id=11&catid=18
966	
967	
968	
969	Figures
970	
971	
972	

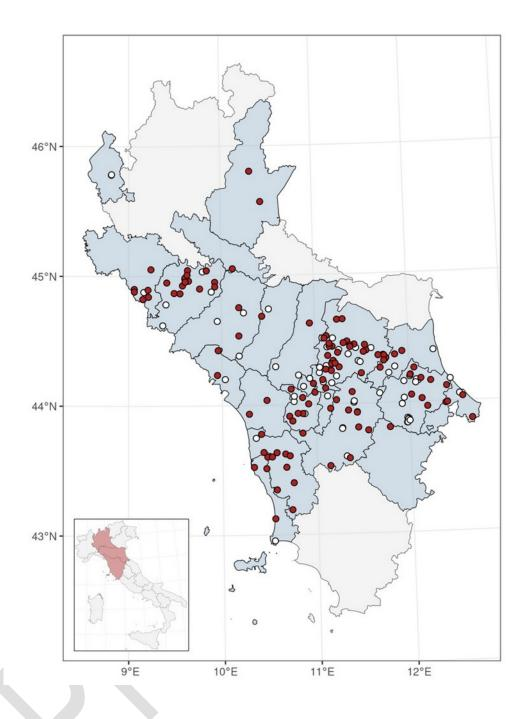


Fig. 1. Distribution of wolves that were found dead in the study area and were negative (white dots) or positive (red dots) to anticoagulant rodenticides (ARs). Provinces in the Emilia-Romagna, Lombardy, and Tuscany regions, that were covered by data collection are highlighted. The position of the study area in Italy is shown in the figure in the lower-left corner.

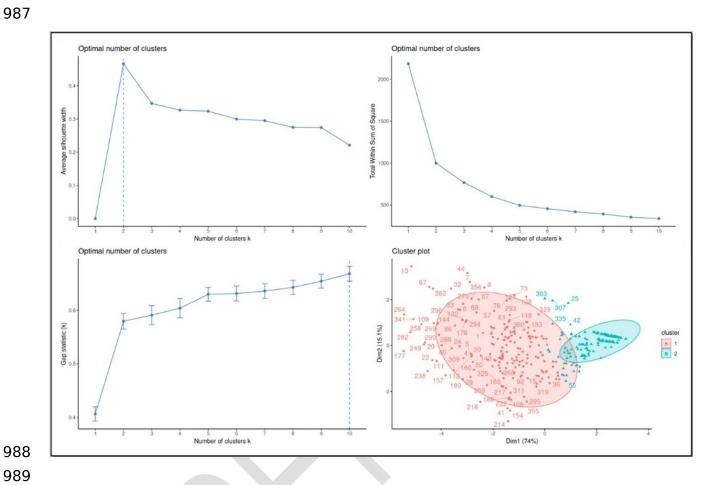


Fig. S1. Optimal number of clusters, according to the silhouette width method, the within sum-of-squares and the gap statistics method. And overall cluster plots (lower-right figure) representing the distribution of observations between the two clusters.

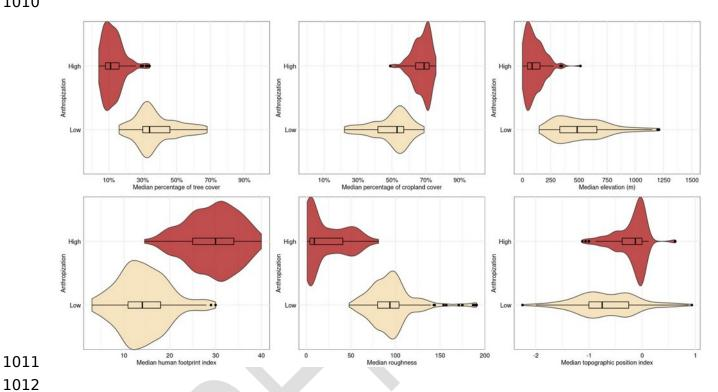


Fig. S2. Characteristics of areas categorized, through PAM cluster analysis, as having low or high anthropization: median percentage of tree cover, median percentage of cropland cover, median elevation, median human footprint index, median roughness, and median topographic position index.

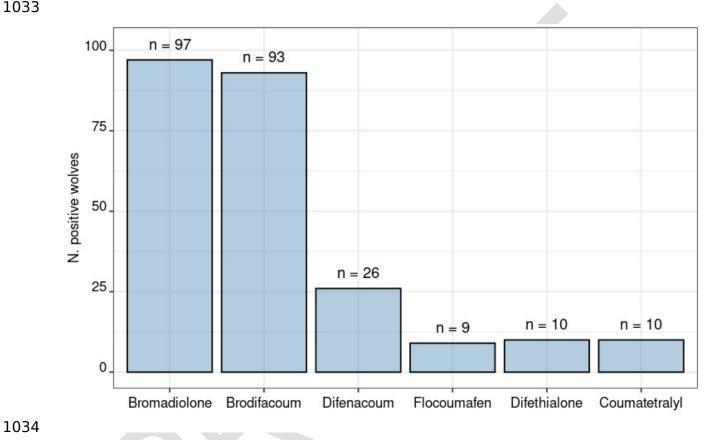


Fig. S3. Most common anticoagulant rodenticides (ARs) that were found in wolves. Total number of individuals that tested positive for each compound.

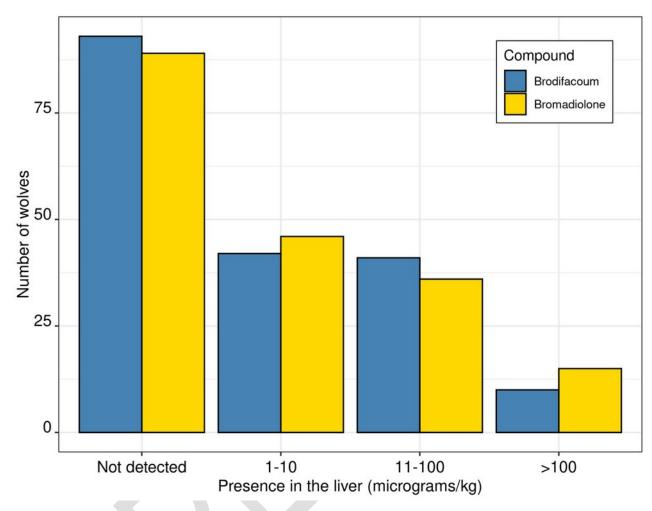


Fig. S4. Presence in the liver, as micrograms/kg, of Brodifacoum and Bromadiolone. Number of wolves where compounds were not detected, and where concentration was between 0 and 10, 11 and 100 and over 100 micrograms/kg.

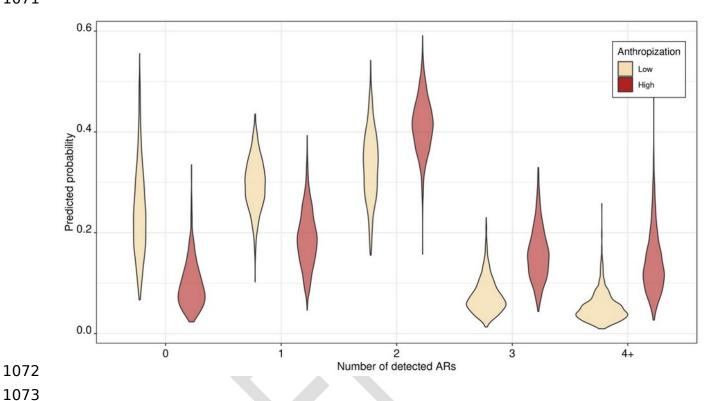


Fig. 2. Predicted probabilities that wolves tested positive for a certain number of anticoagulant rodenticides (ARs), between areas with different levels of anthropization. Conditional effect plot from the Bayesian ordered logit model, representing the posterior distribution: the largest section of the violin plot indicate values with the highest probability.

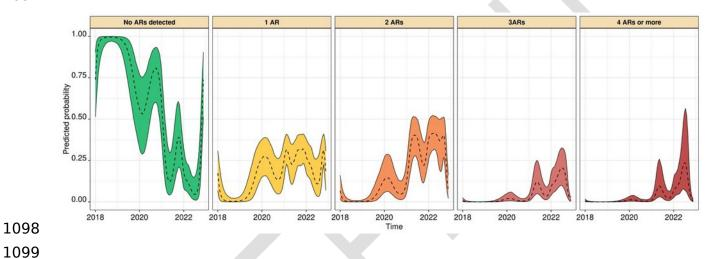


Fig. 3. Predicted probabilities that wolves tested positive for a certain number of anticoagulant rodenticides (ARs), through time. Conditional effect plot from the Bayesian ordered logit model.

Fig. 4. Predicted concentrations of Brodifacoum and Bromadiolone, expressed as micrograms per kg, between areas with different levels of anthropization. Conditional effect plot from the Bayesian zero-altered Gamma model, representing the posterior distribution: the largest section of the violin plot indicates values with the highest probability.

Anthropization

Anthropization

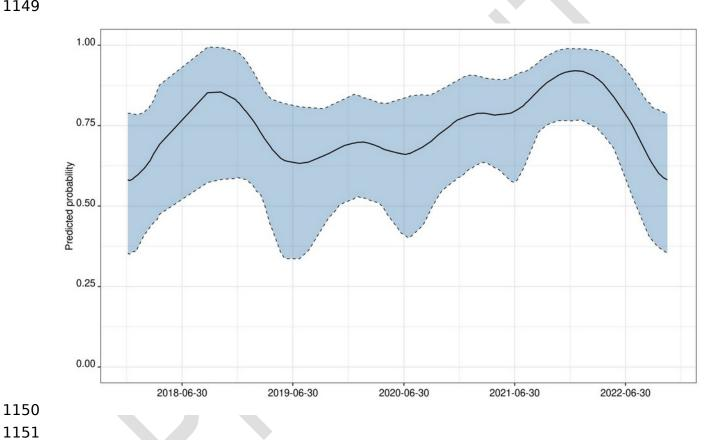


Fig. S5. Predicted probability that wildlife recovered in Emilia-Romagna region tested positive for anticoagulant rodenticides (ARs), through time. Conditional effect of the Bayesian Bernoulli regression. Mean value from the posterior distribution (dashed line) altogether with 95% Bayesian credibility intervals (highlighted area between solid lines.

Tables

Table 1. Number of anticoagulant rodenticide formulations available on the market in Italy, based on active ingredient (data updated to 2020). These include rodenticides falling under Product-Type (PT) 14, i.e., formulations intended for Trained Professionals, Professionals, General public. Source: Sinergitech, 2020.

Active ingredient	n	genera- tion
Brodifacoum	12 1	2 nd
Bromadiolone	98	2 nd
Difenacoum	68	2 nd
Chlorophacinone	4	1 st
Coumatetralyl	4	1 st
Difethialone	8	2 nd
Flocoumafen	3	2 nd
Bromadiolone+Dife-	3	2 nd

nacoum

1170
1171 Table S1. MS/MS transitions parameters and retention times for 11 ARs (the quantifier transitions are reported in bold)

Analyto	TRANSITIONS (CE-COLLISION ENERGY)	Retention Time	
Analyte	Analyte TRANSITIONS (CE=COLLISION ENERGY)		
COUMAFURYL	297,1 ☐ 161 (CE 12 V, Fragmentor 132 V)	1,58	
COUMAPORTE	297,1 🛘 240 (CE 12 V, Fragmentor 132 V)		
WARFARIN	307,1 ☐ 161 (CE 12 V, Fragmentor 133 V)	2,67	
WARFARIN	307,1 ☐ 250,1 (CE 16 V, Fragmentor 133 V)		
COUMATETRALYL	291,1 141 (CE 24 V, Fragmentor 158 V)	4,38	
COOMATETRALIE	291,1 🛘 143 (CE 40 V, Fragmentor 158 V)		
COUMACHLOR	341,1 ☐ 284 (CE 20 V, Fragmentor 148 V)	4,57	
COOMACHEOR	341,1 🛘 161 (CE 16 V, Fragmentor 148 V)	4,57	
BROMADIOLONE	525,1 [] 250,1 (CE 36 V, Fragmentor 215 V)	6,86	
BROWADIOLONE	525,1 🛮 93 (CE 40 V, Fragmentor 215 V)	0,80	
DIPHACINONE	339,1 ☐ 167 (CE 20 V, Fragmentor 220 V)	7,21	
Dil Ti/Cilvolve	339,1 ☐ 116 (CE 40 V, Fragmentor 220 V)	7,21	
DIFENACOUM	443,2 135 (CE 36 V, Fragmentor 210 V)	7,70	
Dir Erwicoolivi	443,2 ☐ 293,1 (CE 32 V, Fragmentor 210 V)	1,10	
CHLOROPHACINONE	373,1 ☐ 201 (CE 16 V, Fragmentor 220 V)	7,96	
CHEOROI HACINONE	373,1 ☐ 145 (CE 16 V, Fragmentor 220 V)		
FLOCOUMAFEN	541,2 [] 161 (CE 36 V, Fragmentor 215 V)	8,17	
I EGGGGWAI EN	541,2 [] 382,1 (CE 24 V, Fragmentor 215 V)		
BRODIFACOUM	521,1 ☐ 135 (CE 40 V, Fragmentor 210 V)	8,66	
BRODII ACCOM	521,1 🛮 78,9 (CE 40 V, Fragmentor 210 V)	5,50	
DIFETHIALONE	537 [] 79 (CE 40 V, Fragmentor 215 V)	9,58	

Table S2. Most common co-occurrences of anticoagulant rodenticides in recovered wolves.

	Brodifacoum	Bromadiolone	Difenacoum	Flocoumafen	Difethialone	Coumatetralyl
Brodifacoum	-	61	20	7		9
Bromadiolone	-	-	19	7		9
Difenacoum	-	-		3	1	5
Flocoumafen	-	-	-	-	3	0
Difethialone	-	-	-	-	-	1
Coumatetralyl	-	-	-	-	-	-

Appendix S1 – Overview of model selection and diagnostics

11781179 Ordered logit regression

Table S2. Model comparison from leave-one-out cross-validation, representing theoretical expected log pointwise predictive density (ELPD) and their standard error (SE). Leave-one-out cross retained the time when wolves were found and the level of anthropization of the site where they had been found. Splines follow the following nomenclature (Wood, 2017): "s" = thin plate spline, "cc" = cyclic cubic spline.

Model structure	ELPD ± S.E.
N. rodenticides ~ 1	-274.8 ± 7.2
N. rodenticides ~ anthropization	-268.2 ± 7.4
N. rodenticides ~ anthropization + sex	-268.9 ± 7.9
N. rodenticides ~ anthropization + sex + age class	-264.8 ± 7.8
N. rodenticides ~ anthropization + sex + s(time, bs = "cc")	-216.7 ± 11.0
N. rodenticides \sim anthropization + sex + s(time, bs = "cc") + s(lon, lat)	-216.8 ± 11.0

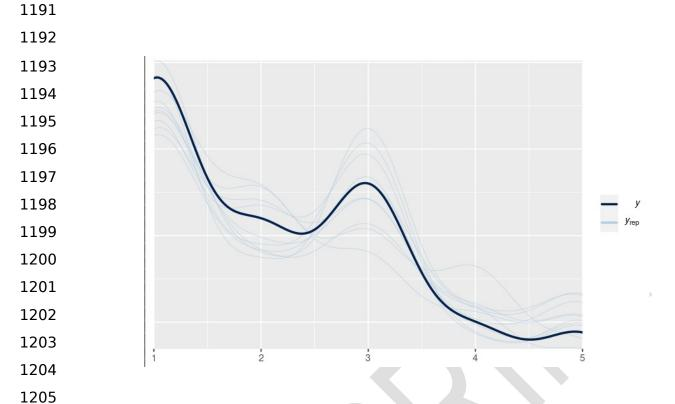


Fig. S6. Comparison between the empirical distribution of the data (y) with the distributions of simulated/replicated data from the posterior predictive distributions (y_{rep}). See: https://mc-stan.org/bayesplot/reference/PPC-distributions.html

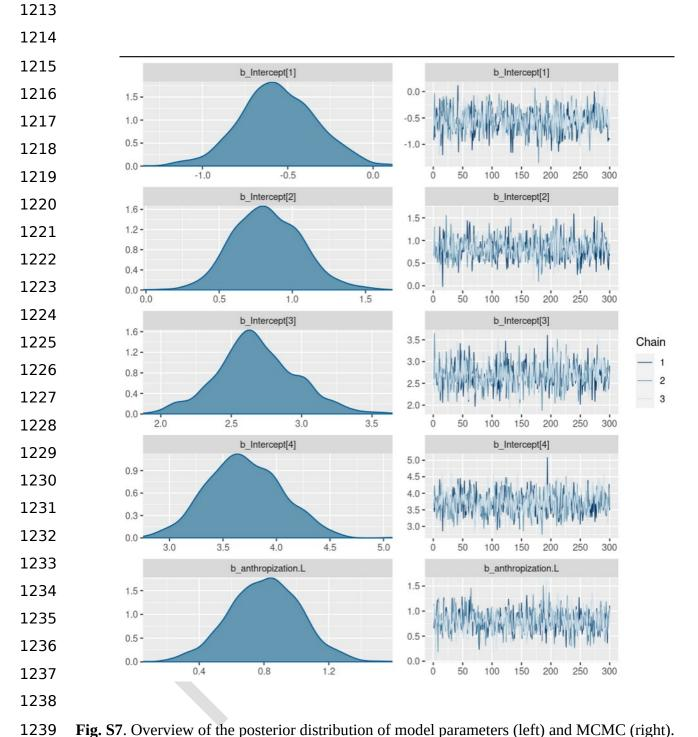


Fig. S7. Overview of the posterior distribution of model parameters (left) and MCMC (right).

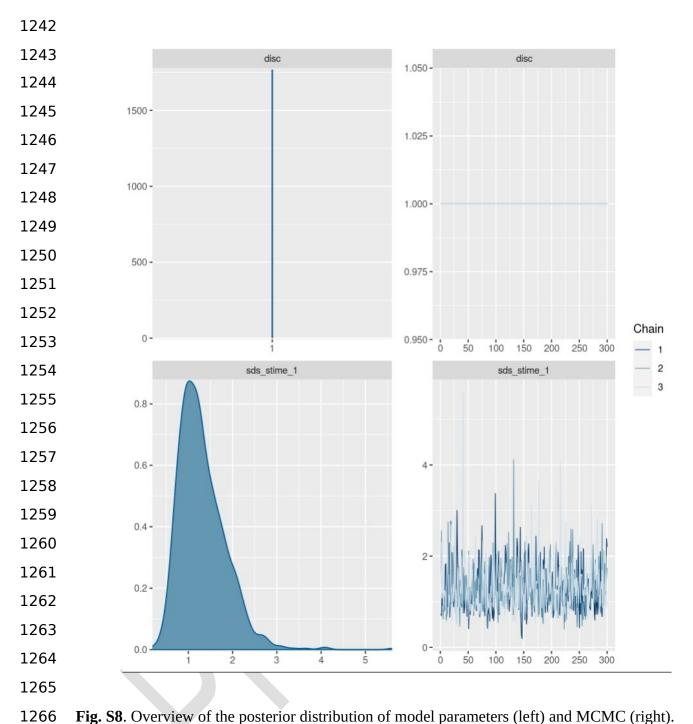


Fig. S8. Overview of the posterior distribution of model parameters (left) and MCMC (right).

Zero-altered gamma regression: Brodifacoum concentration

Table S3. Model comparison from leave-one-out cross-validation, representing theoretical expected log pointwise predictive density (ELPD) and their standard error (SE). Leave-one-out cross retained the level of anthropization of the site where they had been found. Splines follow the following nomenclature (Wood, 2017): "s" = thin plate spline, "cc" = cyclic cubic spline.

Model structure	ELPD ± S.E.
N. rodenticides ~ 1	-414.3 ± 15.9
N. rodenticides ~ anthropization	-410.5 ± 15.3
N. rodenticides ~ anthropization + sex	-410.3 ± 15.2
N. rodenticides ~ anthropization + sex + age class	-412.0 ± 15.5
N. rodenticides ~ anthropization + sex + s(lon, lat)	-411.6 ± 15.3
N. rodenticides \sim anthropization + sex + s(time, bs = "cc") + s(lon, lat)	-411.9 ± 15.5

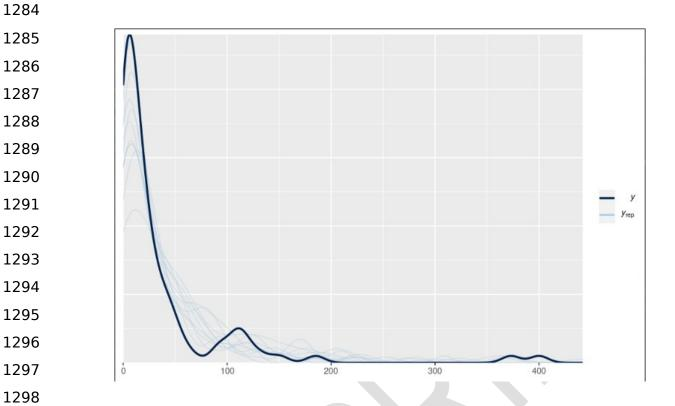


Fig. S9. Comparison between the empirical distribution of the data (y) with the distributions of simulated/replicated data from the posterior predictive distributions (y_{rep}). See: https://mc-stan.org/bayesplot/reference/PPC-distributions.html

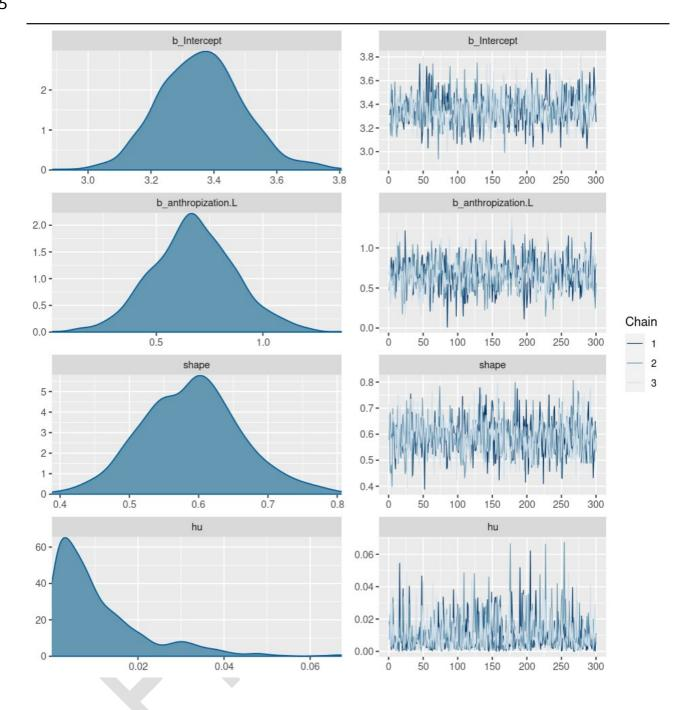


Fig. S10. Overview of the posterior distribution of model parameters (left) and MCMC (right).

Zero-altered gamma regression: Bromadiolone concentration

Table S4. Model comparison from leave-one-out cross-validation, representing theoretical expected log pointwise predictive density (ELPD) and their standard error (SE). Leave-one-out cross retained the time when wolves were found and the level of anthropization of the site where they had been found. Splines follow the following nomenclature (Wood, 2017): "s" = thin plate spline, "cc" = cyclic cubic spline.

Model structure	ELPD ± S.E.
N. rodenticides ~ 1	-467.9 ± 16.7
N. rodenticides ~ anthropization	-469.1 ± 17.5
N. rodenticides ~ anthropization + sex	-471.0 ± 17.2
N. rodenticides ~ anthropization + sex + age class	-471.8 ± 18.2
N. rodenticides ~ anthropization + s(lon, lat)	-468.4 ± 17.0
N. rodenticides ~ anthropization + s(time, bs = "cc")	-464.8 ± 17.2

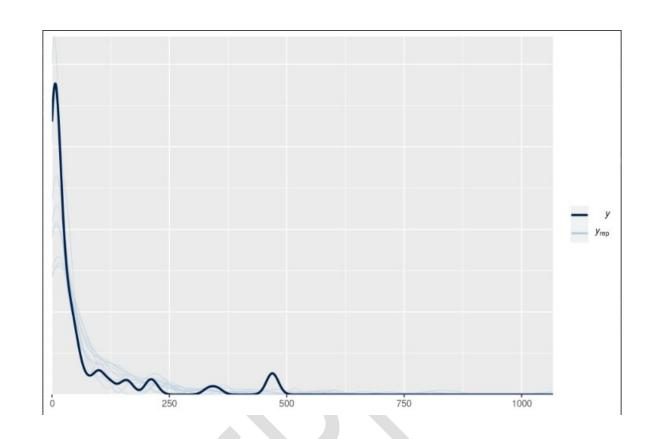


Fig. S11. Comparison between the empirical distribution of the data (y) with the distributions of simulated/replicated data from the posterior predictive distributions (y_{rep}). See: https://mc-stan.org/bayesplot/reference/PPC-distributions.html

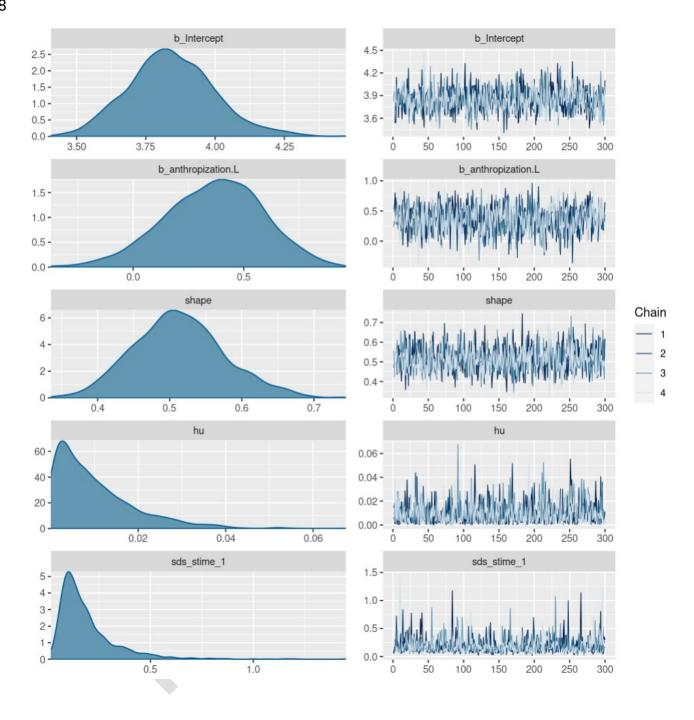


Fig. S12. Overview of the posterior distribution of model parameters (left) and MCMC (right).

Bernoulli regression

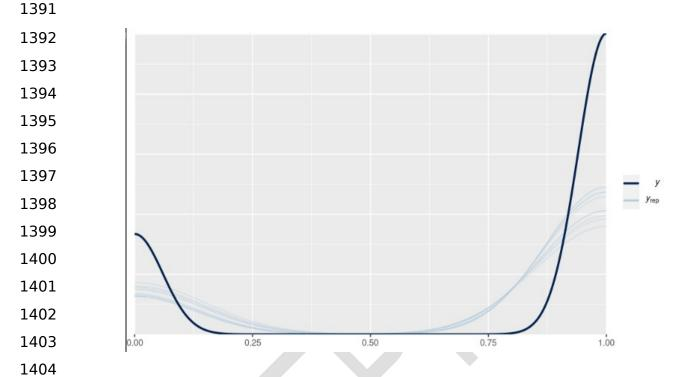


Fig. S13. Comparison between the empirical distribution of the data (y) with the distributions of simulated/replicated data from the posterior predictive distributions (y_{rep}). See: https://mc-stan.org/bayesplot/reference/PPC-distributions.html

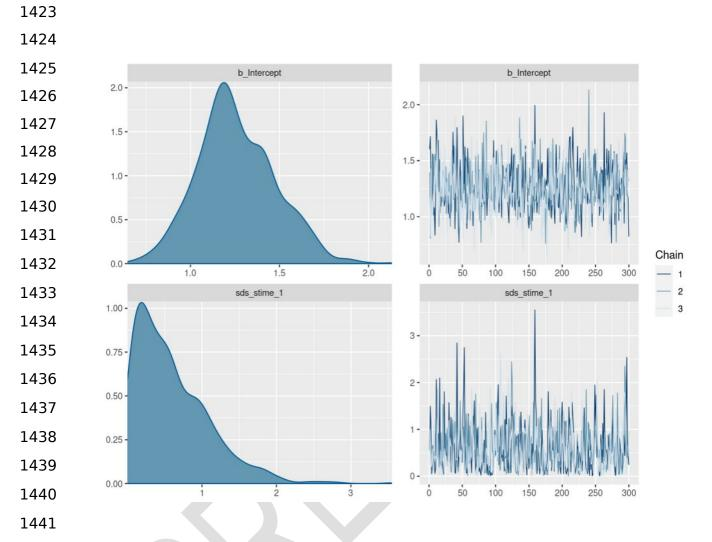


Fig. S14. Overview of the posterior distribution of model parameters (left) and MCMC (right).