### 1 Be prudent if it fits you well: male mate choice depends on male size in a Nephila spider

## 2 Pietro Pollo<sup>1</sup>, Danilo G. Muniz<sup>2</sup> & Eduardo S. A. Santos<sup>1</sup>

- 3 <sup>1</sup> BECO Lab, Department of Zoology, Institute of Biosciences, University of São Paulo, São
- 4 Paulo, SP, 05508-090, Brazil
- 5 <sup>2</sup> LAGE Lab, Department of Ecology, Institute of Biosciences, University of São Paulo, São
- 6 Paulo, SP, 05508-090, Brazil

### 7 Abstract

- 8 Male preference for high-quality females is expected to evolve when male reproductive potential
- 9 is restricted. However, when there is competition among males, some models predict the
- 10 evolution of assortative male mate choice, in which good competitors choose high quality
- 11 females while poor competitors choose lower quality females to avoid competition. In Nephila
- 12 *clavipes* spiders, males have limited sperm supply and fight for access to females. Here, using
- 13 field experiments in which males could choose among two available females, we tested whether
- 14 female quality and male size (a proxy of fighting ability) influence male decisions in *N. clavipes*.
- 15 We found that males choose their mates based on female size and female recent pairing status
- 16 (whether the female was accompanied by a male before the experiment). Importantly, male mate
- 17 choice varied with male size, as large males preferred larger females that were recently unpaired,
- 18 medium-sized males showed no preference, and small males preferred smaller, recently paired
- 19 females. Because all females appear to attract males, we predict that variation on male mate

- 20 choice attenuates sexual selection on females. Our findings confirm the prediction of variable 21 male mate choice when there is male-male competition and male reproductive potential is 22 restricted, a pattern that may be common, but hard to detect.
- 23 **Key-words:** male mate preference, mating tactics, intrasexual competition, fecundity, sperm24 competition.

### 26 Introduction

- 27 The Darwin-Bateman paradigm that underlies the traditional sexual selection theory posits that male reproductive potential is virtually unbounded, and male reproductive success is limited only 28 29 by female availability (reviewed in [1]). Thus, males are predicted to seek copulations with as 30 many females as possible, irrespective of female quality. This prediction assumes that copulation is virtually without costs for males, which is not necessarily true [2-4]. Several factors may 31 restrict male reproductive potential, such as sperm limitation [5–7], costly mate search [8,9], 32 33 provision of paternal care [10], provision of nuptial gifts to females [11], and sexual cannibalism by females [12]. These factors can limit the number of females a male can copulate with or 34 diminish the benefits of copulating with a high number of females. When male reproductive 35 36 potential is constrained, if there is variation in female quality (i.e., some females provide more fitness benefits than others to males), one would expect the evolution of male mate choice 37 [13,14].38
- Male mate choice is often based on the number or quality of offspring that a female can 40 produce [13,14]. In populations in which male mate choice occurs, males often choose females 41 based on their body size, as larger females typically possess more ova [6,13,15]. Moreover,

males may also use female social context as a mate choice criterion. For instance, the presence of another male with a female could influence male mating decisions due to two main reasons [16]. 43 First, in some mating systems a male accompanying a female may aggressively defend her from 44 other males, so that approaching an accompanied female would result in fighting with the 45 resident male, which may be energetically costly [17,18]. Second, even if a male manages to 46 access a recently accompanied female, he will probably face sperm competition, which can 47 decrease the benefit of copulating with that female, especially if there is first-male sperm 48 precedence [13]. Therefore, males generally prefer females that are not being guarded or that 49 have not mated recently (e.g., [19,20]). 50

51 Male mate choice is often associated with restricted male reproductive potential [13], absence of male-male competition (e.g., [21]) and high female availability [22]. However, male 52 mate choice can occur even when male intra-sexual competition is strong (e.g., [23]). Theoretical models predict that the occurrence of male-male competition is one of the mechanisms that can 54 generate variation in male mate choice [24–26]. By incorporating male-male competition, theoretical models predict that good competitors would prefer high quality females, whereas bad 56 competitors would prefer low quality females [24-26]. In this scenario, bad competitors would 57 be performing prudent mate choice (sensu [25]), in which low-quality males actively choose to 58 mate with low-quality females as a mechanism to avoid competition with other males (e.g., [27]). 59 60 Here, we investigate mate choice by males of the golden silk orb-weaver spider Nephila clavipes. In N. clavipes, adult males live on female webs and fight against male intruders to 61 monopolize access to the female [28]. Males of this species face high mating costs and severe 62 mate limitation for two main reasons. First, males suffer high mortality risk when traveling between female webs [29,30], and second, males are strongly sperm limited because

spermatogenesis ceases after maturation [31,32]. Also, Nephila clavipes males show great variation in body size: within a population, one male can be 20 times heavier than other males 66 (this study). Larger males possess higher fighting ability and are more effective in guarding a 67 female [33]. Moreover, adult females in this species vary widely in body size, which is correlated 68 with fecundity [34,35]. Females are also polyandrous, so that there is risk of sperm competition 69 [29], a factor that should influence males' mating decisions. We expect N. clavipes males to 70 perform male mate choice, because their reproductive potential is severely restricted and females 71 vary in quality. Additionally, it is also possible that N. clavipes males vary in their choosiness according to body size, because there is male-male competition for access to females and male body size is correlated with their competitive ability. 74

In this study, we performed field experiments to investigate male mate choice in *N. clavipes*. In these experiments, we tested whether female quality and male fighting ability (*i.e.*, size) influence the likelihood that a male would choose a given female. We have two alternative hypotheses. Because all males suffer high mating costs, our first hypothesis is that all males are equally choosy and select high quality females. However, considering the strong competition among males, our second hypothesis is that male mate choice varies according to male competitive ability, so that the most competitive males prefer high-quality females, whereas the least competitive males would prefer low-quality females, while males with average competitive ability would likely be non-choosy.

84

### 85 Material and methods

86 Study species

In our study site, *N. clavipes* is univoltine (*i.e.*, one generation per year) and its reproductive season begins in December and ends in June (P.P. pers. obs.). Females live for three to four months as adults [36], and then take 30 to 40 days to lay their first clutch after their last moult. Adult males live considerably less than females (ca. three weeks after the last moult) and stop constructing their own webs to search for sexual partners [37]. In our study population, males can visit up to six female webs during their lives (Del Matto and Santos, pers. obs.). However, as males have a limited sperm supply [32], it is probable that they can only fertilize a few females. In some cases, males can become monogynous if they use all their sperm with one female [36].

95

96 Study site and maintenance of study animals

We conducted our experimental trials (see details below) on the webs of female N. clavipes 97 occurring naturally on the gardens surrounding the Zoology Department building in the campus of the University of São Paulo, in São Paulo, Brazil (23.564° S, 46.729° W). We conducted the 99 experiments in two consecutive reproductive seasons (March to May 2017; February and March 100 2018). Early in both seasons (December and January), we collected immature males on the 101 gardens and kept these males in the laboratory until sexual maturation to use them in the 103 experimental trials. Males were individually kept in 250 ml plastic cups in controlled conditions (14h:10h light/dark photoperiod, 25° C) on a diet of *Drosophila* flies. We provided three flies and sprayed the male spiders with water every two days. All cups had their tops covered with 105 106 fine mesh and the inside of the cups was roughened to facilitate climbing of the spiders and silk attachment. We recorded the date of the last moult of each male.

108 Female quality proxies and morphometric measurements

109 We use the term "female quality" to refer to the fitness output that a male gains when mating with a female. Thus, female quality can be influenced by both female phenotypic traits and the 110 female's social context. Here, we evaluated female quality using two independent proxies: 111 112 female body size and recent pairing status (i.e., if she had a male in her web prior to the mate choice experiment). Female body size is positively related to fecundity [34,35]. Consequently, 113 female body size is positively related to female quality. Moreover, because body size does not 114 change after maturation in this species, female body size represents an intrinsic and fixed 115 component of female quality. On the other hand, female pairing status (whether a female is 116 accompanied by a male or not) can vary throughout female adult life, as males come and go from 117 females' webs. We assume that recently paired females were of lower quality, because from the 118 point of view of an approaching male, a recently paired female represents two disadvantages: a 119 120 possible fight with the resident male and a greater risk of sperm competition due to probable recent copulation. As males deposit their own silk on the female web, an approaching male may 121 perceive chemical cues of the presence of a competitor male, even if the competitor is not there 122 123 anymore [20].

To assess female body size, we photographed each female on the day of the beginning of each trial (a ruler was placed by the female for scale). We used these photographs to measure female cephalothorax width (mm) using the software ImageJ (US National Institutes of Health, Bethesda, MD, http://imagej.nih.gov/ij). We assessed female recent pairing status by recording whether there was at least one male on each female's web immediately before we started each trial. We note that the variable recent pairing status is different from reproductive status. We did not collect systematic data about each female's mating history, thus we cannot infer whether unpaired females were virgin. In fact, it is highly likely that all of the females used in our

experiments had already copulated at least once before the trials. Hence, what we classified as "recently unpaired females" did not have any male on their web on the day of the beginning of trials, but possibly copulated before. To estimate male fighting ability (positively related to male body size; [33]), we measured body mass of focal males that were used in our experiments using a digital scale (to the nearest 0.1 mg) on the day of the beginning of each experimental trial.

# Male mate choice experiment

To investigate male mate choice in N. clavipes, we conducted a field experiment in which we allowed virgin adult males to choose between two females that differed in body size. Focal 139 females could also differ regarding their recent pairing status. Females often build their webs 140 intertwined to other female webs (i.e., aggregated webs; [38]), and we used these natural aggregations to conduct our trials. For each trial, we selected two females that had their webs 142 close to one another and that shared at least one silk-thread. We individually marked these females on the dorsal side of their abdomen with water-based paint (Ziggs' Posterman markers) 144 in order to identify them during the trial. We also removed any males that were on the webs prior to the beginning of the trials, so the males being tested (hereafter, focal males) would be in a scenario free of competition. However, because males deposit their own silk on the female web [20], we assume that focal males can detect the cues of previous males in the web. 148

Before we started each trial, we placed the focal male in a plastic container to carry him
from the lab to the trial site. We initiated each trial by placing a wooden stick in the container so
that the focal male could climb it, leading the male to an intersection of silk-threads connecting
the webs of the two females. We evaluated male choice in two moments. We assessed the *initial*male choice by recording to which female the male moved towards within 15 minutes after the
focal male reached the intersection of silk-threads (*i.e.*, beginning of the experiment). Our total

sample size for the initial choice trials was 73; both focal females had the same recent pairing 156 status in 51 trials, whereas focal females differed in recent pairing status in the remaining 22 trials. We only considered that a male made a choice when he moved at least 30 cm towards one 157 158 of the females. We chose this distance arbitrarily because males would often stop moving and consequently would take a long time to reach a female web, especially in windy days. Our 159 methodology is very similar to most investigations on male mate choice in spiders that are 160 conducted in laboratory conditions and mainly evaluate male decisions at a single moment using 161 female silk (e.g., [39–41]). However, because we conducted the experiment in the field, in which female web construction date was not manipulated, and to account for possible manipulation stress on focal males, we also decided to assess male choice at a posterior moment. Thus, on the following day (16 to 22 hours after the beginning of the trial), we observed the *late male choice* 165 by noting which female the male was guarding. Our total sample size for the late choice trials was 30; both focal females had the same recent pairing status in 18 trials, whereas focal females 167 differed in recent pairing status in the remaining 12 trials. The decrease in sample size (72 to 30 168 trials) is because we only considered late male choice trials as valid when both experimental 169 females were present on the original trial site on their individual web and the webs were still 170 connected to one another. Moreover, we excluded from our analyses trials in which nonexperimental males (i.e., other than the focal male) were present with any of the experimental 172 females, as they could influence the focal male mating decisions.

# 174 Statistical analysis of male mate choice experiment

We investigated whether male mate choice in *N. clavipes* depends on female cephalothorax width, female recent pairing status and male body mass by testing two alternative predictions. We used male body mass as a continuous variable in all of our analyses. However,

178 we use categorical terms of this continuum (i.e., high, medium, and low body mass males) simply as a way to better explain our predictions. Our first prediction is that all males, regardless 179 of body mass, due to their high mating costs will pair preferentially with recently unpaired 180 females with wider cephalothorax. Alternatively, our second prediction is that male body mass 181 influences male mate choice in a way that high body mass males pair preferentially with recently 182 unpaired females with wider cephalothorax, medium body mass males are unselective regarding 183 female cephalothorax width and recently pairing status, and low body mass males pair 184 preferentially with recently paired females with narrower cephalothorax (the opposite choice of 185 heavy males). The reasoning being that as male body mass increases, so does male capacity to 186 monopolize their mates by fighting off intruders, leading to exclusive paternity with a female. 187

We tested these predictions using a modified version of the model proposed by [42], 188 189 which is a statistical model of comparative mate choice (i.e., it assumes that the choosing individuals perform their decisions by comparing at least two available options). The response 190 variable of the model was the identity of the chosen female, and the predictors included 191 192 characteristics of focal males and of the females available in each trial. Therefore, we built our statistical model based on three main assumptions: (1) that males performed choice by 193 comparing the two available females; (2) that males can assess female size and recent pairing status; and (3) that pairing decisions can be influenced by the traits of the available females and 195 male selectivity, whereas male selectivity can be influenced by male traits. We included two 196 197 female traits in the model: cephalothorax width (continuous) and pairing status (categorical: recently paired or recently unpaired, see details in the "Female quality proxies and morphometric 198 measurements" section above). Hence, the preferences of a male are represented by two 199 selectivity values:  $S_1$ , selectivity for female cephalothorax width; and  $S_2$ , selectivity for female 201 recent pairing status. Positive  $S_1$  values represent preference for females with wider 202 cephalothorax, while negative values represent preference towards females with narrower 203 cephalothorax. Similarly, positive  $S_2$  values represent preference towards previously unpaired 204 females, whereas negative  $S_2$  values represent preference for previously paired females. In both 205 cases, a value of zero represents no male choice.

Given that we hypothesized that male body size could influence their pairing decisions, 207 we assumed that both  $S_1$  and  $S_2$  were functions of male body mass. Additionally, although we 208 had no reasons to expect differences in male choosiness between years, we added the season in 209 which each trial was conducted as a predictor in the models to control for this potential source of 210 variation (parameters C and F below). Given all that, we calculated  $S_1$  and  $S_2$  values for each 211 male with the following equations:

$$S_{1(i)} = A + B * m_{(i)} + C * y_{(i)}$$
(Eq. 1)

$$S_{2(i)} = D + E * m_{(i)} + F * y_{(i)}$$
(Eq. 2)

214215

Where  $m_{(i)}$  is the mass of male i and  $y_{(i)}$  is the season in which the trial was conducted, and A, B, C, D, E, and F are the model parameters (that we needed to fit). Given these selectivity values, the probability  $P_{(i,j)}$  that a male i will choose female j, in a trial with females j and k, is a function of  $S_{I(i)}$ ,  $S_{2(i)}$  and the values of female cephalothorax width f, and female recent pairing status g of both females. The probability  $P_{(i,j)}$  was calculated as follows:

221

$$P_{(i,j)} = \frac{\exp(S_{1(i)} * f_{(j)} + S_{2(i)} * g_{(j)})}{\exp(S_{1(i)} * f_{(j)} + S_{2(i)} * g_{(j)}) + \exp(S_{1(i)} * f_{(k)} + S_{2(i)} * g_{(k)})}$$
(Eq. 3)

223224

Whereas the probability that the male will choose female k is calculated as  $P_{(i,k)} = 1 - P_{(i,j)}$ .

225 The model parameters can be interpreted as follows. On equation 1, the intercept A 226 represents general male choice regarding female cephalothorax width, in which positive values represent higher general male choice for females with wider cephalothorax. Whereas, the slope B 227 228 represents how male choice for wider female cephalothorax increases with male body mass, in which positive values represent greater preference intensity for wider female cephalothorax as 229 male body mass increases. Similarly, in equation 2, the intercept D represents general male 230 231 choice regarding female recent pairing status, in which positive values represent higher preference for recently unpaired females. The slope E represents how male choice for recently unpaired females increases with male body mass, in which positive values represent greater preference intensity for recently unpaired females as male body mass increases. The relationship 234 between our alternative predictions and the values of these parameters is summarized in Table 1. 235 Our analysis allowed coefficient values that would represent additional scenarios, not included in 237 the predictions. For example, it would be possible to find that all males do prefer females with wider cephalothorax and that greater male body mass increases selectivity. However, we did not 238 239 have a priori theoretical reasons to expect these other possibilities.

240

Table 1. Summary of the predictions investigated in this study and their relationship with model parameter values. Columns two, three, and four represent male selectivity regarding female cephalothorax width and female recent pairing status according to male body mass. Positive selectivity represents preference for recently unpaired females with wider cephalothorax, zero selectivity represents no preference and negative selectivity represents preference for recently paired females with narrower cephalothorax. The fifth and sixth columns represent the expected values of model parameters according to each alternative prediction (see text for details).

Prediction	Selectivity of high body mass males	Selectivity of medium body mass males	Selectivity of small body mass males	Coefficients A and D	Coefficients B and E
1 - all males equally choosy	Positive	Positive	Positive	Positive	Zero
2 - variable male mate choice	Positive	Zero	Negative	Zero	Positive

We implemented the model using the *stan* modelling language [43] and fit the models by Markov-Chain Monte-Carlo (MCMC) using a Bayesian framework in the software R 3.4.1 [44] using the package *rstan* [45]. Prior to model fitting we standardized all continuous predictor variables (male body mass and female cephalothorax width) to zero mean and then divided by two times its standard deviation (following [46]). Binary variables (recent pairing status and season) were set as 0 (recently paired females and 2017) and 1 (recently not paired females and 2018), respectively. For each model, we ran three MCMC chains with 10,000 iterations each, plus 10,000 burn-in iterations. We adopted *Stan*'s standard uninformative improper priors. For more details on model fitting, please see the tutorial in [42]. We evaluated convergence of the chains by inspecting R values (all < 1.01) and visually inspecting the chains for each parameter in our model (Supplementary Figures 1 and 2). Because we centred and scaled all predictor variables, coefficients can be interpreted as estimates of effect size. We considered coefficients to be different than zero when 95% credible intervals (95% CI) did not overlap zero.

### 263 Results

In all trials, focal males successfully chose one of the two females available within 15 minutes. On average, males took  $2.36 \pm 3.16$  minutes (mean  $\pm$  SD) to make this initial decision, depositing their own silk where they went. In the initial male mate choice trials, we found little

evidence that male decision was influenced by female cephalothorax width, the previous presence of male partners or the experimental males' own body mass (Figure 1). This means that initial male decisions, upon encountering a female web, did not support any of our predictions.

In the late male choice trials, we found evidence that male pairing decision was influenced by female cephalothorax width, recent pairing status and male body mass (Figures 2 and 3). We found that greater than average male body mass increased the pairing probability with females of wider cephalothorax and that were unpaired before the trial (Figure 2). Additionally, smaller than average male body mass increased the pairing probability with females of narrower cephalothorax and that were paired before the trial (Figure 2). These results support our second prediction that male mate choice is assortative. We found little evidence of differences in male mate choice when trials were conducted on different seasons (Figures 1 and 2).

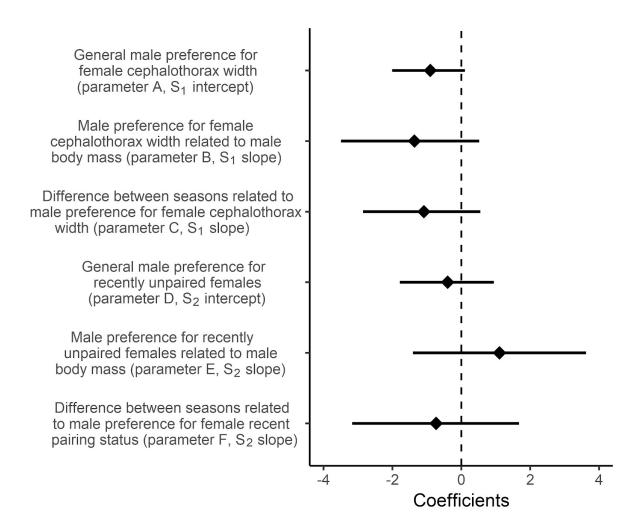


Figure 1. Results of the multinomial model investigating initial male mate choice (*i.e.*, which female thread the experimental male climbed) in *Nephila clavipes*. Points and segments represent mean estimated parameter value and 95% credible interval. See details about what each parameter represents in the *Statistical analysis of male mate choice experiment* section.

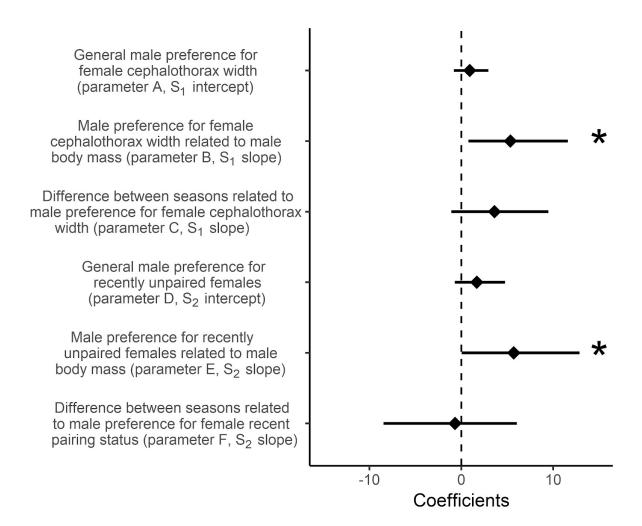
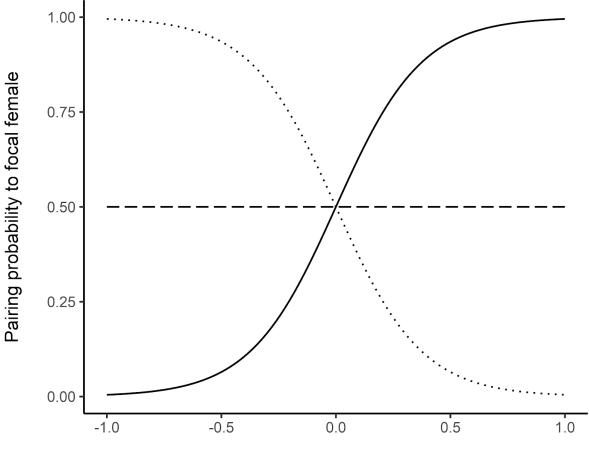


Figure 2. Results of the multinomial model to investigate late male mate choice (*i.e.*, which female the focal male was guarding after 16 to 22 hours of the beginning of the experiment) in Nephila clavipes. Points and segments represent mean estimated parameter value and 95% credible interval. Stars highlight the model parameters for which the 95% credible interval did not overlap zero. See details about what each parameter represents in the Statistical analysis of male mate choice experiment section.



Focal female standardized cephalothorax width (2σ)

Figure 3. Pairing probability of a male with a focal female depending on male body mass and focal female cephalothorax width. In this scenario, a male may choose between the focal female and another female of standardized cephalothorax width of zero value (*i.e.*, an average-sized female). Moreover, females do not differ in previous pairing status in this scenario. The probability that a high body mass male (solid line) will pair with the focal female increases as focal female cephalothorax width increases. In contrast, the probability that a low body mass male (dotted line) will pair with the focal females decreases as focal female cephalothorax width increases. The probability that medium body mass males (dashed line) will pair with the focal female does not depend on focal female cephalothorax width and is always 50% (random). We

303 used coefficient values in which 95% credible interval did not overlap zero in the late male mate 304 choice model to estimate the predicted values displayed in this figure.

305

321

323

324

### 306 Discussion

307 In this study, we tested whether female quality and male fighting ability (i.e., body size) would 308 influence male pairing decisions in the golden silk orb-weaver spider Nephila clavipes. Using 309 field experiments, we found little evidence that, on a first moment (i.e., when males are first exposed to silk threads of different female webs), males exert mate choice. However, after a 310 period of a few hours, we found evidence that males express mate choice based on their own fighting ability in an assortative manner. For instance, large males were more likely to guard the 312 larger female among those available. Also, when females differed in their recent pairing status, 314 large males preferred to guard the female that had not been paired to other male recently. Small males, on the other hand, were more likely to guard the smaller female, and also, when given an 316 option, preferred a previously paired female to the one that was not recently guarded by other male. Medium-sized males, however, guarded females randomly regarding female size and 318 female previous pairing status. Therefore, our results indicate that there is variation in male mate choice with small males showing preference patterns opposite to the large males, while medium-320 sized males showed no mating preferences.

Our experimental design allowed us to investigate whether male mate choice for female traits occurred shortly after males encountered a pair of females or whether males need more time to access females once they encounter them. We found differences in male mate choice along the duration of trials, in which males were initially indifferent to the female traits we evaluated, but later expressed mate choice depending on their own size. Males of many spider

326 species can access female information through silk strands produced by females (reviewed in 327 [39]). For instance, [40] found, with laboratory experiments, that N. clavipes males can distinguish females that are closer to oviposition using only cues present in female silk. 328 329 However, because we conducted our experiments in the field, males might have been subjected to naturally occurring confounding factors that are absent in laboratory experiments. For 330 example, as we did not have information on when females built their webs, it is possible that males chose more recently weaved threads due to their fresher chemical cues. Furthermore, 332 because females occasionally take over webs from other females (P.P. pers. obs.), silk components may not be reliable cues to inform the quality of a resident female. Therefore, N. clavipes males may need time to evaluate female quality in a natural situation by gathering 335 information on female quality from vibrational cues or from cuticular pheromones [47]. This 336 337 may explain why we found male mate choice only after males approached females and had time to collect more information on their quality. Generally, animals gather information on mate 338 quality using multisensory cues [48], but several mate choice investigations allow only one 339 340 sensory input information to focal individuals (e.g., insects: [49]; fish: [50]). Thus, our findings highlight the importance of using experimental designs that assess choice in more than one 341 moment and that allow males to receive multisensory female cues in a proper time frame.

343 Traditional mate choice literature predicts that when individuals express mate preference, 344 they should invariably choose high quality mates [51]. Yet, empirical studies that found intra-345 population variation on mate choice have been accumulating [52]. Among several factors that 346 may promote mate choice variation, theoretical models (*e.g.*, [24–26]) identified that intrasexual 347 competition may be a critical influence on male mate choice variation. Here, we found that *N*. 348 *clavipes* males differ in the direction and intensity of their mate choice according to their own 349 size. Only large males behaved according to what is generally predicted by the traditional mate 350 choice literature: these males chose larger females that had not been recently paired. Whereas 351 small males preferred smaller females that had been recently paired to other males. Why should 352 these less competitive males choose lower quality females? If males invariably choose to copulate with high quality females, these females would probably mate multiply, and males 353 would probably share the paternity of the eggs. Consequently, the advantage of copulating with 354 high quality females over low quality ones would be reduced. Thus, mate choice for higher 355 quality females is only advantageous if the choosing male can effectively guard the female and 356 increase his likelihood of siring most of her offspring. In N. clavipes, guarding efficiency is 357 positively related to male size [33]. Therefore, the larger the male, the greater is the likelihood 358 that he receives the benefits of mating with a high quality female. 359

360 Nephila clavipes males can guard only one female at a time, which means that lower quality females would become available as large males are busy guarding high quality females. 361 Thus, the most profitable tactic for small males may be to choose lower quality females, as a way 362 363 to avoid competition with other males (i.e., prudent mate choice; [25]). This rationale is supported by theoretical models that explore the influence of male competitive ability on male 364 mate choice, which usually focus on the extremes of male phenotypes using two male categories (e.g., high/low quality in [24]; large/small in [25]; high/low competitive ability in [26]). Our 366 results on the choice expressed by males of extremes sizes (large/small) match the assortative choice predicted by these theoretical studies under certain parameters. However, these models do 368 not clarify what is expected of average competitors. Here, we found that N. clavipes medium-369 sized males are unselective regarding female quality. Following the rationale that competitive ability determines whether males prefer or avoid high-quality females, medium-sized males 372 stand in the middle. That is, because medium-sized males are displaced by half of their competitors, they may gain the advantages of pairing with high-quality females sometimes, but not frequently enough to promote preference nor rarely enough to promote avoidance to these 374 375 females. On the other hand, it would be interesting to explore whether males express consistent preference for a particular female phenotype. This is because our findings that medium-sized 376 males are not selective towards female body size could also be explained by individual variation 377 among medium-sized males. Overall, our results match precisely the results of a theoretical study 378 on mutual mate choice in a scenario in which females are weakly sperm limited, female mating 379 costs are low and male mating costs are high (see Figure 2 in [53]). Surprisingly, [53] did not 380 consider pre-copulatory aggression explicitly in their model, revealing that our findings may also 381 be justified with other features, such as sperm competition. 382

383

384

385

386

387

388

389

390

391

392

We found that the smaller the male, the greater is the probability that he chooses females that were recently being guarded by another male. It is possible that choosing recently paired females is a mechanism that decreases the risk of being displaced by larger males (in addition to preferring small females). Males using this strategy would copulate mostly with non-virgin females, and therefore would share the paternity of the offspring. This choice for recently paired females could indicate that smaller males tend to employ a sneaking tactic, in which the male stays on the periphery of a guarded female's web and attempts to copulate unnoticed by the guarding male [28]. In this scenario, smaller males would be interpreting the cues of male presence as a sign that the female is currently being guarded, and would be choosing to be sneakers rather than guardians. Although we do not know how successful this strategy can be, small males appear to get less attention from guarding males when compared to large males (P.P. 393 pers. obs.). In any case, males are apparently employing different mating tactics depending on their own body size. Here, we only observed their pairing decisions, but males of different fighting abilities may also differ in tactics regarding female search, sperm allocation, and mate guarding tactics. Small males may compensate the lower quality of their partners by being more promiscuous. If that is the case, we would expect that male size is also (i) negatively related to movement between female webs, as a strategy to copulate with more females, and (ii) negatively related to investment in each female, in terms of sperm allocation and mate-guarding time.

401 Our results show that males similarly consider female size and female social context when choosing their mates. The combination of these two variables makes it difficult to estimate 402 female quality in certain scenarios (e.g., a recently paired large female may be of similar quality 403 to a not recently paired small female). Hence, a simple assortative pairing pattern by body size 404 alone may not necessarily occur in natural conditions. Furthermore, our results indicate that all 405 406 females, regardless of size, are able to attract males to mate, although it seems that they attract more males of a particular fighting ability than randomly expected. Thus, even though male mate 407 choice can generate sexual selection on females and even favor the evolution of female sexual 408 409 ornaments (e.g., [54]), variation in male mate choice may attenuate sexual selection on females, especially if some males perform prudent mate choice. Therefore, scenarios of variable male 410 mate choice may be common, but hard to detect. Detection of variation in male mate choice is made difficult by two main reasons: (1) it generates weak or no sexual selection on females and 412 (2) it requires specific experimental and statistical protocols (as the ones we employed here). We argue that variation in male mate choice may be relatively common, as theory predicts that it will 414 evolve in populations in which mating is costly for males and there is strong intrasexual competition among males [24–26]. These conditions occur in N. clavipes, and may also be met by other species in which males cannot monopolize groups of females, so that these males are 418 continuously searching for new mates, or in mating systems in which males can guard a single
419 female at a time. Such non-territorial mating systems are less studied than territorial ones, but are
420 the most common among animals [55]. Therefore, future studies employing an experimental
421 protocol similar to ours may discover that variation in male mate choice is very common in
422 natural populations.

423

# 424 Acknowledgements

- 425 We thank Paulo E. C. Peixoto and Vinícius M. Caldart for feedback on the manuscript. We are
- 426 thankful for comments and discussion on the development of this project by Glauco Machado,
- 427 Cristiane H. Millán and Gustavo Requena. We also thank Clare C. Rittschof and Shakira
- 428 Quiñones for tips on *Nephila* handling and maintenance in the lab.

429

## 430 Funding

- 431 This study was supported by National Geographic Society (#WW-083ER-17), Brazil's
- 432 Coordination of Superior Level Staff Improvement (CAPES; Finance Code 001) and Brazil's
- 433 National Council for Scientific and Technological Development (CNPq).

### 434 References

- 435 1. Parker GA, Pizzari T. 2015 Sexual selection: the logical imperative. In *Current*
- 436 perspectives on sexual selection (ed T Hoquet), pp. 119–164. Amsterdam: Springer,
- 437 Dordrecht. (doi:10.1007/978-94-017-9585-2 7)

- 438 2. Dewsbury DA. 2005 The Darwin-Bateman paradigm in historical context. *Integr. Comp.*
- 439 *Biol.* **45**, 831–837. (doi:10.1093/icb/45.5.831)
- 440 3. Tang-Martinez Z, Ryder TB. 2005 The problem with paradigms: Bateman's worldview as
- a case study. *Integr. Comp. Biol.* **45**, 821–830. (doi:10.1093/icb/45.5.821)
- 442 4. Tang-Martinez Z. 2016 Rethinking Bateman's principles: challenging persistent myths of
- sexually reluctant females and promiscuous males. *J. Sex Res.* **53**, 532–559.
- 444 (doi:10.1080/00224499.2016.1150938)
- Dewsbury DA. 1982 Ejaculate cost and male choice. Am. Nat. 119, 601–610.
- 446 (doi:10.2307/2461181)
- 447 6. Wedell N, Gage MJG, Parker GA. 2002 Sperm competition, male prudence and sperm-
- limited females. *Trends Ecol. Evol.* **17**, 313–320. (doi:10.1016/S0169-5347(02)02533-8)
- Perry JC, Sirot L, Wigby S. 2013 The seminal symphony: how to compose an ejaculate.
- 450 *Trends Ecol. Evol.* **28**, 414–422. (doi:10.1016/j.tree.2013.03.005)
- 451 8. Kasumovic MM, Bruce MJ, Herberstein ME, Andrade MCB. 2007 Risky mate search and
- mate preference in the golden orb-web spider (*Nephila plumipes*). Behav. Ecol. 18, 189–
- 453 195. (doi:10.1093/beheco/arl072)
- 454 9. Lane JE, Boutin S, Speakman JR, Humphries MM. 2010 Energetic costs of male
- reproduction in a scramble competition mating system. *J. Anim. Ecol.* **79**, 27–34.

- 456 (doi:10.1111/j.1365-2656.2009.01592.x)
- 457 10. Berglund A, Rosenqvist G, Svensson I. 1989 Reproductive success of females limited by
- 458 males in two pipefish species. *Am. Nat.* **133**, 506–516. (doi:10.1086/284932)
- 459 11. Cratsley CK, Rooney JA, Lewis SM. 2003 Limits to nuptial gift production by male
- 460 fireflies, *Photinus ignitus. J. Insect Behav.* **16**, 361–370. (doi:10.1023/A:1024876009281)
- 461 12. Andrade MCB. 1996 Sexual selection for male sacrifice in the Australian redback spider.
- 462 *Science* **271**, 70–72. (doi:10.1126/science.271.5245.70)
- 463 13. Bonduriansky R. 2001 The evolution of male mate choice in insects: a synthesis of ideas
- and evidence. *Biol. Rev.* **76**, 305–339. (doi:10.1017/s1464793101005693)
- 465 14. Edward DA, Chapman T. 2011 The evolution and significance of male mate choice.
- 466 Trends Ecol. Evol. **26**, 647–654. (doi:10.1016/j.tree.2011.07.012)
- 467 15. Arnaud L, Haubruge E. 1999 Mating behaviour and male mate choice in *Tribolium*
- 468 *castaneum* (Coleoptera, Tenebrionidae). *Behaviour* **136**, 67–77.
- 469 (doi:10.1163/156853999500677)
- 470 16. Mautz BS, Jennions MD. 2011 The effect of competitor presence and relative competitive
- ability on male mate choice. *Behav. Ecol.* **22**, 769–775. (doi:10.1093/beheco/arr048)
- 472 17. Austad BYSN. 1983 A game theoretical interpretation of male combat in the bowl and
- doily spider (Frontinella pyramitela). Anim. Behav. 31, 59–73. (doi:10.1016/S0003-

- 474 3472(83)80173-0)
- 475 18. Kelly CD. 2006 Fighting for harems: assessment strategies during male e male contests in
- 476 the sexually dimorphic Wellington tree weta. *Anim. Behav.* **72**, 727–736.
- 477 (doi:10.1016/j.anbehav.2006.02.007)
- 478 19. Schwagmeyer PL, Parker GA. 1990 Male mate choice as predicted by sperm competition
- in thirteen-lined ground squirrels. *Nature* **348**, 62–64. (doi:10.1038/348062a0)
- 480 20. Schneider JM, Lucass C, Brandler W, Fromhage L. 2011 Spider males adjust mate choice
- 481 but not sperm allocation to cues of a rival. *Ethology* **117**, 970–978. (doi:10.1111/j.1439-
- 482 0310.2011.01960.x)
- 483 21. Gwynne DT. 1981 Sexual difference theory: mormon crickets show role reversal in mate
- 484 choice. *Science* **213**, 779–780. (doi:10.1126/science.213.4509.779)
- 485 22. Dougherty LR, Shuker DM. 2015 The effect of experimental design on the measurement
- of mate choice: a meta-analysis. *Behav. Ecol.* **26**, 311–319. (doi:10.1093/beheco/aru125)
- 487 23. Bel-Venner MC, Dray S, Allainé D, Menu F, Venner S. 2008 Unexpected male
- choosiness for mates in a spider. *Proc. R. Soc. B Biol. Sci.* **275**, 77–82.
- 489 (doi:10.1098/rspb.2007.1278)
- 490 24. Fawcett TW, Johnstone RA. 2003 Mate choice in the face of costly competition. *Behav*.
- 491 *Ecol.* **14**, 771–779. (doi:10.1093/beheco/arg075)

- 492 25. Härdling R, Kokko H. 2005 The evolution of prudent choice. Evol. Ecol. Res. 7, 697–715.
- 493 (doi:10.1046/j.1461-0248.1999.00075.x)
- 494 26. Venner S, Bernstein C, Dray S, Bel-Venner M-C. 2010 Make love not war: when should
- less competitive males choose low-quality but defendable females? *Am. Nat.* **175**, 650–
- 496 661. (doi:10.1086/652432)
- 497 27. Wada S, Arashiro Y, Takeshita F, Shibata Y. 2010 Male mate choice in hermit crabs:
- 498 prudence by inferior males and simple preference by superior males. *Behav. Ecol.* 22,
- 499 114–119. (doi:10.1093/beheco/arq183)
- 500 28. Christenson TE, Goist KC. 1979 Costs and benefits of male-male competition in the orb
- weaving spider, *Nephila clavipes*. *Behav. Ecol. Sociobiol.* **5**, 87–92.
- 502 (doi:10.1007/bf00302697)
- 503 29. Vollrath F. 1980 Male body size and fitness in the web-building spider *Nephila clavipes*.
- 504 *Z. Tierpsychol.* **53**, 61–78. (doi:10.1111/j.1439-0310.1980.tb00733.x)
- 505 30. Vollrath F, Parker GA. 1992 Sexual dimorphism and distorted sex-ratios in spiders.
- 506 *Nature* **360**, 156–159. (doi:10.1038/360156a0)
- 507 31. Christenson TE. 1989 Sperm depletion in the orb-weaving spider Nephila clavipes
- 508 (Araneae, Araneidae). *J. Arachnol.* **17**, 115–118.
- 509 32. Michalik P, Rittschof CC. 2011 A comparative analysis of the morphology and evolution

- of permanent sperm depletion in spiders. *PLoS One* **6**, e16014.
- 511 (doi:10.1371/journal.pone.0016014)
- 512 33. Constant N, Valbuena D, Rittschof CC. 2011 Male contest investment changes with male
- body size but not female quality in the spider Nephila clavipes. Behav. Processes 87, 218–
- 514 223. (doi:10.1016/j.beproc.2011.04.003)
- 515 34. Head G. 1995 Selection on fecundity and variation in the degree of sexual size
- dimorphism among spider species (class Araneae). Evolution 49, 776–781.
- 517 (doi:10.2307/2410330)
- 518 35. Honěk A. 1993 Intraspecific variation in body size and fecundity in insects: a general
- relationship. *Oikos* **66**, 483–492. (doi:10.2307/3544943)
- 520 36. Christenson TE, Cohn J. 1988 Male advantage for egg fertilization in the golden orb-
- 521 weaving spider (*Nephila clavipes*). J. Comp. Psychol. **102**, 312–318. (doi:10.1037/0735-
- 522 7036.102.4.312)
- 523 37. Brown SG. 1985 Mating behavior of the golden-orb-weaving spider, *Nephila clavipes*: II.
- Sperm capacitation, sperm competition, and fecundity. J. Comp. Psychol. 99, 167–175.
- 525 (doi:10.1037/0735-7036.99.2.167)
- 526 38. Robinson MH, Mirick H. 1971 The predatory behavior of the golden-web spider *Nephila*
- 527 clavipes (Araneae: Araneidae). Psyche (Stuttg) 78, 123–139. (doi:10.1155/1971/57182)

- 528 39. Gaskett AC. 2007 Spider sex pheromones: emission, reception, structures, and functions.
- 529 *Biol. Rev.* **82**, 27–48. (doi:10.1111/j.1469-185X.2006.00002.x)
- 530 40. Rittschof CC. 2011 Mortality risk affects mating decisions in the spider *Nephila clavipes*.
- 531 *Behav. Ecol.* **22**, 350–357. (doi:10.1093/beheco/arq222)
- 532 41. Schneider JM, Zimmer SM, Gatz AL, Sauerland K. 2016 Context- and state-dependent
- male mate choice in a sexually cannibalistic spider. *Ethology* **122**, 257–266. (doi:10.1111/
- 534 eth.12466)
- 535 42. Muniz DG, Santos ESA, Guimarães PR, Nakagawa S, Machado G. 2017 A multinomial
- network method for the analysis of mate choice and assortative mating in spatially
- 537 structured populations. *Methods Ecol. Evol.* **8**, 1321–1331. (doi:10.1111/2041-
- 538 210X.12798)
- 539 43. Carpenter B et al. 2017 Stan: a probabilistic programming language. J. Stat. Softw. 76, 1–
- 540 32. (doi:10.18637/jss.v076.i01)
- 541 44. R Core Team. 2017 R: a language and environment for statistical computing.
- 542 45. Stan Development Team. 2018 RStan: the R interface to Stan.
- 543 46. Gelman A. 2008 Scaling regression inputs by dividing by two standard deviations. *Stat.*
- 544 *Med.* **27**, 2865–2873. (doi:10.1002/sim.3107)
- 545 47. Robinson MH. 1982 Courtship and mating behavior in spiders. *Annu. Rev. Entomol.* 27,

- 546 1–20. (doi:10.1146/annurev.en.27.010182.000245)
- 547 48. Rowe C. 1999 Receiver psychology and the evolution of multicomponent signals. *Anim*.
- 548 *Behav.* **58**, 921–931. (doi:10.1006/anbe.1999.1242)
- 549 49. Goubault M, Burlaud R. 2017 Do males choose their mates in the lekking moth Achroia
- 550 *grisella*? Influence of female body mass and male reproductive status on male mate
- 551 choice. *Insect Sci.* **25**, 861–868. (doi:10.1111/1744-7917.12471)
- 552 50. Gasparini C, Serena G, Pilastro A. 2013 Do unattractive friends make you look better?
- Context-dependent male mating preferences in the guppy. *Proc. R. Soc. B Biol. Sci.* **280**,
- 554 20123072. (doi:10.1098/rspb.2012.3072)
- 555 51. Andersson M. 1994 Sexual selection. Princeton, New Jersey: Princeton University Press.
- 556 52. Jennions MD, Petrie M. 1997 Variation in mate choice and mating preferences: a review
- of causes and consequences. *Biol. Rev.* **72**, 283–327. (doi:10.1111/j.1469-
- 558 185X.1997.tb00015.x)
- 559 53. Puurtinen M, Fromhage L. 2017 Evolution of male and female choice in polyandrous
- 560 systems. *Proc. R. Soc. B Biol. Sci.* **284**, 20162174. (doi:10.1098/rspb.2016.2174)
- 561 54. Amundsen T, Forsgren E. 2003 Male preference for colourful females affected by male
- size in a marine fish. *Behav. Ecol. Sociobiol.* **54**, 55–64. (doi:10.1007/s00265-003-0593-4)
- 563 55. Herberstein ME, Painting CJ, Holwell GI. 2017 Scramble competition polygyny in

564	terrestrial arthropods. In Advances in the study of behavior (eds M Naguib, J Podos, LW
565	Simmons, L Barrett, SD Healy, M Zuk), pp. 237–295. Cambridge, Massachusetts:
566	Elsevier. (doi:10.1016/bs.asb.2017.01.001)
567	