1	The dark web trades wildlife, but mostly for use as drugs
2 3 4	Oliver C. Stringham <sup>1,2</sup> , Jacob Maher <sup>1</sup> , Charlotte R. Lassaline <sup>1</sup> , Lisa Wood <sup>1</sup> , Stephanie Moncayo <sup>1</sup> , Adam Toomes <sup>1</sup> , Sarah Heinrich <sup>1</sup> , Freyja Watters <sup>1</sup> , Charlotte Drake <sup>1</sup> , Sebastian Chekunov <sup>1</sup> , Katherine G.W. Hill <sup>1</sup> , David Decary-Hetu <sup>3</sup> , Lewis Mitchell <sup>2</sup> , Joshua V. Ross <sup>2</sup> , Phillip Cassey <sup>1</sup>
5	
6 7 8 9	<ol> <li>Invasion Science &amp; Wildlife Ecology Lab, University of Adelaide, SA 5005, Australia</li> <li>School of Mathematical Sciences, University of Adelaide, SA 5005, Australia</li> <li>School of Criminology, Université de Montréal. 2900 Boul., Edouard-Montpetit, C.P. 6128, succursale Centre-ville, Montréal, Québec, Canada, H3C 3J7</li> </ol>
10 11 12 13 14	<b>Corresponding Author</b> : Phillip Cassey, The University of Adelaide, North Terrace Campus, Adelaide, SA, 5000, Australia. phill.cassey@adelaide.edu.au
15 16	<b>Keywords</b> : biological use, biosecurity, conservation, drugs, exotic species, illegal wildlife trade, internet, traditional medicine
17	Palabras Clave: uso biológico, bioseguridad, conservación, drogas, especies exóticas, comercio ilegal

18 de vida silvestre, medicina tradicional

# 19 Abstract

- 20 Contemporary wildlife trade is massively facilitated by the Internet. By design, the dark web is one
- 21 layer of the Internet that is difficult to monitor and lacks thorough investigation. Here, we accessed a
- 22 comprehensive database of dark web marketplaces to search across c. 2 million dark web
- 23 advertisements over 5 years using c. 7k wildlife trade-related search terms. We found 153 species
- traded in 3,332 advertisements (c. 600 advertisements per year). We characterized a highly
- 25 specialized wildlife trade market, where c. 90% of dark-web wildlife advertisements were for
- 26 recreational drugs. We verified that 68 species contained chemicals with drug properties. Species
- 27 advertised as drugs mostly comprised of plant species, however, fungi and animals were also traded
- as drugs. Most species with drug properties were psychedelics (45 species), including one genera of
- 29 fungi, *Psilocybe*, with 19 species traded on the dark web. The native distribution of plants with drug
- 30 properties were clustered in Central and South America. A smaller proportion of trade was for
- 31 purported medicinal properties of wildlife, clothing, decoration, and as pets. Our results greatly
- 32 expand on what wildlife species are currently traded on the dark web and provide a baseline to track
- future changes. Given the low number of advertisements, we assume current conservation and
- 34 biosecurity risks of the dark web are low. While wildlife trade is rampant on other layers of the
- 35 Internet, particularly on e-commerce and social media sites, trade on the dark web may still increase
- 36 if these popular platforms are rendered less accessible to traders (e.g., via an increase in
- 37 enforcement). We recommend focussing on surveillance of e-commerce and social media sites, but
- 38 we encourage continued monitoring of the dark web periodically to evaluate potential shifts in
- 39 wildlife trade across this more occluded layer of the Internet.

40

## 42 Resumen

43 La web oscura comercializa vida silvestre, pero principalmente como drogas

44 El internet facilita enormemente el comercio contemporáneo de vida silvestre. Por diseño, la web 45 oscura es una capa de Internet que es difícil de monitorear y carece de una investigación exhaustiva. 46 Aquí, accedimos a una base de datos completa de mercados de la web oscura y buscamos a través c. 47 2 millones de anuncios web oscuros durante 5 años utilizando c. 7k términos de búsqueda 48 relacionados con el comercio de vida silvestre. Encontramos 153 especies comercializadas en 3332 49 anuncios (c. 600 anuncios por año). Caracterizamos un mercado de comercio de vida silvestre 50 altamente especializado, donde c. el 90% de los anuncios de vida silvestre en la web oscura eran de 51 drogas recreativas. Verificamos que 68 especies contenían químicos con propiedades 52 farmacológicas. Las especies anunciadas como medicamentos se componen principalmente de 53 especies de plantas, sin embargo, los hongos y los animales también se comercializaron como 54 medicamentos. La mayoría de las especies con propiedades farmacológicas eran psicodélicos (45 55 especies), incluido un género de hongos, Psilocybe, con 19 especies comercializadas en la web 56 oscura. La distribución nativa de plantas con propiedades farmacológicas se agruparon en América 57 Central y del Sur. Una proporción más pequeña del comercio fue para las supuestas propiedades 58 medicinales de la vida silvestre, la ropa, la decoración y como mascotas. Nuestros resultados 59 amplían en gran medida qué especies se comercializan actualmente en la web oscura y 60 proporcionan una línea de base para rastrear cambios futuros. Dada la baja cantidad de anuncios, 61 asumimos que los riesgos actuales de conservación y bioseguridad de la dark web son bajos. Si bien el comercio de vida silvestre prolifera en otras capas de Internet, particularmente en el comercio 62 63 electrónico y los sitios de redes sociales, el comercio en la web oscura puede aumentar si estas 64 plataformas populares se vuelven menos accesibles para los comerciantes (por ejemplo, a través de 65 un aumento en la aplicación). Recomendamos enfocarse en la vigilancia de los sitios de comercio 66 electrónico y redes sociales, pero alentamos el monitoreo continuo de la web oscura 67 periódicamente, para evaluar los posibles cambios en el comercio de vida silvestre a través de esta 68 capa más ocluida de Internet.

# 70 Introduction

- 71 Wildlife trade can present severe conservation, biosecurity, and ethical problems ('t Sas-Rolfes et al.
- 72 2019; Fukushima et al. 2020; Cardoso et al. 2021). Increasingly, the Internet facilitates wildlife trade
- in ways that were not previously possible (Lavorgna 2014; Siriwat & Nijman 2020). Thus, monitoring
- the Internet for wildlife trade is a conservation and biosecurity priority (Stringham et al. 2021b;
- 75 Fukushima et al. 2021; Whitehead et al. 2021). Most Internet wildlife trade occurs on publicly
- viewable websites, known as the *open web* (e.g., e-commerce sites (Heinrich et al. 2019; Ye et al.
- 2020)); but increasingly, wildlife trade also occurs on the *deep web*, which consists of social media
- and private messaging apps (e.g., Facebook (Van et al. 2019) and WhatsApp (Sánchez-Mercado et al.
- 2020)). Prior research has found very small amounts of wildlife traded on the *dark web*, which
  remains the most obscure section of the Internet (Harrison et al. 2016; Roberts & Hernandez-Castro
- 81 2017).
- 82 The dark web is different from other layers of the Internet in several ways (Stringham et al. 2021b).
- 83 First, the dark web requires special software to access, making it more obscured and difficult to
- 84 navigate compared to the open and deep web. Further, no search engine exists for the dark web and
- 85 thus, users must know a website address (i.e., URL) beforehand to be able to visit a site. The purpose
- 86 of the dark web is to provide anonymity to users; although several successful law enforcement
- 87 operations suggest that anonymity is not guaranteed (Décary-Hétu & Giommoni 2017; Hiramoto &
- Tsuchiya 2020; Zhuang et al. 2021). Some of the most well-known and "popular" dark-web sites are
- 89 marketplaces that sell drugs and other illicit items (Aldridge & Décary-Hétu 2014; Soska & Christin
- 90 2015; Cunliffe et al. 2017).
- 91 There are currently no known marketplaces specifically dedicated to wildlife trade on the dark web,
- 92 unlike the open and deep web where wildlife marketplaces are plentiful (e.g., 151 websites trading
- 93 reptiles (Marshall et al. 2020)). However, some wildlife has been traded on dark-web drug
- 94 marketplaces and prior studies monitored 5 marketplaces from 2014 to 2017; finding cacti (sold as
- 95 drugs for their hallucinogenic properties), reptile-skin handbags, and a handful of advertisements for
- 96 ivory and rhino horns (Harrison et al. 2016; Roberts & Hernandez-Castro 2017).
- 97 Here, we provide an extensive examination of wildlife trade on high-traffic portions of the dark web.
- 98 We accessed the most comprehensive dark-web database available to academic research, consisting
- of nearly 2 million advertisements from 51 marketplaces spanning from 2014 to 2020. We identified
- advertisements that traded wildlife, and analysed which taxa are traded and for what purposes. Our
- 101 study sets out to answer what wildlife is currently being traded on the dark web.
- 102

# 103 Methods

- 104 We accessed a dark-web database collected by the DATACRYPTO software (described in (Décary-
- 105 Hétu & Aldridge 2015)). At the time we accessed DATACRYPTO (May 2021), the database spanned c.
- 106 5.6 years (2014 July 29 to 2020 March 6) and contained c. 1.94 million advertisements across 51
- 107 marketplaces (i.e., dark-web websites). Each advertisement contained the following information: a
- 108 unique identifier, a marketplace identifier, a seller identifier, the date, the title of advertisement,
- and the text description taken directly from the advertisement. The names of the marketplaces and
- 110 the identities of the sellers were de-identified by DATACRYPTO prior to us obtaining the data.
- 111 We generated 6,959 keywords related to the scientific names, common names, and use-types
- involved in the illegal wildlife trade (derived from (Stringham et al. 2021a); a full list of search terms

global wildlife trade databases, which encompass over 3,000 species. We composed our keywords to be in English to correspond with the knowledge that most dark web marketplaces on DATACRYPTO are predominately in English (Décary-Hétu et al. 2016). We searched the dark web database for these keywords, returning advertisements that 'fuzzy' matched to our keywords (i.e., words within a Levenshtein distance of 2 or less, see Appendix S2). This search returned 1,232,462 advertisements. We used a variety of semi-automated and manual methods to identify if advertisements were selling wildlife (Appendix S2). Ultimately, we identified 3,332 advertisements that traded wildlife. We

is provided in Appendix S1). These keywords are derived from seizures records of wildlife on three

- excluded taxa that are used in common agricultural, aquaculture, or farming operations (see
- Appendix S3 for a list of excluded species). We did not analyse the quantity traded within an
   advertisement (e.g., mass, volume, number of products, or number of individuals), which were
- 124 hugely inconsistent both within and across taxa; instead we measured the number of
- 125 advertisements.

- 126 We identified advertised taxa to the most specific rank possible (e.g., species, genus, family). We
- 127 used the Global Biodiversity Information Facility database (GBIF 2022) to standardize taxonomy and
- 128 to obtain upstream taxonomic information. For each taxon in each advertisement (i.e., taxon-
- advertisement combination), we identified the category of wildlife traded: live, dead/raw, or
- 130 processed/derived (see Appendix S4 for definitions) and the purpose the taxon was being traded for
- 131 (e.g., drugs, medicinal, pets, decorative), which we called the 'use-type' (See Appendix S5 for full list
- and definitions of use-types). For some taxon-advertisement combinations, we assigned more than
- 133 one use-type. For instance, several plants were advertised both for their use as drugs and for their
- 134 medicinal properties. For species advertised as drugs, we conducted a structured literature search to
- identify the category of drug (e.g., stimulant, hallucinogen) and the chemical(s) responsible for
- producing the drug effect (e.g., DMT, psilocybin) (Appendix S6). We did not verify the accuracy of
- 137 claimed medicinal properties, but simply reported this use-type as (purported) medicinal.
- 138 We obtained the IUCN Red List status for each species (IUCN 2021). We determined if the species or 139 taxa was listed in the Appendices of the Convention on International Trade in Endangered Species of
- 140 Wild Fauna and Flora (CITES) (UNEP-WCMC 2022). We used the Global Invasive Species Database to
- 141 designate if a species is invasive (GISD) (Invasive Species Species Species Database to
- advertisement combination, we recorded if the seller specified that the specimen was harvested
- 143 from the wild. For plant species, we obtained their native distributions using the World Geographical
- 144 Scheme for Recording Plant Distributions (WGSRPD; see Appendix S7 for more details) (Brummit
- 145 2001).
- 146 We performed exploratory summary analyses on wildlife advertisements, describing taxonomic
- 147 trends, use-type trends, number and identity of species, and number of advertisements. We
- 148 examined species that were of conservation concern (i.e., IUCN status, CITES-listed, wild harvested)
- or invasive (i.e., listed in GISD). We quantified geographic hotspots for traded plants using
- 150 geographic level three of WGSRPD (Appendix S7). Finally, we performed exploratory summaries on
- 151 the markets and sellers that traded wildlife.
- 152 We performed data analysis and data visualization using R (version 4.1.0; *R Core Team* 2022) and
- used the following packages: *tidyverse* (version 1.3.1) (Wickham et al. 2019); *sf* (version 1.0-7)
- 154 (Pebesma 2018); *janitor* (version 2.1.0) (Firke 2021); *gsheet* (version 0.4.5) (Conway 2020); *glue*
- 155 (version 1.6.2) (Hester & Bryan 2022); *lubridate* (version 1.7.10) (Grolemund & Wickham 2011);
- 156 ggalluvial (version 0.12.3) (Brunson 2020); patchwork (version 1.1.1) (Pedersen 2020); networkD3
- 157 (version 0.4) (Allaire et al. 2017); *htmlwidgets* (version 1.5.4) (Vaidyanathan et al. 2021); *flextable*

- 158 (version 0.6.6) (Gohel 2021a); and *officer* (version 0.3.18) (Gohel 2021b). To obtain upstream
- 159 taxonomic information, we used the *taxize* package (version 0.9.99; Chamberlain & Szöcs 2013).
- 160

## 161 Results

# 162 Overall characteristics

We identified 153 species traded from 3,332 advertisements of wildlife, at an average rate of 595 163 164 advertisements per year (Figure 1a; Appendix S8). Most advertised taxa were identifiable to the species level (82% of taxa, 90% of advertisements; Appendix S9). In total, we detected 188 unique 165 166 taxa (i.e., including upper level taxon; Appendix S10 for full list of species and taxa) and 4,368 taxon-167 advertisement combinations (Figure 1b). The most common use-type of wildlife was drugs, 168 consisting of 90% of all advertisements and 96 species (62% of the recorded species). However, we 169 could only verify that 68 species actually contained chemicals with known drug properties (Appendix 170 S10). Psychedelics were the most common class of drugs measured by number of advertisements (n 171 = 2,403) and species (n = 41 species). The next most common use-type was for purported medicinal 172 use, consisting of 8% of advertisements and 60 species (39% of species). Half of all traded species 173 (excluding Bacteria) have not been assessed by the IUCN (74 species), while 55 species were 174 categorized as Least Concern and 19 species are threatened (Vulnerable, Endangered, or Critically 175 Endangered). There are 17 species and three upper-level taxa (1 genus and 2 families) listed in CITES 176 Appendix I or II. Nine traded species are categorized as invasive by the Global Invasive Species 177 Database (GISD); although none of those species were traded live.

178

# 179 Taxa-use trends

180 The majority of species traded were plants (Plantae; n = 101 species), followed by fungi (Fungi, n =

181 28), and animals (Animalia; n = 18) (Figure 1). Plants were the most commonly traded kingdom, with

182 2,513 taxon-advertisements (58% of total), followed closely by fungi with 1,721 taxon-

advertisements (39%), while animals made up only 126 taxon-advertisements (3%) (Figure 1).

184 Plant species were the most taxonomically diverse kingdom, represented by 55 families and 94 185 genera (Appendix S10; Appendix S11). Overall, most plants were advertised for their use as drugs 186 (88% of plant advertisements) (Figure 2). Of the 70 plant species advertised as drugs, we verified 187 that 45 of them contained chemicals with known drug properties. Psychedelics were the most 188 common class of drugs with 21 plant species and 947 advertisements (Appendix S12). Likewise, the 189 most commonly traded plant species contained chemicals with known drug properties (Table 1). For 190 example, Mimosa tenuiflora, the most common plant traded (n=551 advertisements), contains 191 methyltryptamine (DMT), a psychedelic (Table 1). Three plant species were drug facilitators, 192 meaning they contain a chemical that enables a different drug to become chemically active when 193 ingested (Brito-da-Costa et al. 2020). Other plants were traded for their purported medicinal 194 properties (10% of species; 46 species). Most plants were traded as processed/derived (61% of plant 195 advertisements; 72 species), followed by dead/raw (i.e., dead parts: 30% plant advertisements; 58 196 species), and few were living plants (9% of advertisements, 15 species) (Appendix S13). Five of the 197 traded plant species are at risk of extinction, including peyote (Lophophora williamsii), goldenseal 198 (Hydrastis canadensis), and catuaba (Erythroxylum vaccinifolium); each listed as Vulnerable by the 199 IUCN. Seven plant species and one genus (Dalbergia) are listed in CITES Appendix I or II, including 200 one orchid species (Dendrobium nobile), four cacti (L. williamsii and 3 species in Echinopsis), H.

canadensis, and Panax quinquefolius. According to the GSID, seven traded plant species are invasive,
 including coltsfoot (*Tussilago farfara*) and Formosan koa (*Acacia confusa*). The native distributions of
 traded plants were geographically diverse, spanning every continent except Antarctica (Figure 3).
 Traded plant species with drug properties had native distributions mostly in Central and South
 America, while other plant species had native distributions mostly in Europe and parts of Western
 and Southern Asia (Figure 3: Appendix S14)

and Southern Asia (Figure 3; Appendix S14).

The most common fungi species were from the *Psilocybe* genus (83% of fungi advertisements, 1,381
advertisements, 17 species), where *P. cubensis* (commonly referred to as 'magic mushroom') was
the most popular species in this study, with 1,189 advertisements (Table 1). Almost all fungi were

- sold as drugs (96% of listings; Figure 2). Of the 22 species advertised as drugs, we verified that 21 of
- them contained chemicals with known drug properties. The most common drug class for fungi was
- 212 psychedelics, found in 19 species and 1,400 advertisements (Appendix S12). The active chemical
- 213 psilocybin is a psychedelic found in every traded species of *Psilocybe*. There were 11 species
- advertised for their purported medicinal properties and three species traded as food, including the
- 215 black truffle (*Tuber melanosporum*). Most fungi were traded as dead/raw (54% of fungi
- advertisements, 23 species), followed by processed/derived (31% fungi advertisements, 14 species),
- then live (15% fungi advertisements, 16 species) (Appendix S13). One fungus species, the caterpillar
- 218 fungus (*Ophiocordyceps sinensis*), is categorized as Vulnerable by the IUCN as it is used and traded
- for medicinal purposes locally, nationally and internationally. No other traded fungi species were
- evaluated by the IUCN (except for *Hericium erinaceus*; Least Concern), no fungi were listed in CITES
- appendices, and no traded fungi were classified as invasive.
- Animals were more taxonomically diverse than fungi, having 14 families represented (10 families in
- the phylum Chordata, 3 in Arthropoda, 1 in Echinodermata). Animals were traded for a range of use-
- types, including clothing (i.e., furs, skins), drugs, decorative purposes, pets, medicine, and food. The two most common animal species were the racoon (*Procyon lotor*), traded for clothing (i.e., racoon
- fur), and the Sonoran Desert toad (*Incilius alvarius*), traded because its secretions contain
- 227 psychoactive properties (i.e., psychedelic). There were three live species advertised as pets (12)
- advertisements): the African grey parrot (*Psittacus erithacus*), hyacinth macaw (*Anodorhynchus*
- 229 hyacinthinus), and goliath beetle (*Goliathus goliatus*). Nine traded animal species are listed as
- 230 Threatened by the IUCN and one traded animal was categorized as Extinct (western black
- rhinoceros, *Diceros bicornis longipes*). The nine Threatened species included two parrots (A.
- 232 hyacinthinus and P. erithacus), 6 mammals (Panthera leo, Panthera tigris, Acinonyx jubatus,
- 233 Loxodonta africana, Hippopotamus amphibius, and Rangifer tarandus), and Apostichopus japonicus
- 234 (Japanese spiky sea cucumber). All traded mammals (except for *P. lotor* and *R. tarandus*) and the
- two Threatened parrots were also listed in CITES Appendix I or II. Further, three animal taxa traded
- at the family level are listed in CITES Appendix I or II: Elephantidae, Rhinocerotidae, and Pythonidae.
- Two traded animal species are classified as invasive (*P. lotor* and *R. tarandus*), although neither were
- 238 traded as live specimens.
- 239 We recorded 17 traded species that were specified by sellers to be harvested from the wild, in 52
- advertisements (median 3 wild-harvested advertisements per species; Appendix S15). Three wild-
- harvested species are listed as at risk of extinction by the IUCN: *A. japonicus* (Japanese spiky sea
- cucumber; Endangered), *L. williamsii* (peyote; Vulnerable), and *Ophiocordyceps sinensis* (caterpillar
- 243 fungus; Vulnerable).
- 244 We observed some animals traditionally implicated in the illegal wildlife trade being advertised in
- low quantities. This included the tusks of species in the elephant family (Elephantidae) (i.e., ivory,

- n=22 ads), horns of species in the rhinoceros family (Rhinocerotidae, n=13), and the teeth and skins
  of tigers (*P. tigris*, n=4) and lions (*P. leo*, n=3).
- 248 We found several traded taxa that did not fit the traditional definition of wildlife trade. Specifically,
- 249 there were five species of bacteria traded as potential bioweapons, including *Corynebacterium*
- 250 diphtheriae (causes diphtheria), Staphylococcus aureus (causes a variety of infections), and
- 251 *Clostridium botulinum* (causes botulism).
- 252
- 253 General market & seller characteristics
- 254 Wildlife advertisements constituted a small proportion (0.2%) of all dark web advertisements.
- Advertisements of wildlife were found in 47 of the 51 marketplaces searched (92%), although the
- 256 majority of marketplaces (>50%) contained less than 30 wildlife advertisements (Appendix S16). The
- number of species traded in a given marketplace generally increased as the number of wildlife
- advertisements in a marketplace increased (Appendix S17). Less than 1% of all dark-web sellers
- advertised wildlife (1,222 of 155,094 sellers). The majority of sellers listed only a single
- advertisement of wildlife and thus, a single taxon (>50% of sellers, Appendix S16). The number of
- 261 wildlife advertisements remained relatively stable over time (Appendix S18).
- 262

# 263 Discussion

- Our results greatly expand on the number of wildlife species known to be traded on the dark web
   (Harrison et al. 2016; Roberts & Hernandez-Castro 2017). At the same time, our findings suggest that
- the dark web is a highly specialized wildlife trade market, consisting primarily of plants, fungi, and
- 267 animals traded for their properties as recreational drugs. We speculate that other species which
- 268 meet this criteria may become ensnared in future wildlife trade on the dark web, such as plants that
- contain methyltryptamines (i.e., DMT containing plants; (Bussmann 2016)), *Psilocybe* fungi, plants
- with drug properties in Central and South America, or frogs that contain bufotoxin (de Greef 2022)
- 271 (Figure 3). Further, we observed other types of wildlife trade occurring in much smaller amounts, for
- 272 use as medicine, clothing, decor, rituals, and pets. While this trade is currently minimal, there is
- always the possibility of this trade expanding in the future.
- 274 The quantity of wildlife and number of species traded on the dark web appears to be vastly lower 275 than the open and deep web. We observed c. 600 advertisements of wildlife per year on the dark 276 web across 47 marketplaces. While not directly comparable, other studies with different wildlife-277 trade contexts (i.e., public e-commerce sites) had a rate of three to over 300 times as many 278 advertisements for a single website (i.e., from 2k to 67k advertisements per year: (Xu et al. 2020; Ye 279 et al. 2020; Olden et al. 2021)). Further, while we found 154 species traded on the dark web, other 280 non-dark-web online-trade studies have observed over 2,600 species from one taxonomic kingdom 281 or class (e.g., plants (Humair et al. 2015) and reptiles (Marshall et al. 2020), respectively). This 282 comparison reinforces the notion of the dark web as a highly specialized and small niche market for 283 wildlife as drugs. However, we note that we did not capture the volume of wildlife in a given 284 advertisement and some advertisements may contain tens to hundreds of a given species/product 285 or may represent an ongoing supply of the wildlife. For example, we observed the sale of 200kg of 286 powered Mimosa tenuiflora root bark (DMT containing) in one advertisement. Thus, we note that 287 the number of advisements we measured is a conservative measure of any given taxa traded on the 288 dark web.

289 Given the small number of advertisements and low species diversity, we assume that the current 290 trade on the dark web is unlikely to be a major conservation threat. Nevertheless, we identified 291 trade of three species threatened and harvested from the wild (Apostichopus japonicus, Lophophora 292 williamsii, and Ophiocordyceps sinensis), which is of potential conservation concern and warrants 293 further investigation. For the same reason, the dark web is unlikely to be a biosecurity concern 294 currently, or is at most of low concern for invasive species. We found nine species traded that are 295 known invasive species (7 plants, 2 animals); however, none were traded alive (i.e., only dead or 296 derived products) and therefore of low biosecurity concern. We note that the database we used for 297 categorizing invasive species (GISD) does not include many regionally invasive species. Thus, we may 298 have missed categorizing some invasive species traded on the dark web. Yet, of the live specimens 299 traded (31 species), most occurred in limited numbers (i.e., the median number of advertisements 300 was three), which is why we consider this trade to be a low concern for invasive species (Cassey et 301 al. 2018). We did not evaluate the disease risk of traded taxa, which can potentially be hosts or 302 reservoirs for wildlife or human pathogens (Calisher et al. 2006; Liebhold et al. 2012; Fu & Waldman 303 2022).

304 In terms of legality, we were unable to quantify if traded species were illegal because we did not 305 know what jurisdictions the trades occurred in (Fukushima et al. 2021). Thus, it is possible that some 306 of this trade may be illegal from an environmental (i.e., conservation/biosecurity) legislative 307 standpoint. In particular, species listed in CITES Appendices (n =17) are illegal to trade between 308 international borders (assuming dark web sellers do not have a permit). However, it is more likely 309 that many of these species are regulated for their drug properties. For example, the most common 310 species on the dark web, the magic mushroom (Psilocybe cubensis), is currently illegal to sell or possess in most of the United States (Pollan 2019). 311

312 We did not attempt to verify the validity of dark web advertisements. In general, the validity of any 313 online wildlife advertisement is difficult to verify (i.e., determine if the advertisement is genuine or 314 fraudulent). This is especially true in the case of the dark web, particularly without the help of law 315 enforcement agencies (Stringham et al. 2021b). Prior studies of wildlife trade on the dark web have 316 attempted to verify advertisements (Harrison et al. 2016; Roberts & Hernandez-Castro 2017), 317 however, since we identified substantially more advertisements, this was not feasible during our 318 study. Therefore, it is possible that some advertisements we found were falsified (e.g., fake 319 rhinoceros horns found in advertisements in prior studies (Harrison et al. 2016; Roberts &

320 Hernandez-Castro 2017).

321 Due to the nature of the dark web, we cannot rule out the possibility that there are other sites 322 (marketplaces or forums) where wildlife is traded. This is a serious limitation of monitoring the dark 323 web where unlike on the open and deep web, either a search engine can find relevant websites, or a 324 company keeps records of what is being sold (e.g., eBay), the dark web keeps no such records. Thus, 325 we very likely did not capture the entirety of wildlife trade on the dark web, although we used the 326 most comprehensive dataset of the dark web available, DATACRYPTO (Décary-Hétu & Aldridge 327 2015). Further, the sites monitored by DATACRYPTO are the most accessed dark web sites on the 328 Internet. Therefore, if there are other sites on the dark web where wildlife trade is occurring, then 329 we speculate that trade volume is even lower than what we observed on the general illicit 330 marketplaces covered by DATACRYPTO. Finally, the search terms we used to search through 331 DATACRYPTO were not as targeted as we initially assumed because c. 1.2 out of c. 1.9 million 332 advertisements (c. 60% of the entire database) were returned. Thus, we suspect that we did not miss 333 many advertisements in DATACRYPTO that traded wildlife.

- 334 We provide a baseline of wildlife trade to be compared against future trade on the dark web. If
- wildlife trade increases on the dark web in the future, we should turn our collective efforts to
- reporting illegal trade and enforcing trade regulations. Nevertheless, current wildlife trade is thriving
- on the open (e-commerce) and deep web (social media, messaging apps) (Hinsley et al. 2016;
- 338 Sánchez-Mercado et al. 2020; Sung et al. 2021). Thus, in the limited resource landscape of
- conservation and biosecurity efforts related to wildlife trade (World Bank Group 2016), we
- 340 recommend most monitoring and enforcement resources be focused on the open and deep web;
- 341 especially considering the massive amount of trade occurring on social media sites, such as Facebook
- 342 (Xu et al. 2020). At the same time, we recommend continued regular surveillance of the dark web
- 343 and encourage new efforts to find any dark-web marketplaces or websites that trade wildlife, but
- 344 which are not currently known.

## 345 Data Availability

- 346 The data used in this paper can be downloaded at
- 347 <u>https://figshare.com/articles/dataset/The\_dark\_web\_trades\_wildlife\_but\_mostly\_as\_drugs/200637</u>
- 348 <u>26</u>.

349

# 350 Acknowledgements

351 The authors acknowledge the Kaurna people as the Traditional Owners of the land where we live

and work. We acknowledge the Kaurna people as the custodians of the Adelaide region and we

353 respect and value their past, present and ongoing connection to the land and cultural beliefs. This

work was supported by funding from the Centre for Invasive Species Solutions (PO1-I-002:

355 'Understanding and intervening in illegal trade in non-native species'), and an Australian Research

356 Council Discovery Grant (DP210103050: 'Drivers of the live pet trade in Australian reptiles').

## 357 References

- Aldridge J, Décary-Hétu D. 2014. Not an "Ebay for Drugs": The Cryptomarket "Silk Road" as a
   Paradigm Shifting Criminal Innovation. SSRN Scholarly Paper ID 2436643. Social Science
   Research Network, Rochester, NY. Available from
- 361 https://papers.ssrn.com/abstract=2436643 (accessed January 4, 2022).
- Allaire JJ, Gandrud C, Russell K, Yetman CJ. 2017. networkD3: D3 JavaScript Network Graphs from R.
   R package version 0.4. Available from https://CRAN.R-project.org/package=networkD3.
- Brito-da-Costa AM, Dias-da-Silva D, Gomes NGM, Dinis-Oliveira RJ, Madureira-Carvalho Á. 2020.
   Toxicokinetics and Toxicodynamics of Ayahuasca Alkaloids N,N-Dimethyltryptamine (DMT),
   Harmine, Harmaline and Tetrahydroharmine: Clinical and Forensic Impact. Pharmaceuticals
- **13**:334. Multidisciplinary Digital Publishing Institute.
- Brummit RK. 2001. World Geographical Scheme for Recording Plant Distributions., 2nd edition. Hunt
   Institute for Botanical Documentation, Carnegie Mellon University, Pittsburgh. Available
   from https://github.com/tdwg/wgsrpd.
- Brunson JC. 2020. ggalluvial: Layered Grammar for Alluvial Plots. Journal of Open Source Software
   5:2017.
- Bussmann RW. 2016. Magic Plants. Pages 163–169 in Albuquerque UP, Nóbrega Alves RR, editors.
  Introduction to Ethnobiology. Springer International Publishing, Cham. Available from https://doi.org/10.1007/978-3-319-28155-1\_24 (accessed January 27, 2022).
- Calisher CH, Childs JE, Field HE, Holmes KV, Schountz T. 2006. Bats: Important Reservoir Hosts of
   Emerging Viruses. Clinical Microbiology Reviews 19:531–545. American Society for
   Microbiology.
- 379 Cardoso P et al. 2021. Scientists' warning to humanity on illegal or unsustainable wildlife trade.
   380 Biological Conservation 263:109341.
- Cassey P, Delean S, Lockwood JL, Sadowski JS, Blackburn TM. 2018. Dissecting the null model for
   biological invasions: A meta-analysis of the propagule pressure effect. PLOS Biology
   16:e2005987.
- 384 Chamberlain SA, Szöcs E. 2013. taxize: taxonomic search and retrieval in R. F1000Research **2**:191.
- Conway M. 2020. gsheet: Download Google Sheets Using Just the URL. R package version 0.4.5.
   Available from https://CRAN.R-project.org/package=gsheet.
- Cunliffe J, Martin J, Décary-Hétu D, Aldridge J. 2017. An island apart? Risks and prices in the
   Australian cryptomarket drug trade. International Journal of Drug Policy 50:64–73.
- de Greef K. 2022, March 21. The Pied Piper of Psychedelic Toads. The New Yorker. Available from
   https://www.newyorker.com/magazine/2022/03/28/the-pied-piper-of-psychedelic-toads
   (accessed March 23, 2022).
- 392 Décary-Hétu D, Aldridge J. 2015. Sifting through the net: Monitoring of online offenders by
   393 researchers. European Review of Organised Crime 2:122–141.
- Décary-Hétu D, Giommoni L. 2017. Do police crackdowns disrupt drug cryptomarkets? A longitudinal
   analysis of the effects of Operation Onymous. Crime, Law and Social Change 67:55–75.
- Décary-Hétu D, Paquet-Clouston M, Aldridge J. 2016. Going international? Risk taking by
   cryptomarket drug vendors. International Journal of Drug Policy **35**:69–76.
- Firke S. 2021. janitor: Simple Tools for Examining and Cleaning Dirty Data. R package version 2.1.0.
   Available from https://CRAN.R-project.org/package=janitor.
- Fu M, Waldman B. 2022. Novel chytrid pathogen variants and the global amphibian pet trade.
  Conservation BiologyDOI: 10.1111/cobi.13938. Available from
  https://onlinelibrary.wiley.com/doi/abs/10.1111/cobi.13938 (accessed June 2, 2022).
- Fukushima CS et al. 2021. Challenges and perspectives on tackling illegal or unsustainable wildlife
   trade. Biological Conservation 263:109342.
- Fukushima CS, Mammola S, Cardoso P. 2020. Global wildlife trade permeates the Tree of Life.
  Biological Conservation 247:108503.

407 GBIF. 2022. GBIF: The Global Biodiversity Information Facility. Available from 408 https://www.gbif.org/what-is-gbif. 409 Gohel D. 2021a. flextable: Functions for Tabular Reporting. R package version 0.6.6. Available from 410 https://CRAN.R-project.org/package=flextable. 411 Gohel D. 2021b. officer: Manipulation of Microsoft Word and PowerPoint Documents. R package 412 version 0.3.18. Available from https://CRAN.R-project.org/package=officer. 413 Grolemund G, Wickham H. 2011. Dates and Times Made Easy with lubridate. Journal of Statistical 414 Software **40**:1–25. 415 Harrison JR, Roberts DL, Hernandez-Castro J. 2016. Assessing the extent and nature of wildlife trade 416 on the dark web. Conservation Biology 30:900–904. 417 Heinrich S, Ross JV, Cassey P. 2019. Of cowboys, fish, and pangolins: US trade in exotic leather. 418 Conservation Science and Practice 1:e75. 419 Hester J, Bryan J. 2022. Interpreted String Literals. R package version 1.6.2. Available from 420 https://CRAN.R-project.org/package=glue. 421 Hinsley A, Lee TE, Harrison JR, Roberts DL. 2016. Estimating the extent and structure of trade in 422 horticultural orchids via social media. Conservation Biology 30:1038–1047. 423 Hiramoto N, Tsuchiya Y. 2020. Measuring dark web marketplaces via Bitcoin transactions: From birth 424 to independence. Forensic Science International: Digital Investigation 35:301086. 425 Humair F, Humair L, Kuhn F, Kueffer C. 2015. E-commerce trade in invasive plants. Conservation 426 Biology 29:1658-1665. 427 Invasive Species Specialist Group. 2015. The Global Invasive Species Database. Available from 428 http://www.iucngisd.org/gisd/. 429 IUCN. 2021. The IUCN Red List of Threatened Species. Available from https://www.iucnredlist.org. 430 Lavorgna A. 2014. Wildlife trafficking in the Internet age. Crime Science 3:5. 431 Liebhold AM, Brockerhoff EG, Garrett LJ, Parke JL, Britton KO. 2012. Live plant imports: the major 432 pathway for forest insect and pathogen invasions of the US. Frontiers in Ecology and the 433 Environment **10**:135–143. 434 Marshall BM, Strine C, Hughes AC. 2020. Thousands of reptile species threatened by under-regulated 435 global trade. Nature Communications **11**:4738. Nature Publishing Group. 436 Olden JD, Whattam E, Wood SA. 2021. Online auction marketplaces as a global pathway for aquatic 437 invasive species. Hydrobiologia 848:1967–1979. 438 Pebesma E. 2018. Simple Features for R: Standardized Support for Spatial Vector Data. The R Journal 439 **10**:439–446. 440 Pedersen TL. 2020. patchwork: The Composer of Plots. R package version 1.1.1. Available from 441 https://CRAN.R-project.org/package=patchwork. 442 Pollan M. 2019, May 10. Opinion | Michael Pollan: Not So Fast on Psychedelic Mushrooms. The New 443 York Times. Available from https://www.nytimes.com/2019/05/10/opinion/denver-444 mushrooms-psilocybin.html (accessed March 20, 2022). 445 R Core Team. 2022. R Foundation for Statistical Computing, Vienna, Austria. Available from 446 https://www.R-project.org/. 447 Roberts DL, Hernandez-Castro J. 2017. Bycatch and illegal wildlife trade on the dark web. Oryx 448 51:393–394. Cambridge University Press. 449 Sánchez-Mercado A, Cardozo-Urdaneta A, Moran L, Ovalle L, Arvelo MÁ, Morales-Campos J, Coyle B, 450 Braun MJ, Rodríguez-Clark KM. 2020. Social network analysis reveals specialized trade in an 451 Endangered songbird. Animal Conservation 23:132–144. 452 Siriwat P, Nijman V. 2020. Wildlife trade shifts from brick-and-mortar markets to virtual 453 marketplaces: A case study of birds of prey trade in Thailand. Journal of Asia-Pacific 454 Biodiversity 13:454–461. 455 Soska K, Christin N. 2015. Measuring the Longitudinal Evolution of the Online Anonymous 456 Marketplace Ecosystem. Pages 33–48. Available from

- 457 https://www.usenix.org/conference/usenixsecurity15/technical-
- 458 sessions/presentation/soska (accessed January 4, 2022).
- 459 Stringham OC et al. 2021a. Dataset of seized wildlife and their intended uses. Data in Brief
  460 **39**:107531.
- 461 Stringham OC, Toomes A, Kanishka AM, Mitchell L, Heinrich S, Ross JV, Cassey P. 2021b. A guide to
  462 using the internet to monitor and quantify the wildlife trade. Conservation Biology **35**:1130–
  463 1139.
- Sung Y-H, Lee W-H, Leung FK-W, Fong JJ. 2021. Prevalence of illegal turtle trade on social media and
   implications for wildlife trade monitoring. Biological Conservation 261:109245.
- 466 't Sas-Rolfes M, Challender DWS, Hinsley A, Veríssimo D, Milner-Gulland EJ. 2019. Illegal Wildlife
   467 Trade: Scale, Processes, and Governance. Annual Review of Environment and Resources
   468 44:201–228.
- 469 UNEP-WCMC. 2022. The Checklist of CITES Species Website. CITES Secretariat, Geneva, Switzerland.
  470 Compiled by UNEP-WCMC, Cambridge, UK. Available from https://checklist.cites.org/
  471 (accessed August 17, 2022).
- Vaidyanathan R, Xie Y, Allaire JJ, Cheng J, Sievert C, Russell K. 2021. htmlwidgets: HTML Widgets for
   R. R package version 1.5.4. Available from https://CRAN.R-project.org/package=htmlwidgets.
- 474 Van TP, Luu VQ, Tien TV, Leprince B, Khanh LTT, Luiselli L. 2019. Longitudinal monitoring of turtle
   475 trade through Facebook in Vietnam. Herpetological Journal **29**:48–56.
- Whitehead D, Cowell CR, Lavorgna A, Middleton SE. 2021. Countering plant crime online: Crossdisciplinary collaboration in the FloraGuard study. Forensic Science International: Animals
  and Environments 1:100007.
- Wickham H et al. 2019. Welcome to the Tidyverse. Journal of Open Source Software 4:1686. TheOpen Journal.
- 481 World Bank Group. 2016. Analysis of International Funding to Tackle Illegal Wildlife Trade. World
  482 Bank. Available from https://elibrary.worldbank.org/doi/abs/10.1596/25340 (accessed May
  483 20, 2022).
- 484 Xu Q, Cai M, Mackey TK. 2020. The illegal wildlife digital market: an analysis of Chinese wildlife
   485 marketing and sale on Facebook. Environmental Conservation:1–7. Cambridge University
   486 Press.
- Ye Y-C, Yu W-H, Newman C, Buesching CD, Xu Y, Xiao X, Macdonald DW, Zhou Z-M. 2020. Effects of
  regional economics on the online sale of protected parrots and turtles in China.
  Conservation Science and Practice:e161.
- Zhuang Y, Peltier E, Feuer A. 2021, June 8. The Criminals Thought the Devices Were Secure. But the
  Seller Was the F.B.I. The New York Times. Available from
- 492https://www.nytimes.com/2021/06/08/world/australia/operation-trojan-horse-anom.html493(accessed January 4, 2022).
- 494

- 496 Tables
- 497 Table 1.

498 The twenty most commonly traded species on dark web marketplaces by number of advertisements.

499 Sixteen of the top twenty species contain chemicals with known drug properties or chemicals that

500 facilitate (i.e., activate) the intake of another chemical with drug properties. For one species,

501 *Mitragyna speciosa*, the drug class depends on the dosage of the active chemical ingested

502 (mitragynine). Four of the twenty species were not found to be drugs but have medicinal properties

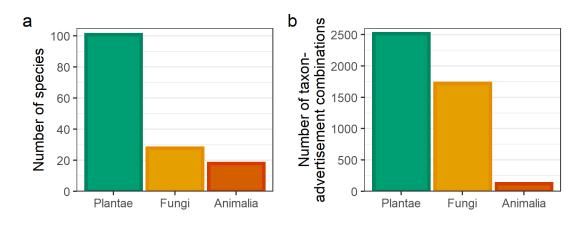
503 (labelled as Medicinal in Drug Class). See Appendix S6 for our methods on identifying the drug class

504 and active chemical of each species.

Species	Common name	Kingdom	Drug Class	Number of ads
Psilocybe cubensis	Magic mushroom	Fungi	Psychedelic	1,189
Mimosa tenuiflora	Jurema	Plantae	Psychedelic	551
Mitragyna speciosa	Kratom	Plantae	Stimulant, Depressant	237
Banisteriopsis caapi	Yage	Plantae	Facilitator	233
Peganum harmala	Syrian rue	Plantae	Facilitator	151
Nymphaea nouchali	Blue lotus	Plantae	Depressant	101
Salvia divinorum	Salvia	Plantae	Dissociative	100
Passiflora incarnata	Passion flower	Plantae	Medicinal	87
Echinopsis pachanoi	San Pedro cactus	Plantae	Psychedelic	66
Acacia confusa	Formosan koa	Plantae	Psychedelic	63
Calea ternifolia	Dream herb	Plantae	Medicinal	61
Verbascum thapsus	Mullein	Plantae	Medicinal	58
Turnera diffusa	Damiana	Plantae	Anxiolytic	54
Lophophora williamsii	Peyote	Plantae	Psychedelic	52
Psilocybe tampanensis	Magic truffles	Fungi	Psychedelic	50
Diplopterys cabrerana	Chaliponga	Plantae	Psychedelic	43
Psychotria viridis	Chacruna	Plantae	Psychedelic	38
Psilocybe subaeruginosa	Gold tops	Fungi	Psychedelic	33
Erythroxylum coca	Coca plant	Plantae	Stimulant	32

Species	Common name	Kingdom	Drug Class	Number of ads
Handroanthus impetiginosum	Pau d'arco	Plantae	Medicinal	31

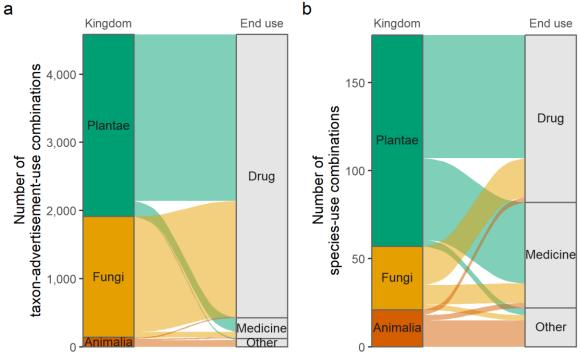
## 506 Figures




507

## 508 *Figure 1.*

- 509 (a) The number of species traded on the dark web and (b) the number of taxon-advertisement
- 510 combinations (i.e., some advertisements listed more than one taxon), stratified by taxonomic
- 511 kingdom.



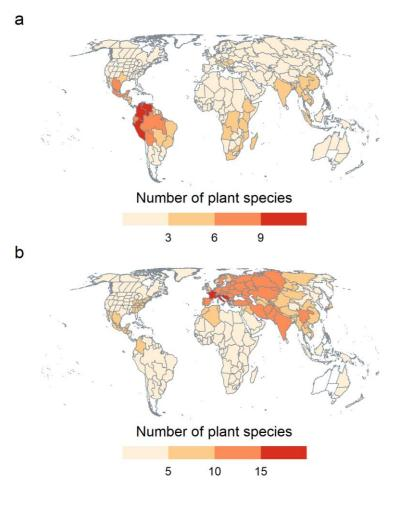


515 End use characteristics of wildlife traded on the dark web. (a) Number of taxon-advertisement

516 combinations stratified by end use and (b) number of species stratified by end use. Note that some


517 taxon-advertisement and species had more than one end use. End use definitions can be found in

518 Appendix S5. Advertisements and species of Bacteria are not shown (4 advertisements; 6 species).



## 520 Figure 3.

- 521 The native distribution of plant species traded on the dark web stratified by (a) if the plant has
- 522 verified drug properties (n = 45) and (b) all other traded plants species (n = 56). The number and
- 523 colours correspond to the number of species in each geographic area. Geographic area borders
- 524 mostly correspond to either country or country subdivisions (see Appendix S7 for details). White
- 525 indicates no species having native distributions. There were no traded plant species native to
- 526 Antarctica. Note this map only shows traded plant species, not fungi or animals.



## 528 Figure 4.

529 A sample of species traded on the dark web for their properties as drugs. (a) Sonoran Desert toad

530 (*Incilius alvarius*), whose poison in the parotoid glands contains 5-MeO-DMT, a known psychedelic.

531 (b) A preparation of Ayahuasca containing *Psychotria viridis*, a source of DMT, and *Banisteriopsis* 

532 *caapi*, a liana that contains monoamine oxidase inhibiting alkaliods (MAOIs). (c) *Psilocybe cubensis* 

533 contains the psychedelic compound psilocybin. (d) *Mitragyna speciosa* can have stimulant effects in

low doses or opioid-like effects in higher doses. Photo credits: (a) Wildfeuer; (b) Awkipuma; (c) Alan

535 Rockefeller; (d) Uomo vitruviano.

536	Appendix to:
537	The dark web trades wildlife, but mostly for use as drugs
538 539 540	Oliver C. Stringham <sup>1,2</sup> , Jacob Maher <sup>1</sup> , Charlotte R. Lassaline <sup>1</sup> , Lisa Wood <sup>1</sup> , Stephanie Moncayo <sup>1</sup> , Adam Toomes <sup>1</sup> , Sarah Heinrich <sup>1</sup> , Charlotte Drake <sup>1</sup> , Sebastian Chekunov <sup>1</sup> , Katherine G.W. Hill <sup>1</sup> , David Decary-Hetu <sup>3</sup> , Lewis Mitchell <sup>2</sup> , Joshua V. Ross <sup>2</sup> , Phillip Cassey <sup>1</sup>
541	
542 543 544 545	<ol> <li>Invasion Science &amp; Wildlife Ecology Lab, University of Adelaide, SA 5005, Australia</li> <li>School of Mathematical Sciences, University of Adelaide, SA 5005, Australia</li> <li>School of Criminology, Université de Montréal. 2900 Boul., Edouard-Montpetit, C.P. 6128, succursale Centre-ville, Montréal, Québec, Canada, H3C 3J7</li> </ol>
546 547 548 549	<b>Corresponding Author</b> : Phillip Cassey, The University of Adelaide, North Terrace Campus, Adelaide, SA, 5000, Australia. phill.cassey@adelaide.edu.au
550	Table of Contents
551	Appendix S1. Full list of search terms
552	Appendix S2. Semi-automated and manual methods to detect if advertisements were trading wildlife
553	Appendix S3. Taxa found traded on the dark web but were excluded from analysis
554	Appendix S4. Wildlife advertisement category definitions
555	Appendix S5. Wildlife advertisement end use definitions
556	Appendix S6. Methods for drug verification and classification
557	Appendix S7. Methods to obtain native plant distributions
558	Appendix S8. Dataset of taxon-advertisement combinations
559	Appendix S9. Detailed results of number of taxa and advertisements by taxonomic rank
560	Appendix S10. Dataset of taxa traded on the dark web and their characteristics
561	Appendix S11. Detailed results of taxonomic diversity
562	Appendix S12. Detailed results of species with known drug properties
563	Appendix S13. Detailed results of advertisement category by taxonomic kingdom
564	Appendix S14. Dataset of plant species richness by geographic areas
565	Appendix S15. Detailed results on species advertised as wild harvested
566	Appendix S16. Detailed results on market and seller characteristics
567	Appendix S17. Detailed results on marketplace and species relationships
568	Appendix S18. Detailed results of taxonomic trends over time

# 569 Appendix S1: Full list of search terms

- 570 Refer to csv file named "Appendix\_S01\_dark\_web\_search\_terms.csv" for the full list of search terms
- 571 supplied to search through DATACRYPTO.

# Appendix S2: Semi-automated and manual methods to detect if advertisements were trading wildlife

# 574 Overview

575 We processed the collected advertisements from DATACRYPTO to identify if wildlife were traded.

576 First, we removed exact duplicates, which we defined as advertisements with the exact same text

577 description. Next, we removed fuzzy duplicates within sellers, which we defined as advertisements

578 that were greater than 80% similar based on Levenshtein distance (using the "ratio" function from

the python package "python-Levenshtein", version 0.12.0). For fuzzy duplicates, we only compared

advertisements by the same seller. Exact and fuzzy duplicates may have occurred due to cross-

581 marketplace postings of the same seller or sellers with different usernames posting the same

advertisements. After removing both exact and fuzzy duplicates, 354,635 advertisements remained.

583 We then searched the remaining advertisements for exact matches to the keywords supplied
584 originally to the database (see Methods in main text). We manually examined these advertisements
585 to determine if wildlife was traded.

586 Since the remaining unexplored advertisements were numerous (>300k), we used topic modelling, a

587 natural language processing method (Griffiths and Steyvers 2004), to categorize advertisements

based on their topics (see below for detailed methods of topic modelling). This process resulted in

589 47 topics and we removed advertisements that belonged to topics we deemed as not related to the

590 wildlife trade (e.g., bank account information or prescription drugs). This topic modelling process

591 removed 134,596 advertisements.

592 Next, we removed listings based on a separate list of keywords generated as the most common

593 unigrams and bigrams. This removed a further 130,020 advertisements. Finally, for the remaining

594 82,114 advertisements, we manually scanned to detect if wildlife was traded, resulting in 3,332

595 advertisements.

596

597 Details of Topic Modelling and Topic Labelling

598 The purpose of the topic modelling was to identify topics that did not involve the trade of wildlife 599 and exclude advertisements categorized to these topics from further investigation.

600 First, we performed standard text cleaning methods to prepare the text for topic modelling. We

601 converted all text to lower case, removed punctuation, removed extra spaces, and removed

numbers. Then, we removed English stop words (from python package "nltk", version 3.4.5). Next,

603 we stemmed words using the Porter stemmer (from "nltk" package).

- 604 We tokenized by unigrams and excluded unigrams found in greater than 95% of advertisements and 605 also excluded unigrams found in less than 5% of advertisements. This was achieved using the
- 606 "CountVectorizer" function from the python package "scikit-learn" (version 1.0.1).

607 Next, we performed topic modelling using a Latent Dirichlet Allocation (LDA) model. We tuned the

608 model, testing multiple values for the number of topics, ranging from 1 to 85 topics. We chose the

model with the lowest log-likelihood score (Griffiths and Steyvers 2004), which was, in our case, 58
 topics. To implement the LDA modelling, we used the "LatentDirichletAllocation" function from the

611 "scikit-learn" package.

- 612 We assigned each advertisement a topic determined by the LDA prediction with the highest
- 613 proportion (of a topic) for a given advertisement. To determine a label for a topic (e.g., prescription
- drugs or banks accounts), we first randomly sampled advertisements from each topic. We chose to
- restrict sampling to advertisements with over 0.5 proportion of a topic. We manually determined
- the topic by scanning through a sample of advertisements for a given topic. Examples of topics we
- 617 determined were: credit card numbers, computer software, e-books, cannabis/THC vapes, Viagra
- and other prescription drugs, and LSD. We removed from consideration topics that we suspected
- 619 could include wildlife or that included advertisements with wildlife in the sample. For example, one
- 620 topic included peyote, which is a small cactus. Other topics we did not consider contained a mixture
- of different drugs that we could not rule out if wildlife was traded or not. Overall, we did not
- 622 consider 11 topics, leaving 47 topics for further investigation for removal.
- 623 We performed sampling for each remaining topic, stratified by the predicted proportion an
- advertisement was (from LDA) from that topic (e.g., 10 samples from 0.5 to 0.6 predicted
- probability, 10 samples from 0.6 to 0.7, etc.). We then labelled each advertisement sampled as being
- relevant to the given topic. Next, for each topic, we identified the predicted probability that it
- 627 contained all relevant advertisements. For example, if advertisements from the topic "e-books" were
- only relevant if the predicted proportion of the topic was 0.7 or greater, we only selected
- advertisements with over 0.7. Overall, this topic modelling process resulted in excluding 134,596
- advertisements from further analysis for wildlife trade from 47 topics.
- 631
- 632 References
- Griffiths TL, Steyvers M. 2004. Finding scientific topics. PNAS. 101: 5228–5235.
- 634 doi:<u>10.1073/pnas.0307752101</u>

## 635 Appendix S3: Taxa found traded on the dark web but were excluded from analysis

- 636 Refer to csv file named "Appendix\_S03\_excluded\_taxa.csv" for the full list of taxa we found traded
- on the dark web but we excluded from our analyses because they are commercially produced for
- 638 either agricultural, forestry, aquaculture, or apiculture reasons. Refer to Table S3 for a description of
- 639 the columns. Note, we excluded all species of the genera *Cannabis*, who trade was widespread on
- 640 the dark web (>100k advertisement's) and is also produced commercially. Finally, we excluded two
- 641 advertisements trading human (Homo sapiens) skulls, because humans are not traditionally
- 642 considered being part of wildlife trade.

Column	Description
gbif_name	The name of the taxon according to GBIF
gbif_rank	The taxonomic rank of the taxon (i.e., species, genus) according to GBIF
gbif_id	GBIF's unique identifier for the taxon
reason_excluded	The reason why the taxon was excluded from our analysis.
kingdom	The taxonomic kingdom of the taxon according to GBIF
phylum	The taxonomic phylum of the taxon according to GBIF
class	The taxonomic class of the taxon according to GBIF
order	The taxonomic order of the taxon according to GBIF
family	The taxonomic family of the taxon according to GBIF
genus	The taxonomic genera of the taxon according to GBIF
species	The taxonomic species of the taxon according to GBIF

Table S3. Column descriptions for the data file "Appendix\_S03\_excluded\_taxa.csv"

# 645 Appendix S4: Wildlife advertisement category definitions

Table S4. Categories of traded wildlife. Each taxon-advertisement combination was assigned one of

647 four categories: raw/dead, processed/derived, by-product, or live.

Category	Definition	Example
raw/dead	Wildlife is in its natural physical form, representing either the whole organism or parts/section of the organism that has not been altered extensively.	Dried leaves, whole mushroom, feathers
processed/derived		Toad poisons, powdered substances
by-product	A product that wildlife externally produces, i.e. secondary product	Honey
live	Wildlife specimen is alive	Whole plants, plant cuttings, live animals (e.g., parrots)

648

## 650 Appendix S5: Wildlife advertisement end use definitions

Table S5. End use categories of traded wildlife. We assigned each taxon-advertisement an end use

- 652 depending on what was being advertised and how the seller specified the traded taxon. For some
- advertisements, we assumed the end use based on the context of the advertisement. For example,
- 654 we assumed live parrots were for the end use of being a household pet. Another common example
- 655 includes when a seller advertises a plant for its drug properties but doesn't explicitly mention it's for
- recreational drug use. In these cases, we assumed the advertisement's end use was 'drug'.

End use	Definition	Example
Drug	Chemical or natural substances taken for enjoyment or leisure purposes rather than medical reasons. We included drug precursors in this category.	Magic mushrooms, DMT from <i>Mimosa tenuiflora</i> rootbark
Medicine	A substance that is claimed/purported to be beneficial for the treatment of disease, illness or injury, including food supplements.	Natural Viagra, lung tonic
Food (raw)	Food product consisting of just the one wildlife specimen, unadulterated and in its natural form.	Honey, animal meat
Food (processed)	Food product containing of at least one wildlife specimen, altered so it is no longer in its natural form	Meat jerky
Cosmetic	Wildlife products and/or their derivatives being used with the intention of altering someone's appearance	Botox, breast growth 'supplements'
Accessory	Fashion accessories or any fashion apparel items that aren't clothing	Belt, handbag, shoes, briefcase
Clothing	Wildlife products that are used as an item of clothing	Snakeskin jacket, fur coat
Pet	A live animal is being sold for the purpose of pet trade	Macaw parrot
Decorative	Wildlife product advertised for decorative purposes	Elephant ivory, African dan masks, animal skins
Ritual	Wildlife that does not have any health benefit and is not taken for enjoyment or leisure. Has historical records of being used for ritual/religious practices.	Kambo (secretions of the Giant monkey frog)
Poison	Substance used with the intent to cause death, injury or harm. Includes incapacitating agents (i.e., date rape drugs: Devil's breath). Includes venom.	Ricin, Devil's breath
Weapon	A bioweapon, physical weapons used with the intention of causing physical harm	Diphtheriae, E. coli
Drug paraphernalia	Any equipment, product or accessory intended for making, using or concealing drugs.	Wooden marijuana grinder box

657

# 659 Appendix S6: Methods for drug verification and classification

660 We identified the drug classes (Table S6a) and active substances (Table S6b) of the taxa sold as drugs 661 on the dark web. We distinguished taxa with known pharmacological effects from those with 662 unsubstantiated effects. We classified the drug class (e.g., depressant, stimulant, psychedelic) and 663 identified the main active substance(s) of a taxon from the scientific peer-reviewed literature (See 664 Table S6c for full list of references). We found that some taxa did not have known pharmacological 665 effects or had different effects. For example, sellers advertising Tagetes lucida claimed it to be a hallucinogenic, however the literature did not support this and instead indicated sedative properties 666 667 (Pérez-Ortega, González-Trujano et al. 2016). Several plants did not have known active drug 668 chemicals but instead contained a chemical, considered to be a 'facilitator', meaning it causes 669 another chemical to become activated. For example, we classified the chemical harmine as a 670 facilitator due to its use in ayahuasca to enable the psychedelic compound DMT to be orally active 671 (Brito-da-Costa, Dias-da-Silva et al. 2020). We recorded the facilitated chemical as their own 672 separate drug class. Other taxa contained precursor chemicals used to manufacture a drug (e.g., 673 safrole harvested from Sassafras albidum to manufacture MDMA (Kemprai, Protim Mahanta et al.

674 2020)). For these taxa with precursors, we classified the drug class based on the what the precursor

becomes (i.e., MDMA for *Sassafras albidum*) and recorded the precursory chemical found in the taxa

- 676 separately.
- 677 References

678 Brito-da-Costa, AM, Dias-da-Silva, D, Gomes, NGM, Dinis-Oliveira, RJ, Madureira-Carvalho, Á (2020)

679 Toxicokinetics and Toxicodynamics of Ayahuasca Alkaloids N,N-Dimethyltryptamine (DMT), Harmine,

680 Harmaline and Tetrahydroharmine: Clinical and Forensic Impact. Pharmaceuticals 13, 334.

681 Kemprai, P, Protim Mahanta, B, Sut, D, Barman, R, Banik, D, Lal, M, Proteem Saikia, S, Haldar, S

(2020) Review on safrole: identity shift of the 'candy shop' aroma to a carcinogen and deforester.
Flavour and Fragrance Journal 35, 5-23.

Pérez-Ortega, G, González-Trujano, ME, Ángeles-López, GE, Brindis, F, Vibrans, H, Reyes-Chilpa, R
(2016) Tagetes lucida Cav.: Ethnobotany, phytochemistry and pharmacology of its tranquilizing

- 686 properties. Journal of Ethnopharmacology 181, 221-228.
- 687

Table S6a. The classes of drugs that were known to be in plants, fungi, and animals traded on thedark web.

Drug class	Definition	Example
Depressant	Slow down the functions of the central nervous system. Lower doses generally induce relaxation and sedation. High doses may cause unconsciousness. Depressants can also produce euphoria.	Alcohol, cannabis, valium, opiods
Stimulant	Speed up the message between the body and your brain.Cocaine, ecstastIncreases heart rate, blood pressure and body temperature.Cocaine, ecstastMakes you feel more alert and energetic.nicotine	
Psychedelic	A class of hallucinogenic drugs that can cause visual and auditory hallucinations, and often a substantially altered state of psilocybin, and consciousness.	

Deliriant	eliriant Causes delirium and hallucinations.	
Toxin	A harmful organic substance.	Grayanotoxin
	Distorts sensory perceptions and produces a feeling of detachment from the self and the environment.	Ketamine, Salvia divinorum
Facilitator	Facilitates the uptake of another chemical with desired effects.	Harmine allows DMT to be orally active.

Table S6b. The active substance/s, precursor chemical, or facilitating chemical found in taxa traded

692 on the dark web as drugs.

Chemical	Notes
Apigenin	Antianxiety effects.
Arecoline	Parasympathomimetic stimulant.
Atropine	An anticholinergic that can cause deliriant hallucinations.
Caffeine	A central nervous system stimulant.
Cathinone	Stimulant effects, found in Khat.
Cocaine	Natural alkaloid in Coca plants, extracted to make cocaine (crack)
Coumarins	Aromatic organic compounds found in many plants.
Cytisine	A toxic alkaliod found in certain plants of Fabaceae.
Ephedrine	A stimulant which occurs in the plant genus Ephedra.
Ergine	Ergoline alkaloid, psychedelic effects.
Grayanotoxin	A group of neurotoxins produced in some plant species of the Ericaceae fmaily.
Harmine	Hallucinogenic alkaloid found in Caapi & syrian rue (harmaline is its hydrogenated form)
Ibogaine	A psychedelic described as having oneirogenic and dissociative effects.
Kavalactones	A group of lactone compounds found in kava roots
Lactucin	Analgesic and sedative properties
Leonurine	A pseudoalkaloid that has been isolated from Leonotis leonurus.
MDMA	MDMA, found in some sassafrass plants
Mescaline	A psychedelic compound found in certain cacti species.
Methyltryptamines	Organic compounds that are serotonin analogues and produce psychedelic effects. Examples include NMT, DMT, 5-MeO-DMT, and Bufotenin.
Mitragynine	Induces mild stimulating effect at low doses and opioid-like effects at higher doses.
Multiple	Multiple chemicals present without clear indication of a sole active substance.
Muscimol	Found in Amanita muscaria.

Nicotine	An alkaloid found in the Solanaceae family that has stimulant and anxiolytic effects.
Nuciferine	A sedative found within Nymphaea and Nelumbo nucifera.
Opiates	Alkaloid compounds found in the opium poppy including morphine and codeine.
Psilocin	A serotonergic psychedelic substance similar to LSD and DMT found in certain mushroom species.
Psilocybin	A psychedelic prodrug compound of psilocin found in certain mushroom species.
Safrole	A precursor to MDMA.
Salvinorin A	A dissociative hallucinogen found in Salvia divinorum.

- 694 Table S6c. References used to verify and categorize drug classes and main active substance(s) of taxa
- advertised as drugs. The citation for each individual taxon can be found in Appendix S10, in the
- 696 'reference' column.

Citation	Full reference
(Alffonso, Votena et al. 2016)	Affonso, R. C. L., A. P. L. Voytena, S. Fanan, H. Pitz, D. S. Coelho, A. L. Horstmann, A. Pereira, V. G. Uarrota, M. C. Hillmann, L. A. C. Varela, R. M. Ribeiro-do-Valle and M. Maraschin (2016). "Phytochemical Composition, Antioxidant Activity, and the Effect of the Aqueous Extract of Coffee (Coffea arabica L.) Bean Residual Press Cake on the Skin Wound Healing." <u>Oxidative Medicine and Cellular Longevity</u> <b>2016</b> : 1923754.
(Agurell, Holmstedt et al. 1969)	Agurell, S., B. Holmstedt, JE. Lindgren and R. E. Schultes (1969). "Alkaloids in certain species of Virola and other South American plants of ethnopharmacologic interest." <u>Acta chemica scandinavica</u> <b>23</b> (3): 903-916.
(Al-Hebshi and Skaug 2005)	Al-Hebshi, N. and N. Skaug (2005). "Khat (Catha edulis)—an updated review." <u>Addiction biology</u> <b>10</b> (4): 299-307.
(Allen, Gartz et al. 2009)	Allen, J. W., J. Gartz and D. Molter (2009). "The Occurrence, Cultivation, and Chemistry of Psilocybe ovoideocystidiata, a new Bluing Species (Agaricales) from Ohio, Pennsylvania and West Virginia." <u>Ethnomycological Journals: Sacred Mushroom Studies</u> 8: 70-81.
(Amor-Prats and Harborne 1993)	Amor-Prats, D. and J. B. Harborne (1993). "New sources of ergoline alkaloids within the genus Ipomoea." <u>Biochemical Systematics and Ecology</u> <b>21</b> (4): 455-461.
(Anastos, Lewis et al. 2006)	Anastos, N., S. W. Lewis, N. W. Barnett and D. N. Sims (2006). "The Determination of Psilocin and Psilocybin in Hallucinogenic Mushrooms by HPLC Utilizing a Dual Reagent Acidic Potassium Permanganate and Tris (2, 2'-bipyridyl) ruthenium (II) Chemiluminescence Detection System." Journal of forensic sciences <b>51</b> (1): 45-51.
(Ansari, Mahmood et al. 2021)	Ansari, A., T. Mahmood, P. Bagga, F. Ahsan, A. Shamim, S. Ahmad, M. Shariq and S. Parveen (2021). "Areca catechu: A phytopharmacological legwork." <u>Food Frontiers</u> <b>2</b> (2): 163-183.
(Arthur, Loo et al. 1967)	Arthur, H., S. Loo and J. Lamberton (1967). "Nb-Methylated tryptamines and other constituents of Acacia confusa Merr. of Hong Kong." <u>Australian Journal of Chemistry</u> <b>20</b> (4): 811-813.
(Asgarpanah and Ramezanloo 2012)	Asgarpanah, J. and F. Ramezanloo (2012). "Chemistry, pharmacology and medicinal properties of Peganum harmala L." <u>African Journal of pharmacy and pharmacology</u> <b>6</b> (22): 1573-1580.
(Ballabeni, Tognolini et al. 2010)	Ballabeni, V., M. Tognolini, C. Giorgio, S. Bertoni, R. Bruni and E. Barocelli (2010). "Ocotea quixos Lam. essential oil: In vitro and in vivo investigation on its anti-inflammatory properties." <u>Fitoterapia</u> <b>81</b> (4): 289-295.
(Bennett 1992)	Bennett, B. C. (1992). "Hallucinogenic plants of the Shuar and related indigenous groups in Amazonian Ecuador and Peru." <u>Brittonia</u> <b>44</b> (4): 483-493.
(Bhattacharya, Bose et al. 1978)	Bhattacharya, S., R. Bose, P. Ghosh, V. Tripathi, A. Kay and B. Dasgupta (1978). "Psychopharmacological studies on (-)-nuciferine and its Hofmann degradation product atherosperminine." <u>Psychopharmacology</u> <b>59</b> (1): 29-33.
(Boriollo, Silva et al. 2017)	Boriollo, M., T. Silva, M. Rodrigues-Netto, J. Silva, M. Marques, C. Dias, J. Höfling, M. Resck and N. Oliveira (2017). "Reduction of doxorubicin-induced genotoxicity by Handroanthus impetiginosus in mouse bone marrow revealed by micronucleus assay." <u>Brazilian Journal of Biology</u> <b>78</b> : 1-12.

(Borovička,	
Rockefeller et al.	Borovička, J., A. Rockefeller and P. G. Werner (2012). "Psilocybe allenii–a new bluing species from the Pacific Coast, USA." Czech Mycology <b>64</b> (2): 181-195.
2012)	$\frac{1}{2} \frac{1}{2} \frac{1}$
(Brahmachari, Gorai et	Brahmachari, G., D. Gorai and R. Roy (2013). "Argemone mexicana: chemical and pharmacological
al. 2013)	aspects." <u>Revista Brasileira de Farmacognosia</u> <b>23</b> (3): 559-567.
(Chao and Der	Chao, JM. and A. H. Der Marderosian (1973). "Ergoline Alkaloidal Constituents of Hawaiian Baby
Marderosian 1973)	Wood Rose, Argyreia nervosa (Burm. f.) Bojer." <u>Journal of Pharmaceutical Sciences</u> <b>62</b> (4): 588-591.
(Dey, Mukherjee et al. 2017)	Dey, A., A. Mukherjee and M. Chaudhury (2017). Chapter 10 - Alkaloids From Apocynaceae: Origin, Pharmacotherapeutic Properties, and Structure-Activity Studies. <u>Studies in Natural Products</u> <u>Chemistry</u> . R. Atta ur, Elsevier. <b>52</b> : 373-488.
(Edwards, da Costa Rocha et al. 2015)	Edwards, S. E., I. da Costa Rocha, E. M. Williamson and M. Heinrich (2015). "Lapacho Handroanthus impetiginosus (Mart. ex DC.) Mattos." <u>Phytopharmacy: An Evidence-Based Guide to Herbal Medicinal</u> <u>Products</u> <b>234</b> .
(Freye and Levy 2010)	Freye, E. and J. V. Levy (2010). "Pharmacology and abuse of cocaine, amphetamines, ecstasy and related designer drugs." <u>Pharmacology of cocaine, Springer</u> : 49-60.
(Gartz 1992)	Gartz, J. (1992). "New aspects of the occurrence, chemistry and cultivation of European hallucinogenic mushrooms." <u>Supplemento agli Annali dei Musei Civici di Rovereto Sezione</u> <u>Archeologica, Storia e Scienze Naturali</u> <b>8</b> : 107-124.
(Gartz 1996)	Gartz, J. (1996). "Observations on the Psilocybe cyanescens complex of Europe and North America." Ann. Mus. Civ. Rovereto <b>12</b> : 209-218.
(Gartz, Allen et al. 1994)	Gartz, J., J. W. Allen and M. D. Merlin (1994). "Ethnomycology, biochemistry, and cultivation of Psilocybe samuiensis Guzmán, Bandala and Allen, a new psychoactive fungus from Koh Samui, Thailand." Journal of Ethnopharmacology <b>43</b> (2): 73-80.
(Gartz and Moller 1989)	Gartz, J. and G. Moller (1989). "Analysis and cultivation of fruit bodies and mycelia of Psilocybe bohemica." <u>Biochemie und Physiologie der Pflanzen</u> <b>184</b> (3-4): 337-341.
(Gaujac, Aquino et al. 2012)	Gaujac, A., A. Aquino, S. Navickiene and J. B. de Andrade (2012). "Determination of N,N- dimethyltryptamine in Mimosa tenuiflora inner barks by matrix solid-phase dispersion procedure and GC–MS." Journal of Chromatography B <b>881-882</b> : 107-110.
(Gibbons and Arunotayanun 2013)	Gibbons, S. and W. Arunotayanun (2013). Natural product (fungal and herbal) novel psychoactive substances. <u>Novel psychoactive substances</u> , Elsevier: 345-362.
(Gotti and Clementi 2021)	Gotti, C. and F. Clementi (2021). "Cytisine and cytisine derivatives. More than smoking cessation aids." <u>Pharmacological Research</u> <b>170</b> : 105700.
(Gromek, Kisiel et al. 1992)	Gromek, D., W. Kisiel, A. Klodzińska and E. Chojnacka-Wójcik (1992). "Biologically active preparations from Lactuca virosa L." <u>Phytotherapy Research</u> <b>6</b> (5): 285-287.
(Gümüşçü, Arslan et al. 2008)	Gümüşçü, A., N. Arslan and E. O. Sarıhan (2008). "Evaluation of selected poppy (Papaver somniferum L.) lines by their morphine and other alkaloids contents." <u>European Food Research and Technology</u> <b>226</b> (5): 1213-1220.
(Hattesohl, Feistel et al. 2008)	Hattesohl, M., B. Feistel, H. Sievers, R. Lehnfeld, M. Hegger and H. Winterhoff (2008). "Extracts of Valeriana officinalis L. s.l. show anxiolytic and antidepressant effects but neither sedative nor myorelaxant properties." <u>Phytomedicine</u> <b>15</b> (1): 2-15.
(Huhn, Pütz et al. 2005)	Huhn, C., M. Pütz, R. Dahlenburg and U. Pyell (2005). <u>Sassafras oils as precursors for the production</u> of synthetic drugs: Profiling via MEKC-UVD. Beiträge zum XIV, GTFCh-Symposium.
(Jansen, Kleerekooper et al. 2012)	Jansen, S. A., I. Kleerekooper, Z. L. M. Hofman, I. F. P. M. Kappen, A. Stary-Weinzinger and M. A. G. van der Heyden (2012). "Grayanotoxin poisoning: 'mad honey disease' and beyond." <u>Cardiovascular</u> toxicology <b>12</b> (3): 208-215.
(Keller, Schneider et al. 1999)	Keller, T., A. Schneider, P. Regenscheit, R. Dirnhofer, T. Rücker, J. Jaspers and W. Kisser (1999). "Analysis of psilocybin and psilocin in Psilocybe subcubensis GUZMAN by ion mobility spectrometry and gas chromatography–mass spectrometry." <u>Forensic science international</u> <b>99</b> (2): 93-105.
(Kemprai, Protim Mahanta et al. 2020)	Kemprai, P., B. Protim Mahanta, D. Sut, R. Barman, D. Banik, M. Lal, S. Proteem Saikia and S. Haldar (2020). "Review on safrole: identity shift of the 'candy shop' aroma to a carcinogen and deforester." <u>Flavour and Fragrance Journal</u> <b>35</b> (1): 5-23.
(Kerchner and Farkas 2020)	Kerchner, A. and Á. Farkas (2020). "Worldwide poisoning potential of Brugmansia and Datura." <u>Forensic Toxicology</u> <b>38</b> (1): 30-41.
(Klein, Kalam et al. 2015)	Klein, M. T., M. Kalam, K. Trout, N. Fowler and M. Terry (2015). "Mescaline concentrations in three principal tissues of Lophophora williamsii (Cactaceae): implications for sustainable harvesting practices." <u>Haseltonia</u> <b>2015</b> (20): 34-42.
(Koenig and Hilber 2015)	Koenig, X. and K. Hilber (2015). "The Anti-Addiction Drug Ibogaine and the Heart: A Delicate Relation." <u>Molecules</u> <b>20</b> (2): 2208-2228.
(Koroch, Juliani et al. 2009)	Koroch, A. R., H. R. Juliani, D. Kulakowski, H. Arthur, J. Asante-Dartey and J. E. Simon (2009). Voacanga africana: chemistry, quality and pharmacological activity. <u>African Natural Plant Products:</u> <u>New Discoveries and Challenges in Chemistry and Quality</u> , Citeseer. <b>1021:</b> 363-380.

(Koturevic 2020)	Koturevic, B. M. (2020). "Extraction and Identification of Atropine from "Legal High" Plant Species."
(Krizevski, Bar et al. 2010)	Archibald Reiss Days 10. Krizevski, R., E. Bar, O. Shalit, Y. Sitrit, S. Ben-Shabat and E. Lewinsohn (2010). "Composition and stereochemistry of ephedrine alkaloids accumulation in Ephedra sinica Stapf." <u>Phytochemistry</u> 71(8): 895-903.
(Kumar, Madaan et al. 2008)	Kumar, S., R. Madaan and A. Sharma (2008). "Pharmacological evaluation of Bioactive Principle of Turnera aphrodisiaca." Indian journal of pharmaceutical sciences <b>70</b> (6): 740-744.
(Lai, Tin-Wa et al. 1973)	Lai, A., M. Tin-Wa, E. Mika, G. Persinos and N. Farnsworth (1973). "Phytochemical investigation of Virola peruviana, a new hallucinogenic plant." <u>Journal of Pharmaceutical Sciences</u> <b>62</b> (9): 1561-1563.
(Laussmann and Meier-Giebing 2010)	Laussmann, T. and S. Meier-Giebing (2010). "Forensic analysis of hallucinogenic mushrooms and khat (Catha edulisForsk) using cation-exchange liquid chromatography." <u>Forensic science international</u> <b>195</b> (1-3): 160-164.
(Leung, Smith et al. 1965)	Leung, A. Y., A. H. Smith and A. G. Paul (1965). "Production of psilocybin in Psilocybe baeocystis saprophytic culture." Journal of Pharmaceutical Sciences <b>54</b> (11): 1576-1579.
(Lim 2014)	Lim, T. K. (2014). Eschscholzia californica. <u>Edible Medicinal and Non Medicinal Plants: Volume 8,</u> <u>Flowers</u> . T. K. Lim. Dordrecht, Springer Netherlands: 622-632.
(MacLean, Johnson et al. 2013)	MacLean, K. A., M. W. Johnson, C. J. Reissig, T. E. Prisinzano and R. R. Griffiths (2013). "Dose-related effects of salvinorin A in humans: dissociative, hallucinogenic, and memory effects." <u>Psychopharmacology</u> <b>226</b> (2): 381-392.
(Maphanga, Skalicka- Wozniak et al. 2022)	Maphanga, V. B., K. Skalicka-Wozniak, B. Budzynska, A. Skiba, W. Chen, C. Agoni, G. M. Enslin and A. M. Viljoen (2022). "Mesembryanthemum tortuosum L. alkaloids modify anxiety-like behaviour in a zebrafish model." Journal of Ethnopharmacology <b>290</b> : 115068.
(Maroyi 2022)	Maroyi, A (2022) "Medicinal uses, phytochemistry and pharmacological properties of Dioscorea dregeana (Kunth) T. Durand & Schinz". <u>Medicinal Plants</u> v. 14, pp. 57-63-2022 v.14 no.1.
(Mata, Contreras- Rosales et al. 2021)	Mata, R., A. J. Contreras-Rosales, J. A. Gutiérrez-González, J. L. Villaseñor and A. Pérez-Vásquez (2021). "Calea ternifolia Kunth, the Mexican "dream herb", a concise review." <u>Botany</u> <b>100</b> (2): 261-274.
(Miroddi, Calapai et al. 2013)	Miroddi, M., G. Calapai, M. Navarra, P. L. Minciullo and S. Gangemi (2013). "Passiflora incarnata L.: Ethnopharmacology, clinical application, safety and evaluation of clinical trials." <u>Journal of</u> <u>Ethnopharmacology</u> <b>150</b> (3): 791-804.
(Musshoff, Madea et al. 2000)	Musshoff, F., B. Madea and J. Beike (2000). "Hallucinogenic mushrooms on the German market — simple instructions for examination and identification." <u>Forensic Science International</u> <b>113</b> (1): 389-395.
(Nagamine-Pinheiro, Fagg et al. 2021)	Nagamine-Pinheiro, N., C. W. Fagg, S. M. Gomes, R. C. Oliveira and J. Sonsin-Oliveira (2021). "Vegetative anatomy, morphology and histochemistry of three species of Malpighiaceae used in analogues of the Amazonian psychoactive beverage Ayahuasca." <u>Flora</u> <b>275</b> : 151760.
(Novak, Salemink et al. 1984)	Novak, M., C. Salemink and I. Khan (1984). "Biological activity of the alkaloids of Erythroxylum coca and Erythroxylum novogranatense." <u>Journal of ethnopharmacology</u> <b>10</b> (3): 261-274.
(Nsuala, Enslin et al. 2015)	Nsuala, B. N., G. Enslin and A. Viljoen (2015). ""Wild cannabis": a review of the traditional use and phytochemistry of Leonotis leonurus." <u>Journal of ethnopharmacology</u> <b>174</b> : 520-539.
(Ogunbodede, McCombs et al. 2010)	Ogunbodede, O., D. McCombs, K. Trout, P. Daley and M. Terry (2010). "New mescaline concentrations from 14 taxa/cultivars of Echinopsis spp. (Cactaceae) ("San Pedro") and their relevance to shamanic practice." <u>J Ethnopharmacol</u> <b>131</b> (2): 356-362.
(Patel, Soni et al. 2011)	Patel, S. S., H. Soni, K. Mishra and A. K. Singhai (2011). "Recent updates on the genus Passiflora: a review." <u>International Journal of Research in Phytochemistry and Pharmacology</u> <b>1</b> (1): 1-16.
(Pellegrini, Rotolo et al. 2013)	Pellegrini, M., M. C. Rotolo, E. Marchei, R. Pacifici, F. Saggio and S. Pichini (2013). "Magic truffles or Philosopher's stones: a legal way to sell psilocybin?" <u>Drug testing and analysis</u> <b>5</b> (3): 182-185.
(Pérez-Ortega, González-Trujano et al. 2016)	Pérez-Ortega, G., M. E. González-Trujano, G. E. Ángeles-López, F. Brindis, H. Vibrans and R. Reyes- Chilpa (2016). "Tagetes lucida Cav.: Ethnobotany, phytochemistry and pharmacology of its tranquilizing properties." <u>Journal of Ethnopharmacology</u> <b>181</b> : 221-228.
(Petricevich, Salinas- Sánchez et al. 2020)	Petricevich, V. L., D. O. Salinas-Sánchez, D. Avilés-Montes, C. Sotelo-Leyva and R. Abarca-Vargas (2020). "Chemical Compounds, Pharmacological and Toxicological Activity of Brugmansia suaveolens: A Review." <u>Plants</u> <b>9</b> (9): 1161.
(Petruczynik, Wróblewski et al. 2020)	Petruczynik, A., K. Wróblewski, J. Misiurek, T. Plech, K. Szalast, K. Wojtanowski, T. Mroczek, G. Szymczak, M. Waksmundzka-Hajnos and P. Tutka (2020). "Determination of Cytisine and N-Methylcytisine from Selected Plant Extracts by High-Performance Liquid Chromatography and Comparison of Their Cytotoxic Activity." <u>Toxins</u> <b>12</b> (9): 557.
(Pinheiro, Alcântara et al. 2014)	Pinheiro, M. L. P., C. E. P. Alcântara, M. de Moraes and E. D. de Andrade (2014). "Valeriana officinalis L. for conscious sedation of patients submitted to impacted lower third molar surgery: A randomized, double-blind, placebo-controlled split-mouth study." <u>Journal of pharmacy &amp; bioallied sciences</u> <b>6</b> (2): 109-114.

(Rumalla, Jadhav et al. 2008)	Rumalla, C. S., A. N. Jadhav, T. Smillie, F. R. Fronczek and I. A. Khan (2008). "Alkaloids from Heimia salicifolia." <u>Phytochemistry</u> <b>69</b> (8): 1756-1762.
(Saitoh, Noma et al. 1985)	Saitoh, F., M. Noma and N. Kawashima (1985). "The alkaloid contents of sixty Nicotiana species." <u>Phytochemistry</u> <b>24</b> (3): 477-480.
(Satora, Pach et al. 2005)	Satora, L., D. Pach, B. Butryn, P. Hydzik and B. Balicka-Ślusarczyk (2005). "Fly agaric (Amanita muscaria) poisoning, case report and review." <u>Toxicon</u> <b>45</b> (7): 941-943.
(Sauvain, Rerat et al. 1997)	Sauvain, M., C. Rerat, C. Moretti, E. Saravia, S. Arrazola, E. Gutierrez, AM. Lema and V. Muñoz (1997). "A study of the chemical composition of Erythroxylum coca var. coca leaves collected in two ecological regions of Bolivia." Journal of ethnopharmacology <b>56</b> (3): 179-191.
(Schimpl, da Silva et al. 2013)	Schimpl, F. C., J. F. da Silva, J. F. d. C. Gonçalves and P. Mazzafera (2013). "Guarana: Revisiting a highly caffeinated plant from the Amazon." <u>Journal of Ethnopharmacology</u> <b>150</b> (1): 14-31.
(Schwelm, Zimmermann et al. 2021)	Schwelm, H. M., N. Zimmermann, T. Scholl, J. Penner, A. Autret, V. Auwärter and M. A. Neukamm (2021). "Qualitative and Quantitative Analysis of Tryptamines in the Poison of Incilius alvarius (Amphibia: Bufonidae)." Journal of Analytical Toxicology. <b>46</b> (5): 540–548.
(Senn-Irlet, Nyffenegger et al. 1999)	Senn-Irlet, B., A. Nyffenegger and R. Brenneisen (1999). "Panaeolus bisporus — an adventitious fungus in central Europe, rich in psilocin." <u>Mycologist</u> 13(4): 176-179.
(Simons and Marten 1971)	Simons, A. and G. Marten (1971). "Relationship of Indole Alkaloids to Palatability of Phalaris arundinacea L. 1." <u>Agronomy Journal</u> <b>63</b> (6): 915-919.
(Singh, Narayanan et al. 2017)	Singh, D., S. Narayanan, B. Vicknasingam, O. Corazza, R. Santacroce and A. Roman-Urrestarazu (2017). "Changing trends in the use of kratom (Mitragyna speciosa) in Southeast Asia." <u>Human</u> <u>Psychopharmacology: Clinical and Experimental</u> <b>32</b> (3): e2582.
(Smith, Dharmaratne et al. 2001)	Smith, K. K., H. R. W. Dharmaratne, M. W. Feltenstein, S. L. Broom, J. T. Roach, N. P. D. Nanayakkara, I. A. Khan and K. J. Sufka (2001). "Anxiolytic effects of kava extract and kavalactones in the chick social separation-stress paradigm." <u>Psychopharmacology</u> <b>155</b> (1): 86-90.
(Soares, Duarte et al. 2017)	Soares, D., L. P. Duarte, A. D. Cavalcanti, F. C. Silva, A. D. Braga, M. T. Lopes, J. A. Takahashi and S. A. Vieira-Filho (2017). "Psychotria viridis: Chemical constituents from leaves and biological properties." <u>Anais da Academia Brasileira de Ciências</u> <b>89</b> : 927-938.
(Sobiecki 2002)	Sobiecki, J. F. (2002). "A preliminary inventory of plants used for psychoactive purposes in southern African healing traditions." <u>Transactions of the Royal Society of South Africa</u> <b>57</b> (1-2): 1-24.
(Sobiecki 2008)	Sobiecki, J. (2008). "A review of plants used in divination in southern Africa and their psychoactive effects." <u>Southern African Humanities</u> <b>20</b> (2): 333-351.
(Stríbrný, Borovicka et al. 2003)	Stríbrný, J., J. Borovicka and M. Sokol (2003). "Levels of psilocybin and psilocin in various types of mushrooms." <u>Soudni Lekarstvi</u> <b>48</b> (3): 45-49.
(Sukrong, Zhu et al. 2007)	Sukrong, S., S. Zhu, N. Ruangrungsi, T. Phadungcharoen, C. Palanuvej and K. Komatsu (2007). "Molecular analysis of the genus Mitragyna existing in Thailand based on rDNA ITS sequences and its application to identify a narcotic species: Mitragyna speciosa." <u>Biological and Pharmaceutical Bulletin</u> <b>30</b> (7): 1284-1288.
(Szopa, Pajor et al. 2020)	Szopa, A., J. Pajor, P. Klin, A. Rzepiela, H. O. Elansary, F. A. Al-Mana, M. A. Mattar and H. Ekiert (2020). "Artemisia absinthium L.—Importance in the History of Medicine, the Latest Advances in Phytochemistry and Therapeutical, Cosmetological and Culinary Uses." <u>Plants</u> <b>9</b> (9): 1063.
(Tsujikawa, Kanamori et al. 2003)	Tsujikawa, K., T. Kanamori, Y. Iwata, Y. Ohmae, R. Sugita, H. Inoue and T. Kishi (2003). "Morphological and chemical analysis of magic mushrooms in Japan." <u>Forensic Science International</u> <b>138</b> (1): 85-90.
(Van Court, Wiseman et al. 2022)	Van Court, R. C., M. S. Wiseman, K. W. Meyer, D. J. Ballhorn, K. R. Amses, J. C. Slot, B. T. M. Dentinger, R. Garibay-Orijel and J. K. Uehling (2022). "Diversity, biology, and history of psilocybin- containing fungi: Suggestions for research and technological development." <u>Fungal Biology</u> <b>126</b> (4): 308-319.
(Warren, Dham- Nayyar et al. 2013)	Warren, JM, Dham-Nayyar, P, Alexander, J (2013). "Recreational use of naturally occurring dimethyltryptaminecontributing to psychosis?" <u>Aust N Z J Psychiatry</u> <b>47</b> , 398-9.
(White 1957)	White, E. (1957). "Evaluation of further legumes, mainly Lupinus and Acacia species for alkaloids." <u>New Zealand Journal of Science and Technology</u> <b>38</b> .

## 698 Appendix S7: Methods to obtain native plant distributions

- To obtain the native distributions of traded plants, we used the Kew Plants of the World Online
- database (POWO 2022). POWO, utilises the World Geographical Scheme for Recording Plant
- 701 Distributions (WGSRPD) (Brummitt 2001). The WGSRPD, has four geographic units for recording
- plant distributions. POWO, uses the 'level 3' geographic unit which records distribution at the
- country scale or by political subdivisions for large countries. Large countries that are subdivided are:
- Argentina, Australia, Brazil, Canada, Chile, China, India, Mexico, South Africa, USA, and Russia. The
- shapefiles and geographic unit codes were obtained from the WGSRPD Github repository (Desmet
- 706 and Page 2007).
- 707 For each traded plant species we used scientific names to retrieve Life Sciences Identifiers (LSID)
- from POWO. This was done by using the 'get\_pow' function from the 'taxize' package (Chamberlain
- 8 Szöcs 2013). We manually verified species with more than one result, by using the POWO
- 710 database to determine the accepted species name. We then retrieved native distributions from
- 711 POWO with the 'pow\_lookup' function from 'taxize' (Chamberlain & Szöcs 2013). We cross
- referenced this data with the 'level 3' shapefile data from the WGSRPD Github repository (Desmet
- 713 and Page 2007).
- 714
- 715 References
- 716 Brummit RK. 2001. World Geographical Scheme for Recording Plant Distributions., 2nd edition. Hunt
- 717 Institute for Botanical Documentation, Carnegie Mellon University, Pittsburgh. Available from
   718 <a href="https://github.com/tdwg/wgsrpd">https://github.com/tdwg/wgsrpd</a>.
- 719 Chamberlain SA, Szöcs E. 2013. taxize: taxonomic search and retrieval in R. F1000Research **2**:191.
- 720 Desmet, P, Page, R (2007) 'World Geographical Scheme for Recording Plant Distributions (WGSRPD).'
- 721 Available at https://github.com/tdwg/wgsrpd [Accessed 1/4/2022].
- POWO (2022). Plants of the World Online. Facilitated by the Royal Botanic Gardens, Kew. Published
- on the Internet; <u>http://www.plantsoftheworldonline.org/</u> [Accessed 1/4/2022].

# 724 Appendix S8: Dataset of taxon-advertisement combinations

- 725 Refer to csv file named "Appendix\_S08\_taxon\_advertisement\_dataset.csv" for the full dataset of
- each taxon-advertisement combination. Refer to Table S8 for a description of the columns.
- 727
- 728 Table S8. Column descriptions for the data file "Appendix\_S08\_taxon\_advertisement\_dataset.csv"

Column	Description
gbif_name	The name of the taxon according to GBIF
ad_id	A unique identifier for the advertisements. Taxon-advertisements from the
	same advertisements with have the same 'ad_id'.
market_id	A unique identifier for the marketplace the advertisement was advertised in
seller_id	A unique identifier for the seller who listed the advertisement
date	The date the advertisement was recorded by DATACRYPTO
category	The category of the taxon-advertisement. See Appendix S4 for category
	definitions.
end_use	The end use of the taxon-advertisement. See Appendix S5 for end use
	definitions.
how_processed	How the wildlife was processed.
what/physical	What physical component of the wildlife was being advertised.
wild_harvested	If the wildlife was being advertised as wild harvested.

# 730 Appendix S9: Detailed results of number of taxa and advertisements by taxonomic rank

731 Table S9. The number of taxa and advertisements for each taxonomic rank. There were occasionally

multiple taxa per advertisement, thus, what is displayed is the number of taxon-advertisementcombinations, which is greater than the total number of advertisements.

Taxonomic rank	Number of taxa	Cumulative proportion of all taxa	Number of taxon-ad combos	Cumulative proportion of all taxon-ad combos
subspecies	2	0.011	14	0.003
species	152	0.819	3,902	0.897
genus	17	0.910	102	0.920
family	10	0.963	58	0.933
order	4	0.984	236	0.987
class	1	0.989	4	0.988
kingdom	2	1.000	52	1.000

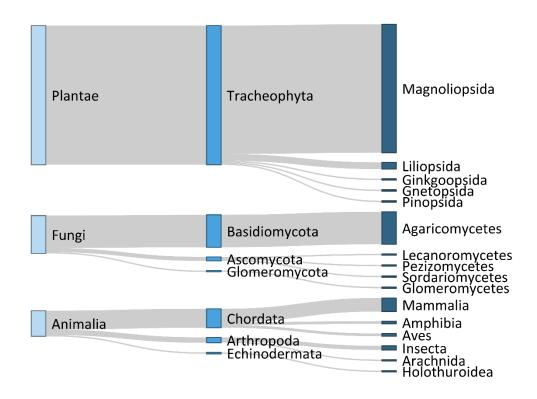
# 735 Appendix S10: Dataset of taxa traded on the dark web and their characteristics

- 736 Refer to csv file named "Appendix\_S10\_taxa\_key.csv" for the traded taxa and their characteristics,
- 737 including: taxonomy, drug information, IUCN status, and GISD status. Refer to Table S10 for a
- 738 description of the columns.
- 739
- 740 Table S10. Column descriptions for the data file "Appendix\_S10\_taxa\_key.csv"

Column	Description	
gbif_id	GBIF's unique identifier for the taxon	
gbif_name	The name of the taxon according to GBIF	
gbif_rank	The taxonomic rank of the taxon (i.e., species, genus) according to GBIF	
kingdom	The taxonomic kingdom of the taxon according to GBIF	
phylum	The taxonomic phylum of the taxon according to GBIF	
class	The taxonomic class of the taxon according to GBIF	
order	The taxonomic order of the taxon according to GBIF	
family	The taxonomic family of the taxon according to GBIF	
genus	The taxonomic genera of the taxon according to GBIF	
species	The taxonomic species of the taxon according to GBIF	
subspecies	The taxonomic subspecies of the taxon according to GBIF	
iucn	The IUCN Red List status for each species. NA indicates the taxon is	
	not a species while NE indicates the species has not been evaluated	
	by the IUCN to date.	
iucn_threat	The level 5 (Biological resource use) IUCN threat code for a species.	
	For more information, see	
	https://www.iucnredlist.org/resources/threat-classification-scheme	
gisd_listed	If the species is listed as invasive in the GISD.	
drug_class	The drug class of the species, if it is a verified drug. See Appendix S6	
	for methods.	
drug_chemical	The active chemical of species, if it is a verified drug. See Appendix S6	
	for methods.	
drug_precursor	If the species contains a precursor, the precursor chemical is listed in	
	this column. See Appendix S6 for methods.	
drug_chemical_facilitated	If the species contains a chemical that is a facilitator, the facilitator	
	chemical is listed in this column. See Appendix S6 for methods.	
drug_reference	The citation to a peer-reviewed research article verifying the species	
	contains a chemical that is a drug. See Table S6c for the full reference.	

741

## 743 Appendix S11: Detailed results of taxonomic diversity



- 745 Figure S11.
- 746 Taxonomic diversity of species traded on the dark web. Bar widths correspond to the number of
- species found traded (n = 154). The first column represents taxonomic kingdom, middle column
- represents the phylum, and rightmost column represents the order. Taxa identified to a rank above
- species are not displayed. The six species of bacteria traded are not displayed.

#### 750 Appendix S12 Detailed results of species with known drug properties

Table S12a. The number of advertisements and species with verified drug properties by drug class,

stratified by taxonomic kingdom. See Appendix S6 for methods to derive drug classes and Table S6afor definitions of drug classes.

Kingdom	Drug Class	Number of ads	Number of species
Fungi	psychedelic	1,440	19
Plantae	psychedelic*	963	22
Plantae	facilitator	393	3
Plantae	depressant	378	9
Plantae	stimulant	321	11
Plantae	dissociative	100	1
Plantae	anxiolytic	77	6
Fungi	deliriant	25	1
Fungi	depressant	25	1
Animalia	psychedelic	15	1
Plantae	deliriant	9	2
Animalia	toxin	2	2

\* Three species of plants contained a precursor (i.e., safrole) to a psychedelic (MDMA): *Cinnamomum camphora* (3 ads), *Cinnamomum parthenoxylon* (14 ads), and *Sassafras albidum* (16 ads). See Appendix S6 for more information on drug classification.

759

754

755

756

757

760 Table S12b. The number of advertisements and species with verified drug properties by active

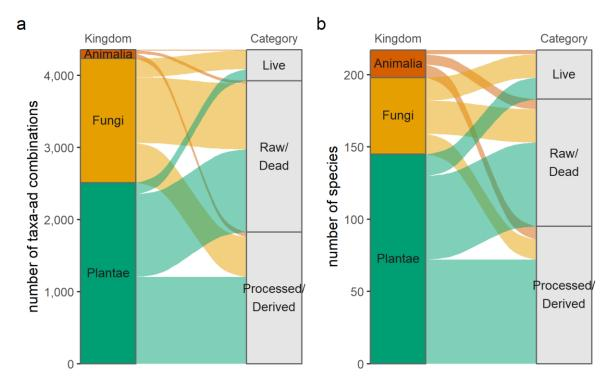
chemical, stratified by taxonomic kingdom. See Appendix S6 for methods to derive drug classes and

Table S6a for definitions of drug classes. Note, harmine is the only chemical on this list that is a

763 facilitator.

Kingdom	Active chemical	Number of ads	Number of species
Fungi	Psilocybin	1,440	19
Plantae	Methyltryptamines	752	10
Plantae	Harmine	393	3
Plantae	Mitragynine	238	2
Plantae	Mescaline	141	4
Plantae	Nuciferine	121	2
Plantae	Salvinorin A	100	1
Plantae	Apigenin	54	1
Plantae	Cocaine	38	2
Plantae	MDMA	33	3
Fungi	Psilocin	30	5
Plantae	Ibogaine	26	2
Fungi	Muscimol	25	1
Animalia	Methyltryptamines	15	1
Plantae	Ergine	11	3
Plantae	Atropine	9	2
Plantae	Several candidates	9	3
Plantae	Coumarins	7	1
Plantae	Lactucin	6	1
Plantae	Leonurine	6	1
Plantae	Kavalactones	4	1
Plantae	Nicotine	4	1
Animalia	Grayanotoxin	2	2
Plantae	Cathinone	1	1
Plantae	Ephedrine	1	1

## 765 Appendix S13: Detailed results of advertisement category by taxonomic kingdom



766

Figure S13. Characteristics of the 'category' of wildlife traded on the dark web. (a) The number of

taxon-advertisement combinations stratified by category and (b) number of species stratified by end

category. Note that some taxon-advertisement and species had more than one category. Category

definitions can be found in Appendix S4. Advertisements and species of Bacteria are not shown (4
 advertisements; 6 species). Also, advertisements with the category of by-product are not shown,

which consisted of 4 advertisments, 2 species (*Apis laboriosa* and *Apis dorsata*), one Family

773 (Bufonidae), and one Order (Scorpiones).

# 774 Appendix S14: Dataset of plant species richness by geographic areas

775 Refer to csv file named "Appendix\_S14\_plant\_spp\_richness" for the data file containing the plant

- species native richness by geographic area. See Appendix S7 for methods. Refer to Table S14 for adescription of the columns.
- 778
- Table S14. Column descriptions for the data file "Appendix\_S14\_plant\_spp\_richness"

Column	Description	
LEVEL3_COD	The code of the country/subdivision according to WGSRPD. See Appendix S7 for details.	
LEVEL3_NAM	The name of the country/subdivision according to WGSRPD. See Appendix S7 for details.	
n_spp	The number of plant species native to the given location. See Appendix S7 for details.	
category	<ul> <li>The category of what the 'n_spp' value refers to:</li> <li>"All species" indicates this row represents the species richness of all plant species in the given location.</li> <li>"Drug species" indicates this row represents the species richness of all species with verified drug properties in the given location.</li> <li>"Non-drug species" indicates this row represents the species richness of all species without verified drug properties in the given location.</li> </ul>	

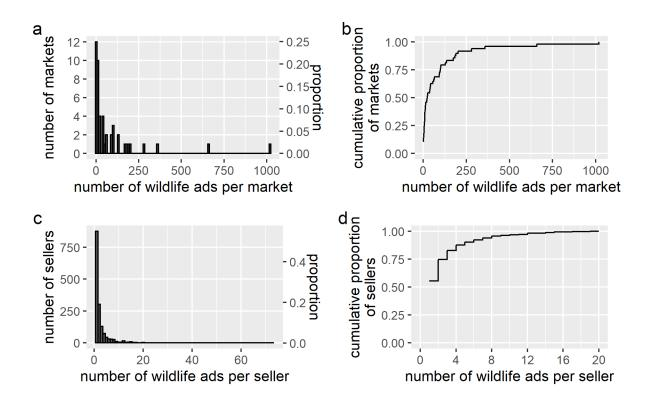
## 781 Appendix S15: Detailed results on species advertised as wild harvested

Table S15. Species traded on the dark web that are described by sellers as wild harvested along withtheir IUCN red list status. The number of advertisements in this table indicates the number of

advertisements that a seller describes this species as wild harvested.

Species	Kingdom	Number of ads	IUCN
Psilocybe cubensis	Fungi	8	NE
Psilocybe subaeruginosa	Fungi	8	NE
Amanita muscaria	Fungi	6	NE
Psilocybe semilanceata	Fungi	6	NE
Mitragyna speciosa	Plantae	5	LC
ophophora williamsii.	Plantae	3	VU
Tabernanthe iboga	Plantae	3	LC
Mimosa tenuiflora	Plantae	2	LC
Panaeolus cyanescens	Fungi	2	NE
Psilocybe cyanescens	Fungi	2	NE
Apis dorsata	Animalia	1	NE
Apis laboriosa	Animalia	1	NE
Apostichopus japonicus	Animalia	1	EN
Craterellus cornucopioides	Fungi	1	NE
Ophiocordyceps sinensis	Fungi	1	VU
Psilocybe mexicana	Fungi	1	NE
Psilocybe subcubensis	Fungi	1	NE

# 787 Appendix S16: Detailed results on market and seller characteristics



788

786

Figure S16. (a) Distribution of the number of wildlife advertisements per marketplace, where the bin width is 10 advertisements. (b) The cumulative distribution of the proportion of marketplaces by the number of wildlife advertisements in each marketplace. (c) Distribution of the number of wildlife advertisements per seller, where the bin width is 1 species. (d) The cumulative distribution of the proportion of sellers by the number of wildlife advertisements per seller.

795 Appendix S17: Detailed results on marketplace and species relationships

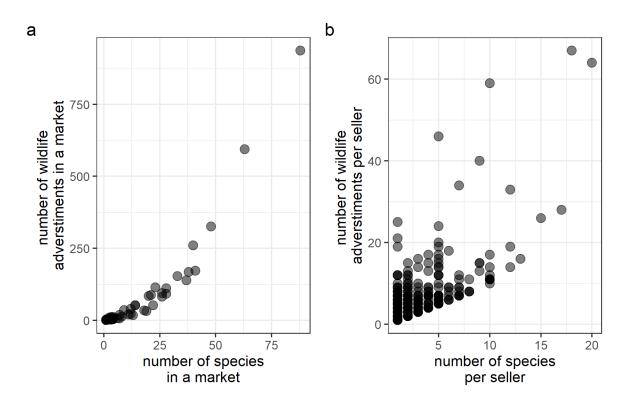


Figure S17. The relationship between (a) the number of species in a marketplace compared to the
number of wildlife advertisements in a marketplace, and (b) the number of species per seller
compared to the number of wildlife advertisements per seller. In general, the number of species
found in a given marketplace was positively correlated with the number of wildlife advertisements
found in a marketplace. Also, the number of species traded by a given seller was positively
correlated with the number of wildlife advertisements for a seller. Yet, most sellers only had 1
advertisement, and thus one species (Appendix S16).

805 Appendix S18: Detailed results of taxonomic trends over time

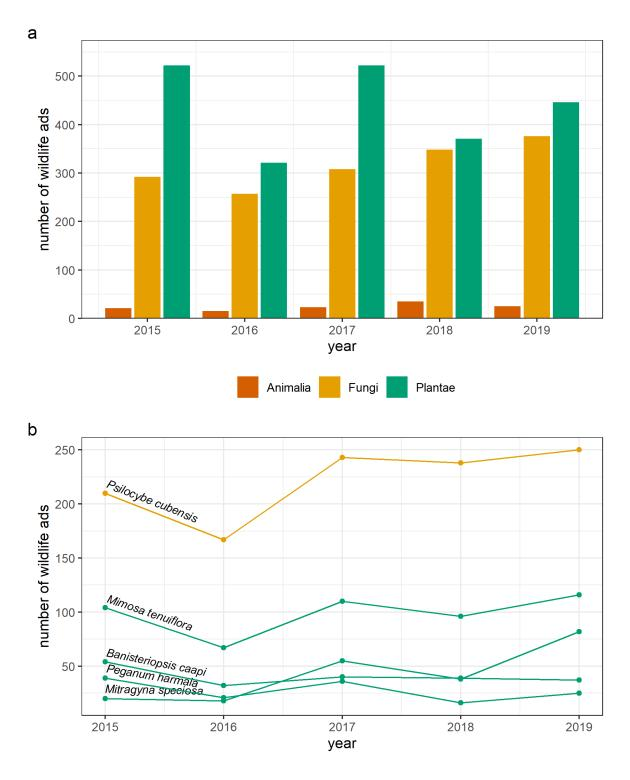


Figure S18. Time series aggregated by number of advertisements per year, (a) by kingdom and (b) for the top 5 traded species. Years 2014 and 2020 were excluded due to incomplete data for the years. Bacteria were not visualized here because they were advertised in 4 advertisements.

810